


Interconnected Chemistry

Blasting towards Infinite Possibilities ANNUAL REPORT 2017-18

TINTT



Shri Pravinchandra B. Shah Founder & Chairman – Vipul Organics Limited 24.03.1940 – 13.02.2018

Vipul Organics Limited lost their Patriarch and Chairman on 13th February, 2018. A man of vision, execution and perfection all through his life, has left the VOL family with astute values, an iron clenched fist and a burning desire to surge further ahead keeping in mind the staunch principles and code of ethics he has imbibed in us. Shri. Pravinchandra B. Shah is a legacy etched into the minds and hearts of many. We are sure that he has embarked on another exciting journey, leaving us behind with memories to cherish, principles to live by and a family bound together by strong roots that go very deep! On behalf of all VOL, Management, Board Members and Shareholders, we are sure his soul is resting in peace.



BOARD OF DIRECTORS

Late Mr. Pravinchandra B. Shah

Mr. Vipul P. Shah Dr. Shiv Nath Sahai Mr. Jagdeep Y. Mehta Mr. Prasannakumar B. Gawde Mrs. Trupti H. Shah

(Chairman & Non-Executive Director till 13th February, 2018) (Managing Director) (Whole-Time Director & CFO) (Independent Director) (Independent Director) (Independent Director)

SECRETARIAL AUDITORS

M/s. M Baldeva Associates Company Secretaries, Thane

REGISTERED OFFICE

102, Andheri Industrial Estate, Off Veera Desai Road, Andheri (West), Mumbai – 400053 Tel. No.: 022 - 66139999 Fax No.: 022 - 66139977/75 Email ID: info@vipulorganics.com Website: www.vipulorganics.com CIN: L24110MH1972PLC015857

PLANT LOCATION

Plot No. 11, Survey No. 35 Diwan & Sons Industrial Estate, Village – Aliyali, Palghar (West) Dist. Thane - 401404

Plot No. A/14, MIDC, A.M.P. Road, Ambernath (West), Dist. Thane - 421501

COMPANY SECRETARY AND COMPLIANCE OFFICER

Ms. Mitali K. Shah (upto 22nd May, 2017) Ms. Rishika Puri (w.e.f. 22nd May, 2017)

AUDITORS

M/s. R. A. Kuvadia & Co. **Chartered Accountants** Mumbai

BANKERS

Vijaya Bank Mandvi Branch, Mumbai

ADMINISTRATIVE OFFICE

339/341, Rawal Chambers, Samuel Street, Masjid Bunder, Mumbai 400003

REGISTRAR AND SHARE TRANSFER AGENTS

Bigshare Services Pvt. Ltd. 1st Floor, Bharat Tin Works Building, **Opp. Vasant Oasis Apartments** (Next To Keys Hotel), Marol Maroshi Road, Andheri (East), Mumbai 400059 Tel. No.: 022-62638200 Fax No.: 022-62638299 Email ID: investor@bigshareonline.com Website: www.bigshareonline.com

CONTENTS

Notice	1-13
Directors' Report	
Management Discussion and Analysis Report	
Report on Corporate Governance	
Auditors' Certificate on Corporate Governance	
Independent Auditors' Report on Standalone Financial Statements	
Standalone Balance Sheet	
Standalone Statement of Profit & Loss	
Standalone Cash Flow Statement	
Notes to Standalone Financial Statements	
Independent Auditors' Report on Consolidated Financial Statements	
Consolidated Balance Sheet	
Consolidated Statement of Profit and Loss	
Consolidated Cash Flow Statement	
Notes to Consolidated Financial Statements	
Attendance Slip/Proxy Form	



NOTICE

Notice is hereby given that the 46th Annual General Meeting of the members of **VIPUL ORGANICS LIMITED** will be held on Thursday, 27th September, 2018 at 4.00 p.m. at Svenska Design Hotel, Off Link Road, Next to Laxmi Industrial Estate, Sab TV Road, Andheri (West), Mumbai - 400053 to transact the following business:

ORDINARY BUSINESS:

- 1. To receive, consider and adopt (a) the Standalone Audited Financial Statements of the Company for the financial year ended 31st March, 2018 together with the reports of the Directors and Auditors thereon; and (b) the Consolidated Audited Financial Statements of the Company for the financial year ended 31st March, 2018 together with the report of Auditors thereon and in this regard, if thought fit, pass the following resolutions as **ORDINARY RESOLUTIONS**:
 - (a) "RESOLVED THAT the Standalone Audited Financial Statements of the Company for the financial year ended 31st March, 2018 and the reports of the Board of Directors and Auditors thereon be and are hereby received, considered and adopted."
 - (b) "RESOLVED THAT the Consolidated Audited Financial Statements of the Company for the financial year ended 31st March, 2018 together with the Auditors' Report thereon be and are hereby received, considered and adopted."
- 2. To declare dividend on Equity Shares for the financial year ended on 31st March, 2018 and in this regard, if thought fit, pass the following resolution as an **ORDINARY RESOLUTION**:

"**RESOLVED THAT** pursuant to the recommendation of the Board of Directors of the Company, dividend @ 8% (Re. 0.80 per share) on the 77,24,500 Equity shares of Rs. 10/- each of the Company for the year ended 31st March, 2018, be and is hereby declared out of the profits of the Company and that the same be paid to those shareholders whose names appear on the Company's Register of Members as on Thursday, 20th September, 2018 and that the dividend warrants be posted or direct credit through NECS be given within 30 days hereof only to those shareholders who are entitled to receive the payment."

 To appoint a Director in place of Mr. Vipul P. Shah, Director (DIN: 00181636), who retires by rotation and being eligible, offers himself for re-appointment as a Director and in this regard, if thought fit, pass the following resolution as an ORDINARY RESOLUTION:

"**RESOLVED THAT** pursuant to the provisions of Section 152 of the Companies Act, 2013, Mr. Vipul P. Shah (DIN: 00181636), Director of the Company, who retires by rotation and being eligible, has offered himself for re-appointment, be and is hereby re-appointed as a Director of the Company, who shall be liable to retire by rotation."

SPECIAL BUSINESS:

4. To approve revision in remuneration payable to Mr. Vipul P. Shah, Managing Director and in this regard, if thought fit, pass the following resolution as a **SPECIAL RESOLUTION**:

"**RESOLVED THAT** pursuant to the provisions of Section 197 read with Schedule V and all other applicable provisions, if any, of the Companies Act, 2013 read with Companies (Appointment and Remuneration of Managerial Personnel) Rules, 2014 (including any statutory modification(s) or re-enactment thereof for the time being in force) and as recommended by the Nomination and Remuneration Committee and approved by the Audit Committee, the revision in remuneration payable to Mr. Vipul P. Shah, (DIN: 00181636), Managing Director of the Company w.e.f. 1st July, 2018 for the remaining period of his tenure be and is hereby approved with the authority to the Board of Directors of the Company to revise the terms on recommendation of the Nomination and Remuneration Committee and approval of the Audit Committee with regard to remuneration from time to time within the limits provided in the said Schedule V or any amendment thereto for the time being in force, as follows:

- 1. Remuneration payable:
 - (a) Salary: Rs. 5,15,000/- (Rupees Five Lakh Fifteen Thousand only) per month.
 - (b) Perquisites:

The Managing Director shall be entitled to the following perquisites in accordance with the Company's policies, practices and procedures over and above the salary:

- a) Company based accommodation or house rent allowance;
- b) Education allowance;
- c) Chauffeur driven Company car;
- d) Reimbursement of medical benefit incurred for self and family;
- e) Leave travel allowance;
- f) Company's contribution to Keyman's Insurance Policy, Provident Fund;
- g) Superannuation Scheme, benefits of Gratuity, earned leave and encashment of leave as per rules of the Company.
- 2. Car for use on Company's business, telephone and other communication facilities at residence will not be considered as perquisites;



3. The Company shall reimburse the Managing Director expenses incurred by him for the purpose of the business of the Company in accordance with the Company's policies, practices and procedures.

RESOLVED FURTHER THAT in the event of absence or inadequacy of profits in any financial year during the currency of tenure of service of Mr. Vipul P. Shah as Managing Director of the Company, the payment of salary, perquisites and other allowances as approved by this resolution shall be payable as minimum remuneration.

RESOLVED FURTHER THAT the Board of Directors of the Company be and is hereby authorized to do all such acts, matters, deeds and things as may be required from time to time in this regard."

5. To approve proposal to take office premises on lease and in this regard, if thought fit, pass the following resolution as a **SPECIAL RESOLUTION**:

"**RESOLVED THAT** pursuant to the provisions of Section 188(1) and other applicable provisions, if any, of the Companies Act, 2013 read with Rule 15 of the Companies (Meetings of Board and its Powers) Rules, 2014 and Regulation 23 of SEBI (Listing Obligations and Disclosure Requirements) Regulations, 2015, the consent of the members of the Company be and is hereby accorded to take the office premises situated at 2nd Floor, Rishabh Tower, Main J. P. Road, Next to Andheri Sports Complex, Andheri (West), Mumbai - 400 053 on lease from Mr. Vipul P. Shah, Managing Director of the Company for a period of 12 years at rent upto Rs. 7,50,000/- per month from such date and on such other terms and conditions as may be mutually agreed between the Company and Mr. Vipul P. Shah.

RESOLVED FURTHER THAT the Board of Directors of the Company be and is hereby authorized to do all such acts, matters, deeds and things as may be required to carry on the purpose of the aforesaid resolution."

6. To approve proposed contracts / agreements to be entered with related parties, and in this regard, if thought fit, pass the following resolution as a **Special Resolution**:

"**RESOLVED THAT** pursuant to the provisions of Section 188(1) and other applicable provisions, if any, of the Companies Act, 2013 read with Companies (Meetings of Board and its Powers) Rules, 2014 and Regulation 23 of SEBI (Listing Obligations and Disclosure Requirements) Regulations, 2015, the agreements for purchase / sale of goods and providing / availing services, etc. to be entered into with the following related parties, in which directors of the Company are interested, for the period and values as detailed in the below table be and are hereby approved:

Name of the Related Party	Nature of transactions	Period of contract and estimated value			
		01.06.2019 to 31.05.2020	01.06.2020 to 31.05.2021	01.06.2021 to 31.05.2022	
M/s. Amar Trading Corporation	Purchase / sale of goods	Rs. 10 Crores	Rs. 10 Crores	Rs. 10 Crores	
M/s. Efferchem Private Limited	Purchase / sale of goods & job work	Rs. 15 Crores	Rs. 15 Crores	Rs. 15 Crores	
M/s. Jayshree Chemicals	Purchase / sale of goods	Rs. 10 Crores	Rs. 10 Crores	Rs. 10 Crores	
M/s. Standardcon Private Limited	Purchase / sale of goods & job work	Rs. 10 Crores	Rs. 10 Crores	Rs. 10 Crores	

RESOLVED FURTHER THAT the Board of Directors of the Company be and is hereby authorized to do all such acts, matters, deeds and things as may be required to carry on the purpose of the aforesaid resolution."

7. To reappoint Dr. Shiv Nath Sahai as the Whole-Time Director and in this regard, if thought fit, pass the following resolution as a **SPECIAL RESOLUTION**:

"RESOLVED THAT pursuant to the provisions of Sections 196, 197, 203, Schedule V and all other applicable provisions, if any, of the Companies Act, 2013 read with Companies (Appointment and Remuneration of Managerial Personnel) Rules, 2014 (including any statutory modification(s) or re-enactment thereof for the time being in force) and as recommended by the Nomination and Remuneration Committee and approved by the Audit Committee, the re-appointment of Dr. Shiv Nath Sahai (DIN: 00332652) as Whole-Time Director (designated as Whole-Time Director & CFO) of the Company for a period of one year w.e.f. 1st October, 2018 to 30th September, 2019 be and is hereby approved on the following terms and conditions:

- 1. Remuneration payable:
 - a. Salary: Rs. 70,000/- (Rupees Seventy Thousand only) per month;
 - b. Perquisites: The Whole-Time Director will be entitled to perquisites in accordance with the Company's policies, practices and procedures over and above the salary;
 - c. The Company shall reimburse the expenses incurred by the Whole-Time Director for the purpose of the business of the Company in accordance with the Company's policies, practices and procedures.

RESOLVED FURTHER THAT in the event of absence or inadequacy of profits in any financial year during the currency of tenure of service of Dr. Shiv Nath Sahai as Whole-Time Director of the Company, the payment of salary, perquisites and other allowances as approved by this resolution shall be payable as minimum remuneration.

RESOLVED FURTHER THAT the Board of Directors of the Company be and is hereby authorized to do all such acts, matters, deeds and things as may be required to give effect to the above resolution."

8. To reappoint Mr. Prasannakumar B. Gawde as an Independent Director and in this regard, if thought fit, pass the following resolution as a **Special resolution:**

"RESOLVED THAT pursuant to the provisions of Sections 149 and 152 read with Schedule IV and any other applicable provisions of the Companies Act, 2013 (the Act) and the Companies (Appointment and Qualification of Directors) Rules, 2014 (including any statutory modification(s) or re-enactment thereof for the time being in force) and Regulation16(1)(b) of SEBI (Listing Obligations and Disclosure Requirements) Regulations, 2015, Mr. Prasannakumar B. Gawde (DIN: 01456510), Independent Director of the Companies Act, 2013 and eligible for re-appointment, be and is hereby re-appointed as an Independent Director of the Company to hold office for five consecutive years from 1st April, 2019 to 31st March, 2024 and who shall not be liable to retire by rotation.

RESOLVED FURTHER THAT the Board of Directors of the Company be and is hereby authorized to do all such acts, deeds, matters and things as may be necessary to give effect to the above resolution."

9. To reappoint Mr. Jagdeep Y. Mehta as an Independent Director and in this regard, if thought fit, pass the following resolution as a **Special resolution**:

"**RESOLVED THAT** pursuant to the provisions of Sections 149 and 152 read with Schedule IV and any other applicable provisions of the Companies Act, 2013 (the Act) and the Companies (Appointment and Qualification of Directors) Rules, 2014 (including any statutory modification(s) or re-enactment thereof for the time being in force) and Regulation16(1)(b) of SEBI (Listing Obligations and Disclosure Requirements) Regulations, 2015, Mr. Jagdeep Y. Mehta (DIN: 00332523), Independent Director of the Company, who has submitted a declaration that he meets the criteria for independence as provided in Section 149 (6) of the Companies Act, 2013 and eligible for re-appointment, be and is hereby re-appointed as an Independent Director of the Company to hold office for five consecutive years from 1st April, 2019 to 31st March, 2024 and who shall not be liable to retire by rotation.

RESOLVED FURTHER THAT the Board of Directors of the Company be and is hereby authorized to do all such acts, deeds, matters and things as may be necessary to give effect to the above resolution."

10. To reappoint Mrs. Trupti H. Shah as an Independent Director and in this regard, if thought fit, pass the following resolution as a **Special resolution**:

"**RESOLVED THAT** pursuant to the provisions of Sections 149 and 152 read with Schedule IV and any other applicable provisions of the Companies Act, 2013 (the Act) and the Companies (Appointment and Qualification of Directors) Rules, 2014 (including any statutory modification(s) or re-enactment thereof for the time being in force) and Regulation16(1) (b) of SEBI (Listing Obligations and Disclosure Requirements) Regulations, 2015, Mrs. Trupti H. Shah (DIN: 06884295), Independent Director of the Companies Act, 2013 and eligible for re-appointment, be and is hereby re-appointed as an Independent Director of the Company to hold office for five consecutive years from 1st June, 2019 to 31st May, 2024 and who shall not be liable to retire by rotation.

RESOLVED FURTHER THAT the Board of Directors of the Company be and is hereby authorized to do all such acts, deeds, matters and things as may be necessary to give effect to the above resolution."

11. To increase borrowing limits of the Company and in this regard, if thought fit, pass the following resolution as a **SPECIAL RESOLUTION**:

"RESOLVED THAT pursuant to the provisions of Section 180(1)(c) and other applicable provisions, if any, of the Companies Act, 2013 ("the Act") read with Companies (Meetings of Board and its Powers) Rules, 2014 (including any statutory modification(s) or re-enactment thereof for the time being in force), and the Articles of Association of the Company and subject to such approvals, sanctions and consents (hereinafter referred to as the "Approvals") as may be required from such authorities and institutions or bodies and such conditions as may be prescribed by any of them while granting such approval, which may be agreed to, in its sole discretion, by the Board of Directors of the Company (hereinafter referred to as "the Board" which term shall be deemed to include any Committee(s) constituted/to be constituted by the Board to exercise its powers including powers conferred by this resolution and/or duly authorized persons thereof for the time being exercising the powers conferred on the Board by this resolution), consent of the members of the Company be and is hereby accorded to the Board to borrow in any manner from time to time any sum or sums of moneys at its discretion on such terms and conditions as the Board may deem fit, notwithstanding that the moneys to be borrowed by the Company together with the moneys already borrowed or to be borrowed (apart from temporary loans and other credit facilities obtained or to be obtained from the Company's bankers in the ordinary course of its business), whether secured or unsecured, will or may exceed the aggregate of the paid up capital, free reserves and securities premium, that is to say, reserves not set apart for any specific purpose, provided that the maximum amount of money so borrowed and outstanding at any one time shall not exceed the sum of Rs. 100 Crores (Rupees One Hundred Crores only).

RESOLVED FURTHER THAT the Board of Directors of the Company be and is hereby authorized to do all such acts, matters, deeds and things as may be deemed necessary to give effect to this resolution."



12. To increase limits to create charge on assets of the Company and in this regard, if thought fit, pass the following resolution as a **SPECIAL RESOLUTION**:

"**RESOLVED THAT** pursuant to the provisions of Section 180(1)(a) and other applicable provisions, if any, of the Companies Act, 2013 ("the Act") read with Companies (Meetings of Board and its Powers) Rules, 2014 (including any statutory modification(s) or re-enactment thereof for the time being in force) and the Articles of Association of the Company, consent of the members of the Company be and is hereby accorded to the Board of Directors of the Company (hereinafter referred to as "the Board" which term shall be deemed to include any Committee(s) constituted/to be constituted by the Board to exercise its powers including powers conferred by this resolution and/or duly authorized persons thereof for the time being exercising the powers conferred on the Board by this resolution) to mortgage and/or to create charge in any manner, on all or any of the immovable and/or moveable assets including outstanding monies, receivables, claims, bills, documents, contracts, engagements, securities, investments and rights of the Company, both present and future for securing any loan obtained or as may be obtained from any Bank or any Consortium of Banks or Financial Institutions or funds or any person or body(ies) together with interest, cost, charges, expenses and any other money(ies) payable by the Company or to create charge to secure any loan taken by other entities/bodies corporate, on such terms and conditions as the Board may deem fit in the interest of the Company provided that the total amount at any point of time so secured/mortgaged, shall not exceed the limit as approved under Section 180(1)(c) of the Companies Act, 2013.

RESOLVED FURTHER THAT the Board of Directors of the Company be and is hereby authorized to do all such acts, deeds, matters and things as may be deemed necessary to give effect to this resolution."

By Order of the Board of Directors

Place: Mumbai Date: 14th August, 2018 Rishika Puri Company Secretary and Compliance Officer Membership No.: A49818

Registered Office: 102, Andheri Industrial Estate, Off. Veera Desai Road, Andheri (West), Mumbai – 400 053.

NOTES:

- 1. The Statement pursuant to Section 102(1) of the Companies Act, 2013 ("the Act"), relating to special business to be transacted at the meeting is annexed hereto and forms part of this notice.
- 2. A MEMBER ENTITLED TO ATTEND AND VOTE AT THE MEETING IS ENTITLED TO APPOINT ONE OR MORE PROXIES TO ATTEND AND VOTE, IN CASE OF POLL ONLY, ON HIS/HER BEHALF AND THE PROXY NEED NOT BE A MEMBER OF THE COMPANY. THE PROXIES, IN ORDER TO BE VALID, SHOULD BE DULY COMPLETED, STAMPED AND SIGNED AND MUST BE LODGED AT THE REGISTERED OFFICE OF THE COMPANY NOT LATER THAN 48 HOURS BEFORE THE COMMENCEMENT OF THE MEETING. Further, a person can act as Proxy on behalf of members not exceeding fifty and holding in the aggregate not more than ten percent of the total share capital of the company carrying voting rights provided that a member holding more than ten percent of the total share capital of the company carrying voting rights may appoint a single person as proxy and such person shall not act as proxy for any other member.
- 3. Corporate members intending to send their authorized representative(s) to attend the Meeting are requested to send to the Company a certified true copy of the relevant Board Resolution together with the specimen signature(s) of the representative(s) authorized under the said Board Resolution to attend and vote on their behalf at the Meeting (including through remote e-voting).
- 4. Members/Proxies/Authorized Representatives are requested to bring to the meeting the necessary details of their shareholding, Annual Report and duly filled attendance slip(s) and signed at the meeting.
- 5. Members who hold shares in dematerialized form are requested to bring their client ID and DP-ID for easy identification of attendance at the meeting.
- 6. In case of joint holders attending the Meeting, only such joint holder who is higher in the order of names will be entitled to vote.
- 7. Relevant documents referred to in the accompanying Notice and the Explanatory Statement are open for inspection by the members at the registered office of the Company on all working days except Saturdays during business hours up to the date of the Annual General Meeting. The aforesaid documents will also be available for inspection by the members at the Annual General Meeting.
- 8. The Register of Directors' and Key Managerial Personnel Shareholdings maintained under Section 170 and Register of Contracts or Arrangements in which Directors are interested under Section 189 of the Companies Act, 2013 are open for inspection at the Registered Office of the Company during the office hours on all working days except Saturdays, between 11.00 a.m. and 1.00 p.m. upto the date of the Annual General Meeting and will be open for inspection during the Annual General Meeting also.

- The Register of Members and Share Transfer Books will remain closed from Friday, 21st September, 2018 to Thursday, 27th September, 2018 (both days inclusive).
- 10. The dividend as recommended by the Board of Directors for the year ended 31st March, 2018, if approved by the members at the ensuing Annual General Meeting, will be paid/dispatched between 8th October, 2018 and 12th October, 2018 to those members whose names appear in the Register of Members as on Thursday, 20th September, 2018; and in respect of shares held by them in dematerialized form, the dividend will be paid to members whose names are furnished by National Securities Depository Limited and Central Depository Services (India) Limited as beneficial owner as on that date.
- 11. Members whose shareholding is in electronic mode are requested to direct change of address notifications and bank account details to their respective Depository Participant (DP). Members holding shares in physical mode are requested to advise any change in their address or bank account details to the Company or Registrar and Share Transfer Agents (RTA), Bigshare Services Pvt. Ltd.
- Members are requested to address all correspondences, including on dividends, to the Registrar and Share Transfer Agents, Bigshare Services Pvt. Ltd., Unit: Vipul Organics Limited, 1st Floor, Bharat Tin Works Building, Opp. Vasant Oasis Apartments (next to Keys Hotel), Marol Maroshi Road, Andheri (East), Mumbai 400059.
- 13. The Securities and Exchange Board of India (SEBI) has mandated the submission of Permanent Account Number (PAN) by every participant in securities market. Members holding shares in electronic form are, therefore, requested to submit their PAN to their Depository Participants with whom they are maintaining their demat accounts. Members holding shares in physical form can submit their PAN to the Company's RTA.
- 14. In terms of circular issued by SEBI, it is now mandatory that only dematerialized securities will be allowed to be transferred except for transmission or transposition of securities of listed companies w.e.f. 5th December, 2018. Hence members are requested to get their physical shares dematerialized, if any member wish to sell the Company's shares. However, members can continue to hold shares in physical form, if they do not wish to sell shares.
- 15. Brief resume of Directors recommended to be appointed/re-appointed at the ensuing Annual General Meeting in terms of Regulations 26(4) and 36(3) of SEBI (Listing Obligations and Disclosure Requirements) Regulations, 2015 and Secretarial Standard – 2 on "General Meetings" is annexed to the Notice.
- 16. Members holding shares in identical order of names in more than one folio are requested to send the share certificates to the Company's Registrar and Share Transfer Agents, Bigshare Services Pvt. Ltd. for consolidation of all such shareholding into one folio to facilitate better services.
- 17. Members seeking any information with regard to the accounts and operations of the Company are requested to write to the Company at least seven days in advance of the meeting so that the answers can be made available at the Meeting.
- 18. The Annual Report for the financial year 2017-18, the Notice for the 46th Annual General Meeting and instructions for remote e-voting, along with attendance slip and proxy form are being sent by electronic mode to those members whose e-mail addresses are registered with the Company/DP, unless any member has requested for a physical copy. For members who have not registered their e-mail addresses, physical copies are being sent by the permitted mode.
- 19. To support the 'Green Initiative', members who have not registered their e-mail address so far are requested to register the same for receiving all communication including Annual Report from the Company electronically.
- 20. Members may also note that the Notice for the 46th AGM and the Annual Report for the financial year 2017-18 will be available on the Company's website viz. <u>http://vipulorganics.com/</u>.
- 21. The Company has transferred the unpaid or unclaimed dividend declared upto the financial year 2009-2010 to the Investor Education and Protection Fund (IEPF) established by the Central Government. The unclaimed dividend in respect of the financial year ended on 31st March, 2011 is due for transfer to the IEPF in month of November, 2018. The shareholders whose dividend remained unclaimed for the financial year 2010-11 and for subsequent financial years are requested to claim it immediately from the Company. The Company has uploaded the details of unpaid and unclaimed dividend amounts lying with the Company as on 29th September, 2017 (date of the previous Annual General Meeting) under "Investor Relations" section on the website of the Company. The said details have also been uploaded on the website of the Ministry of Corporate Affairs and the same can be accessed through the link: <u>www.mca.gov.in</u> and on the website of IEPF viz. <u>www.iepf.gov.in</u>.

Attention of the members is drawn to the provisions of Section 124(6) of the Act which require a company to transfer in the name of IEPF all shares in respect of which dividend has not been paid or claimed for 7 (seven) consecutive years or more.

You are advised to make your claim for the unclaimed dividends in respect of equity shares held by you, by writing to Bigshare Services Pvt. Ltd., Registrar & Share Transfer Agents of the Company, 1st Floor, Bharat Tin Works Building, Opp. Vasant Oasis, Makwana Road, Marol, Andheri (East), Mumbai - 400059 (Email: <u>investor@bigshareonline.com</u>). The claim will be processed as per the norms. In case the Company does not receive any valid claim from the shareholders by 4th November, 2018, the Company shall with a view to comply with the requirements of the said Rules, transfer the shares to the IEPF as per the procedure stipulated in the Rules.

As per the above mentioned Rules, shares held in physical form are liable to be transferred to IEPF. Please note that the Company would be issuing new share certificate(s) in lieu of the original share certificate(s) held by you for the purpose



of dematerialization and transfer of shares to IEPF as per the Rules and upon such issue, the original certificate(s) which stands registered in your name will stand automatically cancelled and be deemed non-negotiable. In case the shares are held in demat form are liable to be transferred to IEPF, the Company by way of corporate action will inform the depository to transfer shares in favor of DEMAT account of the IEPF.

Subsequent to transfer of such shares to the IEPF, all further benefits which may accrue on these shares including future dividends will be credited to the said IEPF only.

- 22. Members holding shares in single name are advised to make nomination in respect of their shareholding in the Company.
- 23. Information and other instructions relating to the remote e-voting:
 - a. In compliance with Section 108 of the Companies Act, 2013 and Rule 20 of the Companies (Management and Administration) Rules, 2014, as amended and Regulation 44 of the SEBI (Listing Obligations and Disclosure Requirements) Regulations, 2015, the Company is pleased to provide members the facility to exercise their right to vote on resolutions proposed to be passed at the 46th Annual General Meeting through electronic voting (remote e-voting).
 - b. The Company has engaged the service of Central Depository Services (India) Limited (CDSL) for enabling remote e-voting.
 - c. The facility for voting through ballot papers will also be made available at the AGM and members attending the AGM, who have not already cast their votes by remote e-voting shall be entitled to exercise their right to vote at the AGM through ballot papers.
 - d. Members who have cast their votes by remote e-voting prior to the AGM may attend the AGM but shall not be entitled to cast their votes again.
 - e. The remote e-voting period begins on Monday, 24th September, 2018 at 09.00 a.m. and ends on Wednesday, 26th September, 2018 at 05.00 p.m. During this period shareholders of the Company, holding shares either in physical form or in dematerialized form, as on the cut-off date i.e. Thursday, 20th September, 2018 may cast their vote electronically. The e-voting module shall be disabled by CDSL for voting thereafter.
 - f. The voting rights of shareholders shall be in proportion to their share in the paid up Equity Share capital of the Company as on the cut-off date i.e. Thursday, 20th September, 2018.
 - g. A person, whose name is recorded in the Register of Members maintained by the RTA or in the Register of Beneficial Owners maintained by the depositories as on the cut-off date i.e. Thursday, 20th September, 2018 only shall be entitled to avail the facility of remote e-voting and voting at meeting through ballot papers.
 - h. The Board has appointed CS Manish Baldeva (FCS 6180), Proprietor, M/s. M Baldeva Associates, Company Secretaries, Thane, as Scrutinizer to conduct and scrutinize the voting through ballot process/e-voting in a fair and transparent manner.
 - i. Any person who acquires shares and becomes member of the Company after dispatch of the Notice of the Meeting and holding shares as on cut-off date i.e. Thursday, 20th September, 2018 may obtain User Id and password by sending request at <u>helpdesk.evoting@cdslindia.com</u>. However, if the member is already registered with CDSL for remote e-voting then he can use his exiting user ID and password for casting the vote through e-voting. If you forget your password, you can reset your password by using "Forgot User Details/Password" option available on <u>www.</u> <u>evotingindia.com</u> or contact CDSL at toll free no.:1800-200-5533.
 - j. The Scrutinizer, after scrutinizing the votes cast at the meeting through ballot and remote e-voting will, not later than 48 hours of conclusion of the Meeting, make consolidated Scrutinizer's report and submit to the Chairman. The result declared along with consolidated scrutinizer's report shall be placed on the website of the Company <u>www.vipulorganics.</u> <u>com</u> and on the website of the CDSL <u>https://www.evotingindia.com/</u>. The results shall simultaneously be communicated to the stock exchanges.
 - k. Subject to receipt of requisite number of votes in favour, the Resolutions shall be deemed to be passed on the date of the meeting i.e. Thursday, 27th September, 2018.
 - The instructions for e-voting are as under:
 - (i) Log on to the e-voting website www.evotingindia.com
 - (ii) Click on Shareholders / Members
 - (iii) Now Enter your User ID
 - a. For CDSL: 16 digits beneficiary ID,
 - b. For NSDL: 8 Character DP ID followed by 8 Digits Client ID,
 - c. Members holding shares in Physical Form should enter Folio Number registered with the Company.
 - (iv) Next enter the Image Verification as displayed and Click on Login.
 - (v) If you are holding shares in Demat form and had logged on to <u>www.evotingindia.com</u> and voted on an earlier voting of any company, then your existing password is to be used.

(vi) If you are a first time user follow the steps given below:

	For Members holding shares in Demat Form and Physical Form
PAN	Enter your 10 digit alpha-numeric PAN issued by Income Tax Department (Applicable for both
	Demat shareholders as well as physical shareholders)
	· Members who have not updated their PAN with the Company/Depository Participant are
	requested to use the first two letters of their name and the 8 digits of the sequence number
(refer serial no. printed on the name and address sticker/Postal Ballot Form/mail) in the PAN	
	• In case the sequence number is less than 8 digits enter the applicable number of 0's before
	the number after the first two characters of the name in CAPITAL letters. E.g. If your name
	is Ramesh Kumar with serial number 1 then enter RA00000001 in the PAN field.
Dividend Bank	Enter the Dividend Bank Details or Date of Birth (in dd/mm/yyyy format) as recorded in your
Details OR	demat account or in the company records in order to login.
Date of Birth . If both the details are not recorded with the depository or company please ent	
(D.O.B.)	id / folio number in the Dividend Bank details field as mentioned in instruction (vi).

- (vii) After entering these details appropriately, click on "SUBMIT" tab.
- (viii) Members holding shares in physical form will then reach directly the Company selection screen. However, members holding shares in Demat form will now reach 'Password Creation' menu wherein they are required to mandatorily enter their login password in the new password field. Kindly note that this password is to be also used by the Demat holders for voting for resolutions of any other company on which they are eligible to vote, provided that company opts for e-voting through CDSL platform. It is strongly recommended not to share your password with any other person and take utmost care to keep your password confidential.
- (ix) For Members holding shares in physical form, the details can be used only for e-voting on the resolutions contained in this Notice.
- (x) Click on the EVSN for VIPUL ORGANICS LIMITED on which you choose to vote.
- (xi) On the voting page, you will see "RESOLUTION DESCRIPTION" and against the same the option "YES/NO" for voting. Select the option YES or NO as desired. The option YES implies that you assent to the Resolution and option NO implies that you dissent to the Resolution.
- (xii) Click on the "RESOLUTIONS FILE LINK" if you wish to view the entire Resolution details.
- (xiii) After selecting the resolution you have decided to vote on, click on "SUBMIT". A confirmation box will be displayed. If you wish to confirm your vote, click on "OK", else to change your vote, click on "CANCEL" and accordingly modify your vote.
- (xiv)Once you "CONFIRM" your vote on the resolution, you will not be allowed to modify your vote.
- (xv) You can also take out print of the voting done by you by clicking on "Click here to print" option on the Voting page.
- (xvi) If Demat account holder has forgotten the password then Enter the User ID and the image verification code and click on Forgot Password & enter the details as prompted by the system.

(xvii) Note for Non – Individual Shareholders and Custodians

- Non-Individual shareholders (i.e. other than Individuals, HUF, NRI etc.) and Custodian are required to log on to <u>www.evotingindia.com</u> and register themselves as Corporates.
- A scanned copy of the Registration Form bearing the stamp and sign of the entity should be emailed to <u>helpdesk.evoting@cdslindia.com</u>.
- After receiving the login details a Compliance User should be created using the admin login and password. The Compliance User would be able to link the account(s) for which they wish to vote on.
- The list of accounts linked in the login should be mailed to <u>helpdesk.evoting@cdslindia.com</u> and on approval
 of the accounts they would be able to cast their vote.
- A scanned copy of the Board Resolution and Power of Attorney (POA) which they have issued in favour of the Custodian, if any, should be uploaded in PDF format in the system for the scrutinizer to verify the same.

In case you have any queries or issues regarding remote e-voting, you may refer the Frequently Asked Questions ("FAQs") and remote e-voting manual available at <u>www.evotingindia.com</u>, under help section or write an email to <u>helpdesk.evoting@cdslindia.com</u>.

(xviii) In case of members receiving the physical copy:

- (a) Please follow all steps from sl. no. (i) to sl. no. (xvii) above to cast vote.
- (b) In case you have any queries or issues regarding remote e-voting, you may refer the Frequently Asked Questions ("FAQs") and remote e-voting manual available at <u>www.evotingindia.com</u> under help section or write an email to <u>helpdesk.evoting@cdslindia.com</u>.

ADDITIONAL INFORMATION OF DIRECTORS BEING PROPOSED FOR RE-APPOINTMENT PURSUANT TO REGULATION 26(4) AND 36(3) OF THE SEBI (LISTING OBLIGATIONS AND DISCLOSURE REQUIREMENTS) REGULATIONS, 2015 AND SECRETARIAL STANDARD-2 ON 'GENERAL MEETINGS' IS GIVEN BELOW:

Name of the Director	Mr. Vipul P. Shah	Dr. Shiv Nath Sahai	Mr. Prasannakumar B. Gawde	Mr. Jagdeep Y. Mehta	Mrs. Trupti H. Shah
Director0018163600332652IdentificationNumber		00332652	01456510	00332523	06884295
Date of Birth 2 nd February, 1966 2 nd August, 1945		2 nd August, 1945	18 th September, 1966	14 th September, 1967	28 th September, 1965
Date of Appointment	15 th June, 2016	1 st October, 2017	1 st April, 2014	1 st April, 2014	1 st June, 2014
Brief resume of the Director	Mr. Vipul P. Shah is the Managing Director of the Company.	Dr. Shiv Nath Sahai is the Whole- Time Director and Chief Financial Officer of the Company.	Mr. Prasannakumar B. Gawde is an Independent Director of the Company.	Mr. Jagdeep Y. Mehta is an Independent Director of the Company.	Mrs. Trupti H. Shah is an Independent Director of the Company.
Nature of his expertiseMr. Vipul P. Shah is a Chemical Engineer, having more than 30 years of experience in chemical dye stuff and pharmaceuticalsDr. Shiv Nath Sahai is a Ph.D. in Technology process and having more than 37 years of experience in chemical dye stuff and pharmaceuticalsMas more than 25 years of rich experience in the Chief Financial Officer of the Company. He is associated with the Company for more than 3 decades.More than 25 years of rich experience in the fields of finance and taxation.More than 2 years of experience in the fields of accounts finance, Dy Chemical intermediate		experience in the fields of accounts, finance, Dyes and	Diet Expert		
Names of listed entities in which the person also holds the directorship and the membership of Committees of the Board	Nil	Nil	Nil	Nil	Nil
No. of equity shares held in the Company	9,26,100	Nil	Nil	Nil	Nil
No. of Board Meeting attended during the year	9	10	10	8	8
Terms and Conditions of re- appointment	Liable to retire by rotation	One year w.e.f. 1 st October, 2018, liable to retire by rotation.	1 st April, 2019 to 31 st March, 2024, not liable to retire by rotation.	1 st April, 2019 to 31 st March, 2024, not liable to retire by rotation.	1 st June, 2019 to 31 st May, 2024, not liable to retire by rotation.
Remuneration to be paid (if applicable)	Rs. 5,15,000/- per month	Rs. 70,000/- per month	Sitting Fees	Sitting Fees	Sitting Fees
Disclosure of relationship Not related Not related between directors inter-se Image: Construction of the second se		Not related	Not related	Not related	



STATEMENT PURSUANT TO SECTION 102 OF THE COMPANIES ACT, 2013

Item No. 4

Mr. Vipul P. Shah, Managing Director of the Company has been associated with the Company since more than two decades. He is a Chemical Engineer and has around 30 years of experience in chemical dye stuff and pharmaceuticals industry. He holds 9,26,100 Equity shares in the Company.

Considering his knowledge, experience and contribution made in the growth of the Company and as recommended by the Nomination and Remuneration Committee and approved by the Audit Committee, the Board of Directors of the Company revised the remuneration payable to him w.e.f. 1st July, 2018 for the remaining period of his tenure as specified in the resolution set out at item no. 4 of the notice.

The Board of Directors recommends passing of the Special Resolution as set out at item no. 4 of the Notice for approval of members.

Except Mr. Vipul P. Shah, Managing Director and his relatives none of the other Directors and Key Managerial Personnel of the Company or their relatives are concerned or interested, financially or otherwise, in the said resolution.

Item No. 5

As per business requirements, the Company is planning to take the office premises situated at 2nd Floor, Rishabh Tower, Main J. P. Road, Next to Andheri Sports Complex, Andheri (West), Mumbai 400 053 on lease from Mr. Vipul Shah, Managing Director of the Company.

As per the provisions of Section 188(1) of the Companies Act, 2013 read with Rule 15 of the Companies (Meetings of Board and its Powers) Rules, 2014, prior approval and as per Regulation 23 of the SEBI (Listing Obligations and Disclosure Requirements) Regulations, 2015 approval of shareholders is required for entering into contracts or agreements with related parties.

The details as required under Rule 15 of the Companies (Meetings of Board and its Powers) Rules, 2014 are given herein below:

a.	Name of the related party	Mr. Vipul P. Shah
b.	Name of the director or KMP who is related, if any	Mr. Vipul P. Shah
C.	Nature of Relationship	Managing Director of the Company
d.	Nature of contract	Lease agreement
e.	Material terms and monetary value of contract	For a period of 12 years at a rent upto Rs 7,50,000/- per month
f.	Other Information	The Board of Directors will have authority to decide the date from which lease agreement will commence and also to alter terms and conditions from time to time as may be mutually agreed upon between the parties.

The Board of Directors recommends passing of the Special Resolution as set out at item no. 5 of the Notice for approval of members.

Except Mr. Vipul P. Shah, Managing Director and his relatives, none of the Directors and Key Managerial Personnel of the Company or their relatives are concerned or interested, financially or otherwise in the said resolution.

Item No. 6

As per business requirements, the Company has to renew agreements for purchase/ sale of goods and providing / availing services with M/s. Amar Trading Corporation, M/s. Efferchem Private Limited, M/s. Jayshree Chemicals and M/s. Standardcon Pvt. Ltd., entities in which Directors of the Company are interested.

As per the provisions of Section 188(1) of the Companies Act, 2013 read with Companies (Meetings of Board and its Powers) Rules, 2014, prior approval of shareholders is required for entering into contracts or agreements with related parties; however if prior approval of the shareholders is not obtained, the Company can take its shareholders' approval within a period of 3 months from the date of entering into contract or agreement with related party. Further, the approval of shareholders for entering into contracts or agreements with related parties is also required under the provisions of Regulation 23 of the SEBI (Listing Obligations and Disclosure Requirements) Regulations, 2015.

The details as required under Rule 15 of the Companies (Meetings of Board and its Powers) Rules, 2014 are given herein below:

a.	Name of the related party	M/s. Amar Trading Corporation, Partnership Firm	M/s. Efferchem Private Limited	M/s. Jayshree Chemicals, Partnership Firms	M/s. Standardcon Pvt. Ltd
b.	Name of the Director and KMP who is related	1) Mr. Vipul P. Shah	1) Mr. Vipul P. Shah	1) Mr. Vipul P. Shah	1) Mr. Vipul P. Shah
C.	Nature of Relationship	Director is one of the partners in firm	Common director and relative is one of the Directors of the Company	Director and relative of Director are partners in the firm	Relatives of Mr. Vipul P. Shah are directors in the contractee company.
d.	Nature of contract	Purchase / sale of goods	Purchase / sale of goods & job work	Purchase / sale of goods	Purchase / sale of goods & job work
e.	Terms and monetary value of contract				
	01.06.2019-31.05.2020	Rs. 10 Crores	Rs. 15 Crores	Rs. 10 Crores	Rs. 10 Crores
	01.06.2020-31.05.2021	Rs. 10 Crores	Rs. 15 Crores	Rs. 10 Crores	Rs. 10 Crores
	01.06.2021-31.05.2022	Rs. 10 Crores	Rs. 15 Crores	Rs. 10 Crores	Rs. 10 Crores

The Board of Directors recommends passing of the Special Resolution as set out at item no. 6 of the Notice for approval of members.

Except Mr. Vipul P. Shah, Managing Director and his relatives, none of the Directors and Key Managerial Personnel of the Company or their relatives are concerned or interested, financially or otherwise in the said resolution.

Item No. 7

Dr. Shiv Nath Sahai, Whole-Time Director of the Company is associated with the Company for more than three decades and designated as Whole-Time Director and CFO of the Company.

The tenure of Dr. Shiv Nath Sahai as Whole-Time Director of the Company expires on 30th September, 2018. Considering his long association with the Company and vast experience in the field and as recommended by the Nomination and Remuneration Committee and approved by the Audit Committee, the Board of Directors of the Company re-appointed him as Whole-Time Director (designated as Whole-time Director and CFO) of the Company for a further period of 1 year w.e.f. 1st October, 2018 to 30th September, 2019 on the terms and conditions as explained in resolution as set out in item no. 7 of this notice, subject to the approval of the Members of the Company.

Dr. Shiv Nath Sahai, being age of more than 70 years, passing of Special Resolution for his re-appointment is required.

Accordingly, the Board of Directors recommends the special resolution set out at item no. 7 of the notice for approval of members.

Except Dr. Shiv Nath Sahai, none of the Directors and Key Managerial Personnel of the Company or their relatives are concerned or interested, financially or otherwise, in the said resolution.

Item No. 8

Mr. Prasannakumar B. Gawde was appointed as an Independent Director of the Company for a period of 5 consecutive years w.e.f. 1st April, 2014 and his current tenure ends on 31st March, 2019.

According to the provisions of Section 149(10) read with Schedule IV of the Companies Act, 2013 (the Act) an Independent Director shall hold office for a term of upto five consecutive years on the Board of a Company, but shall be eligible for re-appointment on passing a special resolution by the Company for another term of upto five consecutive years on the Board of a Company.

In line with the aforesaid provisions of the Act and in view of long, rich experience, continued valuable guidance to the management and strong Board performance of Mr. Prasannakumar B. Gawde, it is proposed to re-appoint him for a second term as an Independent Director of the Company for a period of five years from 1st April, 2019 to 31st March, 2024.

Mr. Prasannakumar B. Gawde has given the requisite declaration pursuant to Section 149(7) of the Companies Act, 2013, to the effect that he meets the criteria of independence as provided in Section 149(6) of the Companies Act, 2013. The Company has also received notice under Section 160(1) of the Companies Act, 2013 proposing his candidature for the office of Independent Director.

In the opinion of the Board, Mr. Prasannakumar B. Gawde proposed to be appointed as an Independent Director fulfills the conditions specified in the Act and the rules made thereunder and is independent of the management. Copy of the draft letter for re-appointment of Mr. Prasannakumar B. Gawde as an Independent Director setting out the terms and conditions would be available for inspection without any fee by the members at the Registered Office of the Company during normal business hours on any working day, excluding Saturday.

Brief resume of Mr. Prasannakumar B. Gawde, proposed to be re-appointed as stipulated under Regulation 36(3) of SEBI (Listing Obligations and Disclosure Requirements) Regulations, 2015 and Secretarial Standard-2 on 'General Meetings' is given in the annexure to the Notice. Mr. Prasannakumar B. Gawde is not holding any shares in the Company.



The Board recommends the Resolution as set out at item no. 8 of the Notice for your approval.

Except, Mr. Prasannakumar B. Gawde, none of the Directors, Key Managerial Personnel of your Company or relatives of Directors/ Key Managerial Personnel are concerned or interested, financially or otherwise, in the said resolution.

Item No. 9

Mr. Jagdeep Y. Mehta was appointed as an Independent Director of the Company for a period of 5 consecutive years w.e.f. 1st April, 2014 and his current tenure ends on 31st March, 2019.

According to the provisions of Section 149(10) read with Schedule IV of the Companies Act, 2013 (the Act) an Independent Director shall hold office for a term of upto five consecutive years on the Board of a Company, but shall be eligible for re-appointment on passing a special resolution by the Company for another term of upto five consecutive years on the Board of a Company.

In line with the aforesaid provisions of the Act and in view of long, rich experience, continued valuable guidance to the management and strong Board performance of Mr. Jagdeep Y. Mehta, it is proposed to re-appoint him for a second term as an Independent Director of the Company for a period of five years from 1st April, 2019 to 31st March, 2024.

Mr. Jagdeep Y. Mehta has given the requisite declaration pursuant to Section 149(7) of the Companies Act, 2013, to the effect that he meets the criteria of independence as provided in Section 149(6) of the Companies Act, 2013. The Company has also received a notice under Section 160(1) of the Companies Act, 2013 proposing his candidature for the office of Independent Director.

In the opinion of the Board, Mr. Jagdeep Y. Mehta proposed to be re-appointed as an Independent Director fulfills the conditions specified in the Act and the rules made thereunder and is independent of the management. Copy of the draft letter for re-appointment of Mr. Jagdeep Y. Mehta as an Independent Director setting out the terms and conditions would be available for inspection without any fee by the members at the Registered Office of the Company during normal business hours on any working day, excluding Saturday.

Brief resume of Mr. Jagdeep Y. Mehta, proposed to be re-appointed as stipulated under Regulation 36(3) of SEBI (Listing Obligations and Disclosure Requirements) Regulations, 2015 and Secretarial Standard-2 on 'General Meetings' is given in the annexure to the Notice. Mr. Jagdeep Y. Mehta is not holding any shares in the Company.

The Board recommends the Resolution as set out at item no. 9 of the Notice for your approval.

Except, Mr. Jagdeep Y. Mehta, none of the Directors, Key Managerial Personnel of your Company or relatives of Directors/ Key Managerial Personnel are concerned or interested, financially or otherwise in the said resolution.

Item No. 10

Mrs. Trupti H. Shah was appointed as an Independent Director of the Company for a period of 5 consecutive years w.e.f. 1st June, 2014 and her current tenure ends on 31st May, 2019.

According to the provisions of Section 149(10) read with Schedule IV of the Companies Act, 2013 (the Act) an Independent Director shall hold office for a term of upto five consecutive years on the Board of a Company, but shall be eligible for re-appointment on passing a special resolution by the Company for another term of upto five consecutive years on the Board of a Company.

In line with the aforesaid provisions of the Act and in view of long, rich experience, continued valuable guidance to the management and strong Board performance of Mrs. Trupti H. Shah, it is proposed to re-appoint her for a second term as an Independent Director of the Company for a period of five years from 1st June, 2019 to 31st May, 2024.

Mrs. Trupti H. Shah has given the requisite declaration pursuant to Section 149(7) of the Companies Act, 2013, to the effect that she meets the criteria of independence as provided in Section 149(6) of the Companies Act, 2013. The Company has also received a notice under section 160(1) of the Companies Act, 2013 proposing her candidature for the office of Independent Director.

In the opinion of the Board, Mrs. Trupti H. Shah proposed to be re-appointed as an Independent Director fulfills the conditions specified in the Act and the rules made thereunder and is independent of the management. Copy of the draft letter for re-appointment of Mrs. Trupti H. Shah as an Independent Director setting out the terms and conditions would be available for inspection without any fee by the members at the Registered Office of the Company during normal business hours on any working day, excluding Saturday.

Brief resume of Mrs. Trupti H. Shah, proposed to be reappointed as stipulated under Regulation 36(3) of SEBI (Listing Obligations and Disclosure Requirements) Regulations, 2015 and Secretarial Standard-2 on 'General Meetings' is given in the annexure to the Notice. Mrs. Trupti H. Shah is not holding any shares in the Company.

The Board recommends the Resolution as set out at item no. 10 of the Notice for your approval.

Except Mrs. Trupti H. Shah, none of the Directors, Key Managerial Personnel of your Company or relatives of Directors/ Key Managerial Personnel are concerned or interested, financially or otherwise in the said resolution.

Item Nos. 11 & 12

In order to meet the future requirements of funds, which may arise on account of the Plans /programs/business, the Company may require further loans/borrowings from time to time from financial institutions, banks and other entities. Further, to secure

such borrowings, the Company may be required to create charge/mortgage/ hypothecation on all or any of its movable and immovable assets, both present and future as and when required from time to time.

In terms of the provisions of Section 180(1)(c) and 180(1)(a) of the Companies Act, 2013, the Company needs to take approval of members of the Company for making borrowing and authority to create charge / mortgage on the assets of the Company to secure the money(ies) to be borrowed from financial institutions, banks and others financial entities from time to time in excess of paid up capital, free reserves and securities premium. Hence it is proposed to take the approval of the members for a limit up to Rs. 100 Crores (Rupees One Hundred Crores Only).

The Board recommends the Special Resolutions as set out at item nos. 11 and 12 of the Notice for your approval.

None of the Directors, Key Managerial Personnel of your Company and relatives of Directors/ Key Managerial Personnel is concerned or interested, financially or otherwise in the said resolutions.

ADDITIONAL INFORMATION FOR ITEM NOS. 4, 5, 6 AND 7

The details as required under Clause (A) of Part II Section II of Schedule V of the Companies Act, 2013 are given below:

I	General Information					
	(1)	intermediates.				
	, ,	Date or Expected date	The Company is an existing company and is in operations of commercial production since 1972.			
	(3)	In case of new companies, expected date of commencement of activity as per project approved by the financial institution appearing in the prospectus	N.A.			
	(4)	Financial performance based on given indicators	EPS: Rs. 3.38/- Return on net worth: 8.86%			
	(5)	Foreign investments or collaborators, if any	Nil			
II		rmation about the Directors Mr. Vipul P. Shah				
	(1)	Background details	Mr. Vipul P. Shah, aged 52 years, is a Chemical Engineer, has around 30 years of experience in chemical dye stuff and pharmaceutical industry. He is associated with the Company since more than two decades. He is entrusted with overall management of the Company under the supervision of the Board of Directors of the Company.			
	(2)	Past Remuneration	Rs. 4,40,000/- per month .			
	(3)	Recognition or awards	Under the guidance of Mr. Vipul P. Shah, the Company has received "FIRST AWARD" for the 'Outstanding Export Performance' under the Dyes, Dye Intermediates and Pigment Panel by Export Promotion Council - Chemexcil, Government of India on 6 th January, 2011.			
	(4)	Job profile and his suitability	He is actively involved in the business of the Company and manages day to day affairs. He provides his expertise in different areas of business of the Company. Taking into consideration his expertise, he is best suited for the responsibilities currently assigned to him by the Board of Directors.			
	(5)	Remuneration proposed	Rs. 5,15,000/- per month.			
	(6)	Comparative remuneration size of Company, profile of the position and person	At par with the industry standards in which the Company operates.			
	(7)	Pecuniary relationship directly or indirectly with the company, or relationship with managerial personnel, if any	Except receiving remuneration as Managing Director and holding shares in the Company, Mr. Vipul P. Shah does not have any other direct or indirect pecuniary relationship with the Company. He is a promoter of the Company, however is not related to any other director or KMP of the Company.			

	В.	Dr. Shiv Nath Sahai	
	(1)	Background details	Dr. Shiv Nath Sahai, aged 73 years, is Ph.D. in Technology process and has more than 35 years of experience in marketing and Techno commercial areas.
	(2)	Past Remuneration	Rs. 65,000/- per month.
	(3)	Recognition or awards	Dr. Shiv Nath Sahai is Ph. D. in Technology process.
	(4)	Job profile and his suitability	He is actively involved in the business of the Company and manages day to day affairs. He provides his expertise in different areas of business of the Company. Taking into consideration his expertise, he is best suited for the responsibilities currently assigned to him by the Board of Directors.
	 (5) Remuneration proposed (6) Comparative remuneration profile with respect to industry, size of Company, profile of the position and person 		Rs. 70,000/- per month.
			At par with the industry standards in which the Company operates.
	(7)	Pecuniary relationship directly or indirectly with the company, or relationship with the managerial personnel, if any	Except receiving remuneration as Whole-Time Director & CFO, Dr. Sahai does not have any other direct or indirect pecuniary relationship with the Company. No relationship with any other Director or Key Managerial Personnel of the Company.
III.	Oth	er information	
	(1)	Reasons of loss or inadequate profits	Due to unfavorable market conditions the Company could not achieve high levels of profits.
	(2)	Steps taken or proposed to be taken for improvement	The Company has taken cost cutting measures to improve profitability.
	(3)	Expected increase in productivity and profits in measurable terms	The Company hopes increase in revenue and profits by improved margins in future.
			By Order of the Board of Directory

By Order of the Board of Directors

Rishika Puri Company Secretary and Compliance Officer Membership No.: A49818

Place: Mumbai Date: 14th August, 2018

Registered Office: 102, Andheri Industrial Estate, Off. Veera Desai Road, Andheri (West), Mumbai – 400 053.



DIRECTORS' REPORT

To the Members,

Vipul Organics Limited

Your Directors are pleased to present herewith 46thAnnual Report of your Company along with the Audited Standalone and Consolidated Financial Statements for the year ended 31st March, 2018.

1. FINANCIAL HIGHLIGHTS

The financial highlights for the year under review compared to the previous financial year are given herein below:

1	Rs	in	Lakhs)
	1/2.		Lakiisi

			,	/
	Stan	dalone	Consolidated	
Particulars	2017-18	2016-17	2017-18	2016-17
Revenue from Operations	7959.08	5799.32	7939.99	5814.57
Other Income	134.85	55.49	69.71	55.49
Total Revenue	8093.93	5854.81	8009.69	5870.06
Total expenses (excluding Interest, Depreciation and Taxes)	7596.73	5481.89	7509.98	5490.75
Profit before Interest, Depreciation and Taxes	497.20	372.92	499.71	379.31
Less: Interest	90.17	61.20	90.17	61.34
Less: Depreciation	67.66	75.00	70.35	78.28
Profit Before Tax	339.37	236.72	339.19	239.69
Less: Provision for Tax	112.82	77.93	115.01	77.71
Profit After Tax	226.55	158.79	224.18	161.98
Other Comprehensive Income / Loss (Net of Tax)	-	-	-	-
Total Comprehensive income attributable to : Non-Controlling interest	N.A.	N.A.	(1.04)	(0.22)
Total Comprehensive income attributable to Owners of equity	N.A.	N.A.	225.22	162.20
Total Comprehensive Income (Net of Tax)	226.55	158.79	224.18	161.98

2. ADOPTION OF INDAS:

The Company has adopted the Indian Accounting Standard ('Ind AS') w.e.f. 1st April, 2017 with a transition date of 1st April 2016. These financial statements have been prepared in accordance with the recognition and measurement principles stated therein and as prescribed under Section 133 of the Companies Act, 2013 read with relevant rules issued thereunder and the other accounting principles generally accepted in India. Accordingly, the previous year figures are recasted/reclassified to make them Ind AS compliant.

3. RESULTS OF OPERATIONS

The performance of the Company showed a substantial improvement during the year under review. The Company has earned total revenue of Rs. 8093.93 Lakhs (previous year Rs. 5854.81 Lakhs) and Net Profit after Tax of Rs. 226.55 Lakhs (previous year Rs. 158.79 Lakhs).

The Company has earned consolidated revenue of Rs. 8009.69 Lakhs (previous year Rs. 5870.06 Lakhs) and consolidated Net Profit After Tax of Rs. 224.18 Lakhs (previous year Rs. 161.98), during the year under review.

At the industrial plot of 10,000 sq. mts. with GIDC, Dahej, Company intends to manufacture pigment and pigment intermediates. Environment clearance shall be obtained along with necessary approval from the Pollution Board.

There was no change in the nature of business of the Company during the year under review. Similarly, there have been no material changes and commitments affecting the financial position of the Company between the end of the Company's financial year to which the financial statements relate and upto the date of this report.

4. SHARE CAPITAL

Pursuant to the shareholders' approval obtained at the Extra Ordinary General Meeting held on 13th June, 2016, the Company on 6th July, 2016, issued and allotted 22,50,000 warrants for cash at an issue price of Rs. 40/- (Rupees Forty only) each [including premium of Rs. 30/- (Rupees Thirty only) each] on preferential basis to the promoters and others, carrying an option / entitlement to subscribe to equivalent number of Equity Shares of Rs. 10/- (Rupees Ten only) each within a period of 18 months from the date of their issue.

The Company had issued and allotted 7,90,000 Equity Shares of Rs. 10/- (Rupees Ten only) each, fully paid-up, upon conversion of equal number of warrants issued on preferential basis at an Issue Price of Rs. 40/- (Rupees Forty only) per share (including premium of Rs. 30/- per share) on 30th March, 2017.

On 5th August, 2017 and 3rd January, 2018, the Company issued and allotted 2,00,000 and 12,60,000 Equity Shares respectively of Rs. 10/- (Rupees Ten only) each, fully paid-up, upon conversion of equal number of warrants issued on preferential basis at an Issue Price of Rs. 40/- (Rupees Forty only) per share (including premium of Rs. 30/- per share).

As on 31st March, 2018, the issued, subscribed and paid-up Equity Share capital of the Company stood at Rs.7,72,45,000/- comprising of 77,24,500 Equity Shares of Rs. 10/- (Rupees Ten only) each.

5. AMALGAMATION

On 2nd May, 2017, on recommendation of Audit Committee and subject to the necessary approval of the Shareholders, Creditors, Securities and Exchange Board of India, Stock Exchange, the National Company Law Tribunal and other competent authorities, the Board of Directors of your Company, considered and approved the Scheme of Amalgamation of Efferchem Private Limited (Transferor Company) with the Company. The appointed date is 1st April, 2017. The proposed amalgamation will result into the following benefits:

- (i) The consolidation of operations of both the companies by way of amalgamation would lead to a more efficient utilization of capital and will result in administrative and operational rationalization and promote organizational efficiencies;
- (ii) The amalgamation would result in greater integration and greater financial strength and flexibility for the amalgamated entity, which would result in maximizing overall shareholders value, and will improve the competitive position of the combined entity;
- (iii) The amalgamation would result in greater efficiency in cash management of the amalgamated entity and unfettered access to cash flow generated by the combined business which can be deployed more efficiently to fund growth opportunities, to maximize shareholders value;
- (iv) For the purpose of better, efficient and economical management, control and running of the business of the undertaking concerned and/or administrative convenience and to obtain advantages of economies of scale and to pool the resources for growth and development of the businesses of the companies; and
- (v) With the amalgamation of two companies, the transferee Company would have the complete access on the Industrial Land, as well as readily available utilities, liasoning, etc. and this will help the Transferee Company to initiate expansion promptly without any gestation period.

The Company has filed necessary application for seeking approval of the BSE Ltd. and the Securities Exchange Board of India for the proposed amalgamation, and the approvals are awaited.

6. DIVIDEND & RESERVES

Your Directors have the pleasure in recommending payment of dividend Re. 0.80 (Eighty Paise only) being 8% per share on Equity Share of Rs. 10/- for the year ended 31st March, 2018. This will absorb total cash outflow of Rs.74,37,613/- (previous year Rs. 60,31,837/-) including Corporate Dividend Distribution Tax of Rs. 12,58,012/- (previous year Rs. 10,20,236/-).

During the year, the Company has not transferred any amount to the General Reserve.

7. DEPOSITS

During the year under review, the Company has not accepted any deposits within the meaning of Section 73 and 76 of the Companies Act, 2013 read with Companies (Acceptance of Deposits) Rules, 2014.

8. EXTRACT OF ANNUAL RETURN

As provided under Section 92(3) of the Companies Act, 2013 read with the Companies (Management and Administration) Rules, 2014, an extract of Annual Return in Form MGT-9 is appended to this Report as **Annexure I**.

9. DIRECTORS AND KEY MANAGERIAL PERSONNEL

I. Retirement by Rotation:

In accordance with the provisions of Section 152 of the Companies Act, 2013 read with Companies (Management & Administration) Rules, 2014 and Articles of Association of the Company, Mr. Vipul P. Shah (DIN: 00181636), Director of the Company, retires by rotation at the ensuing Annual General Meeting and being eligible, has offered himself for re-appointment and your Board recommends his re-appointment.

II. Appointment:

- The Board of Directors of the Company appointed Ms. Rishika Puri (Membership No. A49818) as the Company Secretary and Compliance Officer of the Company w.e.f. 22nd May, 2017 upon resignation of Ms. Mitali Shah on 22nd May, 2017.
- Pursuant to provisions of Section 149 of the Companies Act, 2013 and applicable rules made thereunder Mr. Prasannakumar B. Gawde (DIN.: 01456510) and Mr. Jagdeep Y. Mehta (DIN: 00332523) were appointed as Independent Directors of the Company for a period of 5 consecutive years w.e.f. 1st April, 2014 and their tenure as Independent Directors ends on 31st March, 2019. Further, Mrs. Trupti H. Shah (DIN: 06884295) was appointed as an Independent Director for a period of 5 consecutive years w.e.f. 1st June, 2014 and her tenure ends on 31st May, 2019.



According to the provisions of Section 149(10) read with Schedule IV of the Companies Act, 2013 (the Act) an Independent Director shall hold office for a term of upto five consecutive years on the Board of a Company, but shall be eligible for re-appointment on passing a special resolution by the Company for another term of upto five consecutive years on the Board of a Company.

In line with the aforesaid provisions of the Act and in view of long, rich experience, continued valuable guidance to the management and strong performance of Mr. Prasannakumar B. Gawde, Mr. Jagdeep Y. Mehta and Mrs. Trupti H. Shah at Board level, it is proposed to re-appoint them as independent Directors on the Board of the Company for a second term of five years. They have given declarations pursuant to the provisions of Section 149(7) of the Companies Act, 2013 to the effect that they meet the criteria of independence as provided in Section 149(6) of the Act and SEBI (Listing Obligations and Disclosure Requirements) Regulations, 2015. Accordingly, your Directors recommend their re-appointment as Independent Directors for a further period of 5 consecutive years.

The Board of Directors of the Company, in its meeting held on 14th August, 2018 re-appointed Dr. Shiv Nath Sahai (DIN: 00332652) as the Whole-Time Director (designated as Whole-Time Director & CFO) of the Company for a period of one year w.e.f. 1stOctober, 2018 to 30th September, 2019, subject to approval of the shareholders at the 46th Annual General Meeting of the Company. Your Directors recommend his re-appointment.

Pursuant to Regulation 26(4) and 36(3) of the SEBI (Listing Obligations & Disclosure Requirements) Regulations, 2015 and Secretarial Standards - 2 (SS-2) issued by the Institute of Company Secretaries of India (ICSI), brief details of the Directors proposed to be re-appointed are provided in Notice of 46th Annual General Meeting of the Company.

III. Cessation:

Ms. Mitali Shah, Company Secretary and Compliance Officer of the Company resigned from the services of the Company on 22nd May, 2017. The Board places on record its sincere appreciation for her hard work during her tenure in the Company.

a) Declaration From Independent Directors

The Company has received declarations from all the Independent Directors of the Company confirming that they meet the criteria of independence as prescribed both under Section 149(6) of the Companies Act, 2013 and SEBI (Listing Obligations and Disclosure Requirements) Regulations, 2015.

b) Annual performance evaluation by the Board

Pursuant to the provisions of the Companies Act, 2013 and the SEBI (Listing Obligations and Disclosure Requirements) Regulations, 2015, the Board has carried out an evaluation of its own performance, the Directors individually as well as the evaluation of the working of committees. The Board has devised questionnaire to evaluate the performances of each of the executive, non-executive and Independent Directors. Such questions are prepared considering the business of the Company and expectations that the Board has from each of the Directors. The evaluation framework for assessing the performance of Directors comprises of the following key areas:

- i. Attendance at Board Meetings and Committee Meetings;
- ii. Quality of contribution to Board deliberations;
- iii. Strategic perspectives or inputs regarding future growth of Company and its performance;
- iv. Providing perspectives and feedback going beyond information provided by the management.

The details of the programs for familiarization of Independent Directors with the Company, their roles, rights, responsibilities in the Company, nature of the industry in which the Company operates, business model of the Company and related matters are put up on the website of the Company at the link: <u>http://vipulorganics.com/policies.htm</u>.

During the year under review, a separate meeting of the Independent Directors of the Company was held on 14th February, 2018 for evaluation of performance of non-independent Directors, the Board as a whole. However due to sad demise of Late Mr. P. B. Shah, Chairman of the Company on 13th February, 2018, his performance evaluation was not done.

Sr. No.	Name of the KMP	Designation
1.	Mr. Vipul P. Shah	Managing Director
2.	Dr. Shiv Nath Sahai	Whole-Time Director & CFO
3.	Ms. Mitali Shah	Company Secretary and Compliance Officer (resigned on 22 nd May, 2017)
4.	Ms. Rishika Puri	Company Secretary and Compliance Officer (w.e.f. 22 nd May, 2017)

c) Key Managerial Personnel (KMP):

10. MEETINGS OF THE BOARD

The Board meets at regular intervals to discuss and decide on Company's business, policies and strategies. A tentative annual calendar of the Board and Committee Meetings is informed to the Directors in advance to facilitate them to plan their schedule and to ensure meaningful participation in the meetings. However, in case of a special and urgent business need, the Board's approval is taken by passing resolutions through circulation, as permitted by law, which is confirmed in the subsequent Board meeting.

The notice of Board meeting is given well in advance to all the Directors of the Company. Meetings of the Board are held in Mumbai, Maharashtra. The agenda of the Board / Committee meetings is circulated 7 days prior to the date of the meeting. The agenda for the Board and Committee meetings includes detailed notes on the items to be discussed at the meeting to enable the Directors to take an informed decision.

The Board met 10 times during year as per details given in the Report on Corporate Governance which forms a part of this Annual Report. The intervening gap between the two consecutive meetings was within the period prescribed under the Companies Act, 2013.

11. AUDIT COMMITTEE AND ITS COMPOSITION

As on 31st March, 2018, the Audit Committee comprised of Mr. Prasannakumar B. Gawde, Mr. Jagdeep Y. Mehta, Independent Directors and Mr. Vipul P. Shah, Managing Director of the Company. Mr. Prasannakumar B. Gawde is the Chairman of Audit Committee of the Company. Company Secretary acts as the Secretary of the Audit Committee. All the recommendations made by the Audit Committee were accepted by the Board of Directors of the Company.

The Audit Committee of the Company reviews the reports to be submitted with the Board of Directors with respect to auditing and accounting matters. It also supervises the Company's internal control and financial reporting process and vigil mechanism.

12. DIRECTORS' RESPONSIBILITY STATEMENT

Your Directors, to the best of their knowledge and belief and according to the information and explanations obtained by them and as required under Section 134(3) of the Companies Act, 2013 state that:

- a. in the preparation of the annual accounts, the applicable accounting standards had been followed along with proper explanations relating to material departures, if any;
- b. the Directors had selected such accounting policies and applied them consistently and made judgments and estimates that are reasonable and prudent so as to give a true and fair view of the state of affairs of the Company at the end of the financial year on 31st March, 2018 and of the profit of the Company for the year under review;
- c. the Directors had taken proper and sufficient care for the maintenance of adequate accounting records in accordance with the provisions of the Companies Act, 2013 for safeguarding the assets of the Company and for preventing and detecting fraud and other irregularities;
- d. the Directors had prepared the annual accounts on a going concern basis;
- e. the Directors had laid down internal financial controls to be followed by the Company and that such internal financial controls are adequate and were operating effectively; and
- f. the Directors had devised proper systems to ensure compliance with the provisions of all applicable laws and that such systems were adequate and operating effectively.

13. POLICY ON CRITERIA FOR APPOINTMENT OF DIRECTORS, KMP AND SENIOR MANAGEMENT

The Board has, on the recommendation of the Nomination and Remuneration Committee, framed a policy for selection, appointment and determination of remuneration of Directors, Senior Management Personnel and other employees of the Company. The said policy is stated in the Report on Corporate Governance and can be accessed on the Company's website at http://vipulorganics.com/policies.htm.

14. VIGIL MECHANISM / WHISTLE BLOWER POLICY

The Company has a Vigil Mechanism / Whistle Blower Policy to deal with instances of fraud and mismanagement, if any, in the Company. The mechanism also provides for adequate safeguards against victimization of Directors and employees who avail of the mechanism and also provides for direct access to the Chairman of the Audit Committee in the exceptional cases. The said policy has been elaborated in the Report on Corporate Governance and can be accessed on the Company's website at http://vipulorganics.com/policies.htm. We affirm that during the financial year 2017-18, no employee or Director was denied access to the Audit Committee.

15. RISKS AND AREAS OF CONCERN

The Company has laid down a well defined Risk Management Policy covering the risk mapping, trend analysis, risk exposure, potential impact and risk mitigation process. A detailed exercise is carried out to identify, evaluate, manage and monitor both business and non-business risks. The Board periodically reviews the risks and suggests the steps to be taken to control and mitigate the same through a properly defined framework.



16. PARTICULARS OF CONTRACTS OR ARRANGEMENTS WITH RELATED PARTIES REFERRED TO IN SECTION 188(1) OF THE COMPANIES ACT 2013

All Related party Transactions entered into during the year were in ordinary course of business and on arm's length basis. No Material Related Party Transactions were entered into during the year by the Company. Accordingly, the disclosure on Related Party Transactions, as required under Section 134(3) of the Companies Act, 2013, in Form AOC-2 is not applicable.

17. PARTICULARS OF LOANS, GUARANTEES OR INVESTMENTS UNDER SECTION 186 OF THE COMPANIES ACT, 2013

The details of loans, guarantee or investments made by the Company under Section 186 of the Companies Act, 2013 during the financial year 2017-18 are given under Notes to Accounts of financial statements.

18. DETAILS OF SIGNIFICANT AND MATERIAL ORDERS PASSED BY THE REGULATORS OR COURTS OR TRIBUNALS IMPACTING THE GOING CONCERN STATUS AND COMPANY'S OPERATIONS IN FUTURE

There was no significant or material order passed by any Regulator or Court or Tribunal, which impacts the going concern status of the Company or will have bearing on Company's operations in the future.

19. STATUTORY AUDITORS

As per provisions of the Section 139 of the Act read with the Companies (Audit and Auditors) Rules, 2014, the Members of the Company in their 45th Annual General Meeting held on 29th September, 2017 appointed M/s. R. A. Kuvadia & Co., Chartered Accountants, Mumbai (having FRN: 105487W), as Statutory Auditors of the Company for a term of 5 consecutive years i.e. to hold office from the conclusion of 45th Annual General Meeting till the conclusion of 50th Annual General Meeting of the Company to be held for the financial year ending 31st March, 2022, subject to the ratification by members of the Company every year.

However, the aforesaid Section 139 is amended by the Companies (Amendment) Act, 2017 w.e.f. 7th May, 2018 and as per amended section, the appointment of auditors is no more required to be ratified every year in Annual General Meeting. Accordingly, the ratification of appointment of M/s. R. A. Kuvadia & Co., Chartered Accountants, as Statutory Auditors of the Company is no more required and they will hold office upto the conclusion of 50th Annual General Meeting of the Company to be held for the financial year ending on 31st March, 2022.

M/s. R. A. Kuvadia & Co., Chartered Accountants has furnished written confirmation to the effect that they are not disqualified from acting as the Statutory Auditors of the Company in terms of the provisions of Section 139 and 141 of the Companies Act, 2013 and Rules framed thereunder.

20. SECRETARIAL AUDITORS

Pursuant to the provisions of Section 204 of the Companies Act, 2013 and the Companies (Appointment and Remuneration of Managerial Personnel) Rules, 2014, the Company has appointed M/s. M Baldeva Associates, Company Secretaries, Thane to undertake Secretarial Audit of the Company for the year 2017-18. The Secretarial Audit Report is appended as **Annexure – II** and forms a part of this Annual Report.

21. INTERNAL AUDITORS

The Company has appointed M/s. Amit Desai & Associates, Chartered Accountants, Mumbai, as its Internal Auditors. The Internal Auditors monitor and evaluate the effectiveness and adequacy of internal control systems in the Company, its compliances with the operating systems, accounting procedure and polices at all locations of the Company and report the same on the quarterly basis to the Audit Committee.

22. REMARKS ON QUALIFICATION BY STATUTORY AUDITORS AND SECRETARIAL AUDITORS

The observations made by the Auditors in their Reports on the Standalone and Consolidated Financial Statements are selfexplanatory and do need not any further comments.

With respect to observations made by the Secretarial Auditors in their report, we would like to state that delay in filing of form with Registrar of Companies (ROC) was inadvertent.

23. INTERNAL FINANCIAL CONTROLS WITH REFERENCE TO THE FINANCIAL STATEMENTS

The Company has in place proper and adequate internal control systems commensurate with the nature of its business, size and complexity of its operations. Internal control systems comprising of policies and procedures are designed to ensure reliability of financial reporting, compliance with policies, procedures, applicable laws and regulations and that all assets and resources are acquired economically, used efficiently and adequately protected.

24. INFORMATION UNDER THE SEXUAL HARRASSMENT OF WOMEN AT WORKPLACE (PREVENTION, PROHIBITION AND REDRESSAL) ACT, 2013

The Company has zero tolerance for sexual harassment at workplace and has adopted a Policy on prevention, prohibition and redressal of sexual harassment issues in line with the provisions of the Sexual Harassment of Women at Workplace (Prevention, Prohibition and Redressal) Act, 2013 and the Rules thereunder. There was no complaint on sexual harassment during the year under review.

25. COMPLIANCE WITH SECRETARIAL STANDARDS

The Company has devised proper systems to ensure compliance with the provisions of all applicable Secretarial Standards issued by the Institute of Company Secretaries of India and your directors confirm compliance of the same during the year under review.

26. SUBSIDIARY COMPANY, JOINT VENTURES AND ASSOCIATE COMPANIES

Shree Ambika Naturals Private Limited is a subsidiary of the Company. The Company does not have any Joint Venture and Associate Company.

Pursuant to the provisions of Section 129(3) of the Companies Act, 2013, a statement containing the salient features of the financial statements of Shree Ambika Naturals Private Limited, in Form AOC 1, is annexed as **Annexure III** and forms a part of this Annual Report.

27. CONSOLIDATED FINANCIAL STATEMENTS

Pursuant to the provisions of Section 129 of the Companies Act, 2013 read with the Companies (Accounts) Rules, 2014 and as required under Regulation 34 of the SEBI (Listing Obligations and Disclosure Requirements) Regulations, 2015, the Company has prepared Consolidated Financial Statements consolidating financial statements of its subsidiary company namely "Shree Ambika Naturals Private Limited" with its financial statements in accordance with the applicable provisions of Indian Accounting Standards ("IndAS").

The Consolidated Financial Statements along with the Independent Auditors' Report thereon is annexed and form part of this Report.

The summarised consolidated financial position is provided above in point no. 1 of this Report.

28. MANAGEMENT DISCUSSION AND ANALYSIS AND CORPORATE GOVERNANCE REPORT

Pursuant to Regulation 34(3) and Schedule V of the SEBI (Listing Obligations and Disclosure Requirements) Regulations, 2015, the following have been made a part of and attached to this Annual Report:

- a. Management Discussion and Analysis Report
- b. Report on Corporate Governance
- c. Auditors' Certificate regarding compliance with conditions of Corporate Governance

29. TRANSFER OF SHARES TO INVESTOR EDUCATION AND PROTECTION FUND (IEPF)

Pursuant to the provisions of Section 125 of the Companies Act, 2013, read with the IEPF Authority (Accounting, Audit, Transfer and Refund) Rules, 2016 ('the rules'), all unpaid or unclaimed dividends are required to be transferred by the Company to the IEPF established by the Government of India after the completion of seven years. Further, according to the said Rules, the shares on which dividend remained unpaid or unclaimed by the shareholders for seven consecutive years or more shall also be transferred to the demat account of the IEPF Authority. Accordingly, the Company has transferred corresponding shares to the demat account of the IEPF Authority as per the requirements of the IEPF rules for the dividend remained unclaimed unclaimed/unpaid upto the financial year 2009-10.

30. PARTICULARS OF REMUNERATION

Details as required under Section 197(12) of the Companies Act, 2013 read with Rule 5 of the Companies (Appointment and Remuneration of Managerial Personnel) Rules, 2014, are appended to this Annual Report as **Annexure IV**.

31. CORPORATE SOCIAL RESPONSIBILITY

The provision of Section 135 of the Companies Act, 2013 with respect to the Corporate Social Responsibility are not applicable to the Company.

32. CONSERVATION OF ENERGY, TECHNOLOGY ABSORPTION, FOREIGN EXCHANGE EARNINGS AND OUTGO

Details regarding conservation of energy, technology absorption, foreign exchange earnings and outgo is given in Annexure V.

33. ACKNOWLEDGEMENT

Your Directors wish to place on record their deep sense of appreciation for the valuable services and the contribution made by the Company's employees at all levels for their continual growth and prosperity of the Company. The industrial relations continued to be cordial during the year.

The Directors also wish to place on record its appreciation for the continued co-operation and assistance received by the Company from its Customers, Vendors, Shareholders, Financial Institutions, Bankers, Business Associates & Government Authorities during the year under review.

For and on behalf of the Board of Directors Vipul Organics Limited

Place: Mumbai Date: 14th August, 2018 Vipul P. Shah Managing Director DIN: 00181636

Dr. Shiv Nath Sahai Whole-Time Director & CFO DIN: 00332652



Annexure I

Form No. MGT-9

Extract of Annual Return

(As on the financial year ended on March 31, 2018)

[Pursuant to Section 92(3) of the Companies Act, 2013 and Rule 12(1) of the Companies (Management and

Administration) Rules, 2014]

I. REGISTRATION AND OTHER DETAILS:

1.	CIN	L24110MH1972PLC015857	
2.	Registration Date	21/06/1972	
3.	Name of the Company	Vipul Organics Limited	
4.	Category/Sub-Category of the Company	Company Limited by shares/Non-government Company	
5.	Address of the Registered office and contact details	102, Andheri Industrial Estate, Off Veera Desai Road, Andheri West, Mumbai 400053	
		Tel.: 022-66139999, Fax.: 022-66139977	
		Email: companysecretary@vipulorganics.com	
		Website: www.vipulorganics.com	
6.	Whether Listed Company (Yes/No)	Yes	
7.	Name, Address and Contact details of Registrar and Transfer Agent, if any	Bigshare Services Pvt. Ltd, 1 st Floor, Bharat Tin Works Building, Opp. Vasant Oasis Apartment (Next to Keys Hotel) Makwana Road, Marol, Andheri (East), Mumbai 400059 Tel.: +91-22-62638200, Fax: +91-22-62638299 Email: info@bigshareonline.com Website: www.bigshareonline.com	

II. PRINCIPAL BUSINESS ACTIVITIES OF THE COMPANY

All the business activities contributing 10 % or more of the total turnover of the company shall be stated:-

Sr. No.	Name and Description of Main Product/Services	NIC Code of the Product	% to total turnover of the company
1.	Fast Base	2411	26.00
2.	Reactive Dyes	2411	17.00
3.	Pigment	2411	28.00

III. PARTICULARS OF HOLDING, SUBSIDIARY AND ASSOCIATE COMPANIES:

Sr. No.	Name and address of the Company	CIN/GLN	Holding/Subsidiary/ Associate	% of shares	Applicable Section
1	Shree Ambika Naturals	U24200MH1988PTC049982	Subsidiary	56.04% of	2(87)
	Private Limited			Equity shares &	
	Address:102, Andheri			100% of 1.5%	
	Industrial Estate, Off Veera			Non-cumulative	
	Desai Road, Andheri West,			Optionally	
	Mumbai – 400053			Convertible	
				Preference Shares	



IV. SHARE HOLDING PATTERN (Equity Share Capital Breakup as percentage of Total Equity)

i) Categorywise shareholding

Category of	bry of No. of Shares held at the beginning of the year No. of Shares held at the end of the year				%				
shareholders	Demat	Physical	Total	% of Total	Demat	Physical	Total	% of	Change
				Shares				Total	during
A. Promoters								Shares	the year
1. Indian						[]			
a. Individual/ HUF	36,10,100	0	36,10,000	57.63	42,10,100	0	42,10,100	54.50	3.13
b. Central Govt.	0	0	0	07.00	42,10,100	0		04.00	0.10
c. State Govt.	0	0	0	0	0	0	0	0	0
d. Bodies Corp.	0	0	0	0	0	0	0	0	0
e. Bank/ Fl	0	0	0	0	0	0	0	0	0
f. Any Other (Specify)	0	0	0	0	0	0	0	0	0
Sub-total(A) (1):-	36,10,100	0	36,10,100	57.63	42,10,100	0	42,10,100	54.50	3.13
2. Foreign	0	0	0	0	0	0	0	0	0
a. NRI- Individual	0	0	0	0	0	0	0	0	0
b. Other Individuals	0	0	0	0	0	0	0	0	0
c. Body Corporate	0	0	0	0	0	0	0	0	0
d. Bank/ Fl	0	0	0	0	0	0	0	0	0
e. Any Others	0	0	0	0	0	0	0	0	0
Sub-total(A) (2):-	0	0	0	0	0	0	0	0	0
Total Shareholding of	36,10,100	0	36,10,100	57.63	42,10,100	0	42,10,100	54.50	3.13
Promoters (A)=(A1+A2)			, -,•		, .,		, .,		
B. Public	1								
1. Institution									
a. Mutual Funds	0	22,700	22,700	0.36	0	19,600	19,600	0.25	0.11
b. Bank/FI	0	0	0	0	0	0	0	1	0
c. Cent. Govt.	0	0	0	0	0	0	0	0	0
d. State Govt.	0	0	0	0	0	0	0	0	0
e. Venture Capital	0	0	0	0	0	0	0	0	0
f. Insurance Co.	0	0	0	0	0	0	0	0	0
g. Flls	0	0	0	0	0	0	0	0	0
h. Foreign Venture	0	0	0	0	0	0	0	0	0
Capital Fund									
i. Others	0	0	0	0	0	0	0	0	0
Sub- Total –B(1)	0	22,700	22,700	0.36	0	19,600	19,600	0.25	0.11
2. Non-Institutions									
a. Body Corporate	3,31,648	28,400	3,60,048	5.75	3,88,286	28,200	4,16,486	5.39	0.36
b. Individual									
i. Individual	6,81,936	3,02,040	9,83,976	15.71	6,14,276	2,18,830	8,33,106	10.79	4.92
shareholders holding									
nominal share capital									
upto Rs 1 lakh									
ii. Individual	12,18,986	0	12,18,986	19.46	21,18,273	0	21,18,273	27.42	7.96
shareholders holding									
nominal share capital									
in excess of Rs 1									
lakh									
c. Others	0	0	0	0	0	0	0		0
i) Non Resident	2,300	27,400	29,700	0.47	33	17,300	17,333	0.22	0.25
Indian(NRI)									
ii) NRI Repatriation	5,395	0	5,395	0.09	4,541	0	4,541	-	
iii) NRI Non Repatriation	2,603		2,603	0.04	,	0	1,450		0.02
iv)Clearing Member	30,992	0	30,992	0.50	6,361	0	6,361		0.41
h. IEPF	0	0	0	0	97,250	0	97,250		
Sub-total B (2)	22,73,860		26,31,700	42.01	32,30,470	2,64,330	34,94,800		
Total Public	22,73,860	3,80,540	26,54,400	42.37	32,30,470	2,83,930	35,14,400	45.50	
Shareholding (B)=									3.13
(B1+B2)				^			-	-	
C. Shares held by	0	0	0	0	0	0	0	0	0
Custodians for GDR's									
and ADRs	E0 00 000	2 00 540	60.64.500	400	74 40 570	0 00 000	77 04 500	400	
Grand Total (A+B+C)	58,83,960	3,80,540	62,64,500	100	74,40,570	2,83,930	77,24,500	100	L

ii) Shareholding of Promoters and Promoters group:

Sr. No	Shareholder's Name	Shareholding at the beginning of the year Shareholding at the end of the year			nd of the year	% Change in shareholding		
		No. of Shares	% of total shares of the company	% of shares Pledged/ encumbered to total shares	No. of Shares	% of total shares of the company	% of shares Pledged/ encumbered to total shares	during the year
1	Mr. Mihir Vipul Shah	10,60,600	16.93	0	11,60,600	15.03	0	(1.90)
2	Mr. Vipul Pravinchandra Shah	8,26,100	13.19	0	9,26,100	11.99	0	(1.20)
3	Vipul P. Shah (HUF)	2,50,000	3.99	0	2,50,000	3.24	0	(0.75)
4	Mr. Pravinchandra Babubhai Shah	2,47,100	3.94	0	2,47,100	3.20	0	(0.74)
5	Mrs. Mita Vipul Shah	3,39,500	5.42	0	4,39,500	5.69	0	0.27
6	Mrs. Kavita P. Shah	50,750	0.81	0	50,750	0.66	0	(0.15)
7	Mr. Vatsal V. Shah	5,86,050	9.36	0	6,86,050	8.88	0	(0.48)
8	Mrs. Jaya P. Shah	2,50,000	3.99	0	4,50,000	5.83	0	1.84
	Total	36,10,100	57.63	0	42,10,100	54.52	0	(3.11)

iii) Change in Promoters' Shareholding:

Sr. No	Promoters' Name	Shareholdi beginning o		Cumulative S during t	•
		No. of Shares	% of total shares of the company	No. of Shares	% of total shares of the company
1.	Mr. MihirVipul Shah				
А	At the beginning of year	10,60,600	16.93	-	-
В	Changes during the year				
	Add: Allotment on 03.01.2018 upon conversion of warrants	1,00,000	1.55		
С	At the end of year	-	-	11,60,600	15.03
2.	Mr. Vipul Pravinchandra Shah				
А	At the beginning of year	8,26,100	13.19	-	-
В	Changes during the year				
	Add: Allotment on 03.01.2018 upon conversion of warrants	1,00,000	1.55		
С	At the end of year	-	-	9,26,100	11.99
3.	Vipul P. Shah (HUF)				
А	At the beginning of year	2,50,000	3.99	-	-
В	Changes during the year		No change du	ing the year	
С	At the end of year	-	-	2,50,000	3.24
4.	Mr. Pravinchandra Babubhai Shah				
А	At the beginning of year	2,47,100	3.94	-	-
В	Changes during the year		No change dui	ing the year	
С	At the end of year	-	-	2,47,100	3.20
5.	Mrs. Mita Vipul Shah				
А	At the beginning of year	3,39,500	5.42	-	-
В	Changes during the year				
	Add: Allotment on 03.01.2018 upon conversion of warrants	1,00,000	1.55		
С	At the end of year	-	-	4,39,500	5.69
6.	Mrs. Kavita P. Shah				
Α	At the beginning of year	50,750	0.81	-	-
В	Change during the year		No change dui	ing the year	
С	At the end of year	-	-	50,750	0.66

Sr. No	Promoters' Name	Shareholdii beginning o	0	Cumulative Shareholding during the year	
		No. of Shares	% of total shares of the company	No. of Shares	% of total shares of the company
7.	Mr. Vatsal V. Shah				
А	At the beginning of year	5,86,050	9.36	-	-
В	Change during the year				
	Add: Allotment on 03.01.2018 upon conversion of warrants	1,00,000	1.55	-	-
С	At the end of year	-	-	6,86,050	8.88
8.	Mrs. Jaya P. Shah				
А	At the beginning of year	2,50,000	3.99		
В	Change during the year				
	Add: Allotment on 03.01.2018 upon conversion of warrants	2,00,000	3.09		
С	At the end of year	-	-	4,50,000	5.83

iv) Shareholding Pattern of top ten Shareholders (other than Directors, Promoters and Holders of GDRs and ADRs):

Sr. No.	Shareholders' Name	the	the beginning of year	Cumulative Shar the	year
		No. of shares	% of total shares of the Company	No. of shares	% of total shares of the Company
1.	Mr. Kishor Ostwal				
	A. At the beginning of the year	0	0		
	B. Changes during the year				
	04.08.2017 - Purchase	100000	1.60	100000	
	05.01.2018 - Purchase	250000	3.24	350000	
	C. At the end of the year			350000	4.53
2.	Mr. Manoj Mittal				
	A. At the beginning of the year	32728	0.52		
	B. Changes during the year				
	04.08.2017 - Purchase	100000	1.60	132728	
	05.01.2018 - Purchase	250000	3.24	382728	
	C. At the end of the year			382728	4.95
3.	Dr. Ramesh Chimanlal Shah				
-	A. At the beginning of the year				
	B. Changes during the year	138277	2.21		
	07.04.2017 - Sale	(915)	0.01	137362	2.19
	14.04.2017 - Sale	(181)	0.00	137181	2.19
	21.04.2017 - Sale	(1931)	0.03	135250	2.16
	28.04.2017 - Sale	(1292)	0.02	133958	2.14
	05.05.2017 - Sale	(150)	0.00	133808	2.14
	12.05.2017 - Sale	(2000)	0.03	131808	2.10
	19.05.2017 - Sale	(100)	0.00	131708	2.10
	02.06.2017 - Sale	(1403)	0.02	130305	2.08
	09.06.2017 - Sale	(866)	0.01	129439	2.07
	16.06.2017 - Sale	(1300)	0.02	128139	2.05
	23.06.2017 - Sale	(700)	0.01	127439	2.03
	30.06.2017 - Sale	(413)	0.01	127026	2.03
	07.07.2017 - Sale	(1114)	0.02	125912	2.01
	14.07.2017 - Sale	(75912)	1.21	50000	0.80
	01.09.2017 - Sale	(518)	0.01	49482	0.77
	08.09.2017 - Sale	(532)	0.01	48950	0.76
	15.09.2017 - Sale	(7072)	0.01	41878	0.65
	22.09.2017 - Sale	(25191)	0.39	16687	0.26
	29.09.2017 - Sale	(1104)	0.02	15583	0.24
	06.10.2017 - Sale	(50)	0.00	15533	0.24
	13.10.2017 - Sale	(2136)	0.03	13397	0.24
	20.10.2017 - Sale	(100)	0.00	13297	0.21



Sr. No.	Shareholders' Name		the beginning of year	Cumulative Shar	
		No. of shares	% of total shares of the Company	No. of shares	% of total shares of the Company
	27.10.2017 - Sale	(875)	0.01	12422	0.19
	31.10.2017 - Sale	(77)	0.00	12345	0.19
	03.11.2017 - Sale	(209)	0.00	12136	0.19
	10.11.2017 - Sale	(3849)	0.06	8287	0.13
	17.11.2017 - Sale	(210)	0.00	8077	0.13
	24.11.2017 - Sale	(8077)	0.13	0	0
	C. At the end of the year			0	0.00
4.	CNI Research Limited				
	A. At the beginning of the year	40300	0.64		
	B. Changes during the year				
	26.05.2017 - Purchase	6000		46300	0.74
	02.06.2017 - Purchase	2500		48800	0.78
	23.06.2017 - Purchase	15700		64500	1.03
	25.08.2017 - Purchase	3000		67500	1.04
	10.11.2017 - Purchase	2582		70082	1.08
	24.11.2017 - Purchase	8500		78582	1.22
	01.12.2017 - Purchase	1000		79582	1.22
	08.12.2017 - Purchase	24000		103582	1.60
	15.12.2017 - Sale	(2700)		100882	1.56
	05.01.2018 - Purchase	728		101610	1.32
	02.03.2018 - Sale	(20000)		81610	1.06
	09.03.2018 - Purchase	20000	0.26	101610	1.32
	16.03.2018 - Sale	(25000)	0.32	76610	0.99
	23.03.2018 - Purchase	25000	0.32	101610	1.32
	30.03.2018 - Purchase	30000	0.39	131610	1.70
	C. At the end of the year			131610	1.70
5.	Mr. Pranay Rajesh Shah				
	A. At the beginning of the year	90000	1.44		
	B. Changes during the year		No change du	ring the year	
	C. At the end of the year			90000	1.17
6.	Mr. Yash Pradip Vasa				
	A. At the beginning of the year	84650	1.35		
	B. Changes during the year				
	13.10.2017 - Sale	(84650)	1.29	(84650)	1.29
	C. At the end of the year			0	0
7.	Investors Education and				
	Protection Fund authority*				
	A. At the beginning of the year	0	0.00		
	B. Changes during the year				
	08.01.2018- transferred to IEPF	97250	1.26		
	D. At the end of the year			97250	1.26
8.	Mr. Mehul Shah				
	A. At the beginning of the year	0	0.00		
	B. Changes during the year				
	13.10.2017 - Purchase	83650	1.29	83650	1.29
	C. At the end of the year			83650	1.08
9.	Tecknopoint Mercantile Co				
	Private Limited				
	A. At the beginning of the year	75200	1.20		
	B. Change during the year				
	07.04.2017 - Sale	(17400)	0.28	57800	0.92
	14.04.2017 - Sale	(31500)		26300	
	21.04.2017 - Sale	(16500)	0.26	9800	0.16
	28.04.2017 - Sale	(9800)		0	0
	30.03.2018 - Purchase	82484		82484	1.07
	30.03.2016 - Purchase	02404	1.07	02404	1.07

Sr. No.	Shareholders' Name	-	the beginning of year	Cumulative Shareholding during the year		
		No. of shares	% of total shares of the Company	No. of shares	% of total shares of the Company	
10.	Mr. Rajesh Chandrakant Shah					
	A. At the beginning of the year	73500	1.17			
	B. Changes during the year					
	12.01.2018 - Sale	(23500)	0.30	50000	0.64	
	C. At the end of the year			50000	0.6	
11.	Shalibhadra Jayantilal Varaiya (HUF)					
	A. At the beginning of the year	72000	1.15			
	B. Changes during the year		No change du	ring the year		
	C. At the end of the year			72000	0.9	
12.	Ms. Aarti Bhupat Shah					
	A. At the beginning of the year	68220	1.09			
	B. Changes during the year		No change du	ring the year		
	C. At the end of the year			68220	0.8	
13.	Gedalia Multitrading Private					
	Limited					
	A. At the beginning of the year	60715	0.80			
	B. Changes during the year					
	07.04.2017 - Sale	(715)	0.01	60000	0.9	
	14.04.2017 - Purchase	1249	0.12	61249	0.9	
	21.04.2017 - Purchase	4288	0.07	65537	1.0	
	28.04.2017 - Purchase	12080	0.19	77617	1.2	
	05.05.2017 - Sale	(3094)	0.05	74523	1.1	
	12.05.2017 - Purchase	3163	0.05	77686	1.2	
	19.05.2017 - Sale	(22007)	0.35	55679	8.0	
	26.05.2017 - Purchase	677	0.01	56356	1.3	
	02.06.2017 - Purchase	3624	0.06	59980	0.9	
	09.06.2017 - Sale	(18220)	0.29	41760	0.6	
	16.06.2017 - Sale	(10930)	0.17	30830	0.4	
	23.06.2017 - Sale	(27293)	0.44	3537	0.0	
	30.06.2017 - Sale	(3537)	0.06	0	0.0	
	04.08.2017 - Purchase	1	0.00	1	0.0	
	11.08.2017 - Purchase	4	0.00	5	0.0	
	18.08.2017 - Sale	(5)	0.00	0	0.0	
	01.09.2017 - Purchase	202	0.00	202	0.0	
	08.09.2017 - Sale	(202)	0.00	0	0.0	
	22.09.2017 - Purchase	17	0.00	17	0.0	
	29.09.2017 - Sale	(17)	0.00	0	0.0	
	06.10.2017 - Purchase	69	0.00	69	0.0	
	13.10.2017 - Purchase	1888		1957	0.0	
	20.10.2017 - Purchase	1618		3575	0.0	
	27.10.2017 - Purchase	3615		7190	0.1	
	31.10.2017 - Purchase	361	0.01	7551	0.1	
	03.11.2017 - Purchase	3149		10700	0.1	
	10.11.2017 - Purchase	9969		20669	0.3	
	17.11.2017 - Purchase	4643		25312	0.3	
	24.11.2017 - Sale	(25312)		0	0.0	
	01.12.2017 - Purchase	461		461	0.0	
	08.12.2017 - Sale	(460)	0.01	1	0.0	
	15.12.2017 - Purchase	4880	1	4881	0.0	
	22.12.2017 - Sale	(4881)		0	0.0	
	29.12.2017 - Purchase	8045		8045	0.1	
	05.01.2018 - Sale	(785)		7260	0.0	
	12.01.2018 - Purchase	21455		28715	0.3	
	19.01.2018 - Purchase	686		29401	0.3	
	26.01.2018 - Purchase	13452		42853	0.5	
	02.02.2018 - Sale	(4823)	0.06	38030	0.4	

Sr. No.	Shareholders' Name	-	the beginning of year	Cumulative Shareholding during the year	
		No. of shares	% of total shares of the Company	No. of shares	% of total shares of the Company
	09.02.2018 - Purchase	13439	0.17	51469	6.66
	16.02.2018 - Sale	(803)	0.01	50666	0.66
	23.02.2018 - Purchase	4761	0.06	55427	0.72
	02.03.2018 - Sale	(8569)	0.11	46858	0.61
	09.03.2018 - Purchase	4204	0.05	51062	0.66
	16.03.2018 - Sale	(2036)	0.03	49026	0.63
	23.03.2018 - Purchase	6612	0.09	55638	0.72
	30.03.2018 - Purchase	12541	0.16	68179	0.88
	C. At the end of the year			68179	0.88
14.	Mr. Hiten Ramniklal Shah				
	A. At the beginning of the year	54138	0.86		
	B. Changes during the year		No change du	iring the year	
	C. At the end of the year			54138	0.70
15.	Mr. Haribhai Bhikhabhai Patel				
	A. At the beginning of the year	43500	0.69		
	B. Changes during the year		No change du	iring the year	
	C. At the end of the year			43500	0.56

*As required under Section 124(6) of the Companies Act, 2013 read with Rule 6 of the Investor Education and Protection Fund Authority (Accounting, Audit, Transfer and Refund) Rules, 2016 these shares were transferred to DEMAT Account of the IEPF Authority.

V) Shareholding of Directors and Key Managerial Personnel:

Sr. No	For Each of the Directors and KMP	-	t the beginning of year	Shareholding at the end of the year		
	Name of the Director/KMP	No. of share	% of total shares of the company	No. of shares	% of total shares of the company	
1.	Mr. Vipul Pravinchandra Shah					
Α	At the beginning of the year	8,26,100	13.19			
В	Changes during the year					
	Add: Allotment on 03.01.2018	1,00,000	1.55	9,26,100	11.99	
	upon conversion of warrants					
С	At the end of year			9,26,100	11.99	
2.	Mr. Pravinchandra Babulal Shah					
A	At the beginning of the year	2,47,100	3.94			
В	Changes during the year	No Change during the year				
С	At the end of year			2,47,100	3.20	

V. INDEBTEDNESS:-

Indebtedness of the Company including interest outstanding/accrued but not due for payment

(Amount in Rs.)

Particulars	Secured Loans excluding Deposits	Unsecured Loans	Deposits	Total Indebtedness
Indebtedness at the beginning of the financial year 01.04.2017				
1) Principal Amount	104535821.00	6716861	-	104535821.00
2) Interest due but not paid	-	-	-	-
3) Interest accrued but not due	-	-	-	-
Total of (1+2+3)	104535821.00	6716861	-	104535821.00
Change in Indebtedness during the financial year				
+ Addition	1800338820.00		-	1800338820.00
-Reduction	1716962249.00		-	1716962249.00
Net change	83376571.00		-	83376571.00

Particulars	Secured Loans excluding Deposits	Unsecured Loans	Deposits	Total Indebtedness
Indebtedness at the end of the financial year 31.03.2018				
1) Principal Amount	187912392.00		-	187912392.00
2) Interest due but not paid	-	-	-	-
3) Interest accrued but not due	-	-	-	-
Total of (1+2+3)	187912392.00	-	-	187912392.00

VI. REMUNERATION OF DIRECTORS AND KEY MANAGERIAL PERSONNEL:-

A. Remuneration to Managing Director, Whole-Time Directors and/or Manager:

(Amount in Rs.)

Sr.	Particulars of Remuneration	Name of MD/WTD/M	lanager	Total
No		Mr. Vipul Pravinchandra Shah	Dr. Shiv Nath Sahai	
		Managing Director	Whole-time Director & CFO	
1.	Gross Salary			
	(a) Salary as per provisions contained in section 17(1) of the Income Tax Act	51,60,000	7,60,000	59,20,000
	(b) Value of perquisites u/s 17(2) Income Tax Act, 1961	-	-	-
	(c) Profits in lieu of salary under Section 17(3) Income Tax Act, 1961	-	-	-
2.	Stock Option	-	-	-
3.	Sweat Equity	-	-	-
4.	Commission	-	-	-
	- As % of Profit			
	- Others, specify			
5.	Others, please specify	-	-	-
	Total (A)	51,60,000	7,60,000	59,20,000
	Ceiling as per the Act	Rs. 22.65 Lakhs (10% of Net Profit whichever is higher	of the Company) or Rs.	168 Lakhs,

B. Remuneration of other directors:

(Amount in Rs.)

Sr. No	Particulars of Remuneration		Total			
1	Independent Directors	Mr. Jagdeep Y. Mehta	Mr. Prasannakumar B. Gawde	Mrs. Trupti H. Shah		
	- Fee for attending board committee meetings	. 64,000	89,000	49,000	2,02,000	
	- Commission	-	-	-	-	
	- Others	-	-	-	-	
	Total (1)	64,000	89,000	49,000	2,02,000	
2	Other Non Executive Directors	Mr.				
	 Fee for attending board committee meetings 		-		-	
	- Commission		-			
	- Others		-		-	
	Total (2)	-			-	
	Total (B)= (1+2)	-			2,02,000	
	Total Managerial Remuneration	- 5				
	Overall Ceiling as per the Act	Rs. 22.65 Lakhs (10% of Net Profit of the Company) or Rs. 168 Lakhs, whichever is higher				

C. Remuneration to Key Managerial Personnel Other Than MD/ Manager/ WTD:

Sr. No	Particulars of Remuneration	Name of Key Managerial Personnel	Name of Key Managerial Personnel	Total Amount (in Rs.)	
		Ms. Mitali K. Shah Company Secretary	Ms. Rishika Puri Company Secretary		
1.	Gross Salary				
	(a) Salary as per provisions contained in section 17(1) of the Income Tax Act	60,867	3,40,067	4,00,934	
	(b) Value of perquisites u/s 17(2) Income Tax Act, 1961	-		-	
	(c) Profits in lieu of salary under Section 17(3) Income Tax Act, 1961	-		-	
2.	Stock Option	-		-	
3.	Sweat Equity	-		-	
4.	Commission - As % of Profit - Others, specify	-		-	
5.	Others, please specify	-		-	
	Total (A)	60,867	3,40,067	4,00,934	

VII. PENALTIES/ PUNISHMENT/ COMPOUNDING OF OFFENCES:

Туре	Section of the Companies Act	Brief Description	Details of Penalty/ Punishment/ Compounding fees imposed	Authority [RD/NCLT/ Court]	Appeal made. If any (give details)
A. Company					
Penalty	-	-	-	-	-
Punishment	-	-	-	-	-
Compounding	-	-	-	-	-
B. Directors					
Penalty	-	-	-	-	-
Punishment	-	-	-	-	-
Compounding	-	-	-	-	-
C. Other Officers	s in Default				
Penalty	-	-	-	-	-
Punishment	-	-	-	-	-
Compounding	-	-	-	-	-

For and on behalf of the Board of Directors Vipul Organics Limited

Vipul P. Shah Managing Director DIN: 00181636 Dr. Shiv Nath Sahai Whole-Time Director & CFO DIN: 00332652

Place: Mumbai Date: 14th August, 2018

Annexure II

Form No. MR-3

SECRETARIAL AUDIT REPORT

FOR THE FINANCIAL YEAR ENDED 31st MARCH 2018

[Pursuant to Section 204(1) of the Companies Act, 2013 and

Rule 9 of the Companies (Appointment and Remuneration of Managerial Personnel) Rules, 2014]

To,

The Members,

Vipul Organics Limited

I have conducted the Secretarial Audit of the compliance of applicable statutory provisions and the adherence to good corporate practices by **Vipul Organics Limited** (hereinafter called 'the Company'). The Secretarial Audit was conducted in a manner that provided me a reasonable basis for evaluation of the corporate conducts/statutory compliances and expressing my opinion thereon.

Based on my verification of the Company's books, papers, minute books, forms and returns filed and other records maintained by the Company and also the information provided by the Company, its officers, agents and authorized representatives during the conduct of Secretarial Audit, I hereby report that in my opinion, the Company has, during the audit period covering the financial year ended on 31st March, 2018 ('Audit Period') generally complied with the statutory provisions listed hereunder and also that the Company has proper Board-processes and compliance-mechanism in place to the extent, in the manner and subject to the reporting made hereinafter.

I have examined the books, papers, minute books, forms and returns filed and other records maintained by the Company for the financial year ended on 31st March, 2018 according to the provisions of:

- (i) The Companies Act, 2013 (the Act) and the rules made thereunder;
- (ii) The Securities Contracts (Regulation) Act, 1956 ('SCRA') and the rules made thereunder;
- (iii) The Depositories Act, 1996 and the Regulations and Bye-laws framed thereunder;
- (iv) Foreign Exchange Management Act, 1999 and the rules and regulations made thereunder to the extent of Foreign Direct Investment, Overseas Direct Investment and External Commercial Borrowings; (Not applicable to the Company during the audit period);
- (v) The following Regulations and Guidelines prescribed under the Securities and Exchange Board of India Act, 1992 ('SEBI Act'):
 - (a) The Securities and Exchange Board of India (Substantial Acquisition of Shares and Takeovers) Regulations, 2011;
 - (b) The Securities and Exchange Board of India (Prohibition of Insider Trading) Regulations, 2015;
 - (c) The Securities and Exchange Board of India (Issue of Capital and Disclosure Requirements) Regulations, 2009;
 - (d) The Securities and Exchange Board of India (Share Based Employee Benefits) Regulations, 2014 (Not applicable to the Company during the audit period);
 - (e) The Securities and Exchange Board of India (Issue and Listing of Debt Securities) Regulations, 2008 (Not applicable to the Company during the audit period);
 - (f) The Securities and Exchange Board of India (Registrars to an Issue and Share Transfer Agents) Regulations, 1993 regarding the Companies Act and dealing with client;
 - (g) The Securities and Exchange Board of India (Delisting of Equity Shares) Regulations, 2009 (**Not applicable to the Company during the audit period**);
 - (h) The Securities and Exchange Board of India (Buyback of Securities) Regulations, 1998 (**Not applicable to the Company during the audit period**); and
 - (i) The Securities and Exchange Board of India (Listing Obligations and Disclosure Requirements) Regulations, 2015.
- (vi) As informed and certified by the management, there are no laws that are specifically applicable to the business activities carried on by the Company based on its sector / industry.

I have also examined compliance with the applicable clause/regulations of the following:

(i) Secretarial Standards (SS – 1 and SS – 2) issued by The Institute of Company Secretaries of India

During the period under review the Company has complied with the provisions of the Act, Rules, Regulations, Guidelines, Standards etc. mentioned above, except delay in filling of e-form with the Registrar of Companies.



I further report that

The Board of Directors of the Company is duly constituted with proper balance of Executive Directors, Non-Executive Directors and Independent Directors. The changes in the composition of the Board of Directors that took place during the period under review were carried out in compliance with the provisions of the Act.

Adequate notice are given to all directors to schedule the Board Meetings, agenda and detailed notes on agenda were sent at least seven days in advance, and a system exists for seeking and obtaining further information and clarifications on the agenda items before the meeting and for meaningful participation at the meeting.

All decisions at Board Meetings and Committee Meetings are carried out unanimously as recorded in the minutes of the meetings of the Board of Directors or Committees of the Board, as the case may be.

I further report that there are adequate systems and processes in the Company commensurate with the size and operations of the Company to monitor and ensure compliance with applicable laws, rules, regulations and guidelines.

I further report that during the audit period:

- (a) On 2nd May, 2017 the Board of Directors of the Company, subject to the necessary approval of the Shareholders, Creditors, Securities and Exchange Board of India, Stock Exchange, the National Company Law Tribunal and other competent authorities, approved the Scheme of Amalgamation of Efferchem Private Limited (Transferor Company) with the Company.
- (b) On 5th August, 2017, the Company has issued and allotted 2,00,000 Equity Shares of Rs.10/- each upon conversion of 2,00,000 warrants on preferential basis; and
- (c) On 3rd January, 2018, the Company has issued and allotted 12,60,000 Equity Shares of Rs.10/- each upon conversion of 12,60,000 warrants on preferential basis.

For **M Baldeva Associates** Company Secretaries

Place : Thane Date: 14th August, 2018

CS Manish Baldeva Proprietor M. No. FCS 6180 C. P. No. 11062

This report is to be read with my letter of even date which is annexed as Annexure-I and forms an integral part of this report.

'Annexure l'

To,

The Members,

Vipul Organics Limited

My report of even date is to read along with this letter.

- 1. Maintenance of secretarial records is responsibility of the management of the Company. My responsibility is to express an opinion on these secretarial records based on my audit.
- 2. I have followed the audit practices and processes as were appropriate to obtain reasonable assurance about the correctness of the contents of the secretarial records. The verification was done on test basis to ensure that correct facts are reflected in secretarial records. I believe that the processes and practices, I followed provided a reasonable basis for my opinion.
- 3. I have not verified the correctness and appropriateness of financial records and Book of Accounts of the Company.
- 4. Wherever required, I have obtained the Management representation about the compliance of laws, rules and regulations and happening of events etc.
- 5. The compliance of the provisions of Corporate and other applicable laws, rules, regulation, standards is the responsibility of management. My examination was limited to the verification of procedures on the test basis.
- 6. The Secretarial Audit Report is neither an assurance as to the future viability of the Company nor of the efficiency or effectiveness with which the management has conducted the affairs of the Company.

For **M Baldeva Associates** Company Secretaries

CS Manish Baldeva Proprietor M. No. FCS 6180 C. P. No. 11062

Place : Thane Date: 14th August, 2018



ANNEXURE III

Form AOC-1

(Pursuant to first proviso to sub-section (3) of Section 129 read with Rule 5 of Companies (Accounts) Rules, 2014)

Statement containing salient features of the financial statement of subsidiaries/associate companies/joint ventures

Part "A": Subsidiaries

(Information in respect of each subsidiary to be presented with amounts in Rs. '000)

Sr. No.	Particulars	Details
1.	Name of the subsidiary	Shree Ambika Naturals Private Limited
2.	Reporting period for the subsidiary concerned, if different from the holding company's reporting period.	N.A.
3.	Reporting currency and Exchange rate as on the last date of the relevant Financial year in the case of foreign subsidiaries	
4.	Share capital	10455.000
5.	Reserves & surplus	(2833.346)
6.	Total assets	8955.073
7.	Total Liabilities	(1333.400)
8.	Investments	0
9.	Turnover	8163.030
10.	Profit before taxation	(18.51)
11.	Provision for taxation	218.98
12.	Profit after taxation	(237.49)
13.	Proposed Dividend	0
14.	% of shareholding	56.04% of Equity Shares and 100% of 1.5% Non Cumulative Optionally Convertible Preference Shares

Notes:

1. Names of subsidiaries which are yet to commence operations: N.A.

2. Names of subsidiaries which have been liquidated or sold during the year: N.A.

Part "B": Associates and Joint Ventures

Not Applicable as the Company does not have any Associate and Joint Venture

For and on behalf of the Board of Directors Vipul Organics Limited

Place: Mumbai Date: 14th August, 2018 Vipul P. Shah Managing Director DIN: 00181636 Dr. Shiv Nath Sahai Whole-Time Director & CFO DIN: 00332652



Annexure IV

Details of the ratio of remuneration of each Director to the median employee's remuneration.

(i)	The ratio of the remuneration of each director to the median remuneration of the employees of the company for the financial year :-							
Sr. no.	Name of the Director	Ratio of remuneration to the median remuneration of the employees						
1	Mr.Vipul P. Shah	24.47						
2	Dr. Shiv Nath Sahai	3.56						
(ii)	The percentage increase in remuneration of each director, CFO , CEO, C financial year	company Secretary or Manager, if any, in the						
Sr.	Name of the Director/CFO/Company Secretary	% Increase over last F.Y.						
no.								
1	Mr.Vipul P. Shah	12.00						
2	Dr. Shiv Nath Sahai	14.00						
(iii)	The number of permanent employees on the rolls of the company	62						
(iv)	Average percentile increase already made in the salaries of employees other than the managerial personnel in the last financial year and its comparison with the percentile increase in the managerial remuneration and justification thereof and point out if there are any exceptional circumstances for increase in the managerial remuneration	Average percentile increase in remuneration of employees is 27.91% and managerial personnel is 14.41%.						
	ereby confirmed that the remuneration is as per the remuneration policy rec nittee of the Company and adopted by the company.	ommended by Nomination and Remuneration						

Information as per Rule 5(2) of Chapter XIII, the Companies (Appointment and Remuneration of Managerial Personnel Rules), 2014

(i) Details of top ten employees drawing remuneration pursuant to the provisions of Rule 5(2) of the Companies (Appointment and Remuneration of Managerial Personnel) Rules, 2014

Employees' Name	Designation	Educational Qualifications	Age (In Years)	Experience (In Years)	Date of Employment	Gross Remuneration Paid (p.a.)	Previous Employment & Designation
Mr. Vipul P. Shah	Managing Director	BE. Chem.	52	30	21 st June, 1992	51,60,000	-
Dr. Shiv Nath Sahai	Whole-Time Director & CFO	Ph.D.	73	38	1 st April, 1983	7,60,000	Amar Dyechem as General Manager
Mrs. Mita V. Shah	President	B.Com.	50	9	1 st July, 2013	7,00,000	Ganesh Tiles & Marbles Industries as Executive
Mr. Mihir V. Shah	Vice President	MBA (Pharmaceutical)	26	2	4 th May, 2015	13,90,000	-
Mr. Amit Chavan	Manager – International Marketing	MBA (International Business)	40	19	16 th November, 2015	10,92,400	Navneet Education Ltd. as Senior Business Development Manager

Employees' Name	Designation	Educational Qualifications	Age (In Years)	Experience (In Years)	Date of Employment	Gross Remuneration Paid (p.a.)	Previous Employment & Designation
Ms. Dipti Mehta	General Manager - Procurement	Graduate	56	37	10 th December, 2010	7,30,000	Jayshree Chemicals as Purchase Executive
Mr. Rajesh Prajapati	Senior Production Chemist	B.Sc.	48	22	1 st June, 2014	8,07,333	Bajaj Organics as Lab Chemist
Mr. K.S. Gavle	Production Manager	B.Sc.	65	44	9 th February, 1984	11,40,000	Onsar Chem Pvt. Ltd. as Manager
Mr. Sundeep Asaldekar	General Manager - Operations	Mechanical Engineering	46	28	7 th November, 2016	6,11,567	Dextra Group as Deputy General Manager
Mr. Bharat G. Patel	Production Chemist	B.Sc.	59	34	1 st September, 2012	6,10,000	BB Chemicals as Production Chemist

Notes:

1. All appointments are permanent except Executive Directors, whose appointments are contractual and terminable by notice on either side.

- 2. Remuneration includes salary, various allowances, contribution to Provident Fund and taxable value of perks.
- 3. (i) Mrs. Mita V. Shah is the wife of Mr. Vipul P. Shah, Managing Director of the Company
 - (ii) Mr. Mihir V. Shah is the son of Mr. Vipul P. Shah, Managing Director of the Company
 - (iii) None of the employees of the Company was drawing remuneration of Rs. 8,50,000/- p.m. or Rs. 1,02,00,000/- p.a. or more during the year.

For and on behalf of the Board of Directors Vipul Organics Limited

Place: Mumbai Date: 14th August, 2018 Vipul P. Shah Managing Director DIN: 00181636 Dr. Shiv Nath Sahai Whole-Time Director & CFO DIN: 00332652



Annexure V

Details of Conservation of energy, technology absorption, foreign exchange earnings and outgo

Α	Cor	servation of energy				
	(i) (ii)	the steps taken or impact on conservation of energy the steps taken by the company for utilising alternative	conservation and has kept	cious about the energy constant supervision so as		
	(iii)	sources of energy the capital investment on energy conservation equipments	are also regularly checked. wherever possible, shall try is found defective by upto even generating sets are p started using diesel oil since a) Your Company took the electricity consun increase. Resources optimum capacity there stress on the environme	many initiatives to reduce nption through productivity are being utilized to their by placing the least possible ent. used on productivity so that		
В	Тес	hnology absorption	The Company has not acquired any foreign technology so far as the technical know-how is concerned. The			
	(i)	the efforts made towards technology absorption		any's activities is available		
	(ii)	the benefits derived like product improvement, cost reduction, product development or import substitution	easily in India. The question of absorption and adaptation does not arise.			
	(iii)	 in case of imported technology (imported during the last 3 years reckoned from the beginning of the financial year): (a) the details of technology imported; (b) the year of import; (c) whether the technology been fully absorbed; (d) if not fully absorbed, areas where absorption has not taken place, and the reasons thereof; and 	out Research and Develo has been using so far the manufacturing Dyes and C laboratory is in function for q	te division as such of carrying pment since the Company e standardized methods of hemicals. However, a small uality control. The Company y expenditure on Research e year under review.		
	(iv)	the expenditure incurred on Research and Development				
С	For	eign exchange earnings and outgo	2017-18 (Rs. in Lakh)	2016-17 (Rs. in Lakh)		
	(i)	The foreign exchange outgo (actual outflows)	134.99	647.39		
	(ii)	The foreign exchange earned (actual inflows)	6367.62	4583.73		

For and on behalf of the Board of Directors Vipul Organics Limited

Place: Mumbai Date: 14th August, 2018 Vipul P. Shah Managing Director DIN: 00181636 Dr. Shiv Nath Sahai Whole-Time Director & CFO DIN: 00332652



MANAGEMENT DISCUSSION AND ANALYSIS

INDUSTRY STRUCTURE AND DEVELOPMENTS

Global Pigment demand:

Pigment industry has been showing signs of growth in recent years. In 2017, it was projected to reach USD 30.45 billion globally. Due to big demand from its industrial coating, pigment market will surpass USD 19 billion in the next 4-5 years (2018-2023).

Pigment industry, like other chemical related industries, has been tremendously influenced by changing consumer trends, environmental regulations, political factors and new technologies. These changes have presented both, challenges and opportunities for future innovation.

Global Pigment market has experienced unprecedented cost increases in key raw materials. This has impacted at all stages of pigment supply chain, from basic chemicals and specialty raw materials.

A huge factor is general lack of raw material availability due to stronger enforcement of environmental and safety regulations globally. Small and medium scale manufacturers of dyes and pigments have started following these trends.

Chinese government imposed closure and production limitations in order to reduce effluent and emissions generated by the chemical industry. This has resulted into a limited availability of pigment intermediates, resulting in price escalations. Pigment pricing is unstable due to poor availability of many raw materials and Chinese Economy is slowing down.

Asia Pacific was the largest regional pigment market so far and is anticipated to maintain global share upto 2024 as the demand for organic pigment is rising around 10% p.a.

Dyes-Industry:

Textile dyes market is projected to grow at a CAGR of 6-7% from 2018-23.

These dyes are projected to grow from USD 7.35 billion to USD 9.85 billion between 2018-2023.

The growing demand for textile dyes for various fibres eg. Cotton, viscose, polyester, nylon etc is expected to fuel the growth of dyestuffs in the market.

Stringent environmental regulations may retard the growth for the above period (2018-23). The King cotton is the fastest growing fibre – type segment for textiles dyes.

Market demand for the Dye & Dye Intermediates is expected to grow at CAGR 5-6% to 150,000 tonnes p.a., contribution is reported as 60-70% from unorganized sector and remaining from the organized sector, but unorganized sector feeds the high cost of operations for meeting the Industry requirement of Pollution Controlled Parameters. ZLD (Zero Liquid Discharge) is the latest requirement of National Green Tribunal in sanctioning the Environmental Clearance. With changing international strategy, Indian industry is to reduce imports of intermediates. With slowdown in China due to regulatory environment issues, we need to rework at intermediate strategies to ease supplies and control costs of intermediates which are more critical for pigment industry.

QUALITY CONCERN: Stringent norms for compliance and toxicological criteria have to be fulfilled as heavy metals, which are reported carcinogenic in nature, are no longer allowed to be used as they have a direct contact with the consumer.

ENVIRONMENTAL NORMS: Earlier the norms for environment were very much relaxed as the main focus was on Acidic base of effluent. Over the years there has been a change for the other norms like COD/BOD, heavy metals, Ammonical Nitrogen etc. and these norms are to be controlled judiciously. Industry has to rely on CETP for effluent treatment.

Textile Industry is the biggest consumer of Dyestuffs and expected to grow 6% to 7% annually, whereas Leather and Ink Industry's forecast is 5% to 6% per annum. One of the main reasons for increase of Dyes production in India is due to stringent pollution controls which have been adopted by developed countries.

BUSINESS OF THE COMPANY

The Company is a globally renowned player in Dyes & Pigment Industry. The Company is manufacturing Dyestuffs for Textiles, Leather & Paper Industries. Company is also producing Organic Azo Pigments. The production facilities are presently at Palgharand Ambarnath, Maharashtra.

FUTURE OUTLOOK AND OPPORTUNITIES

The Company is having an integral facility with the manufacturing of Intermediates for Dyestuffs & Pigments.Almost the entire capacity of Intermediates is utilized in active consumption for Pigment manufacturing.

The organic pigments market is expected to witness growth on account of its use in various end-use industries, including printing inks, paints and coatings, plastics, rubber and textiles. Urbanization, coupled with rise in infrastructure spending, is likely to boost the paints market which, in turn, is anticipated to fuel the organic pigments market over the forecast period. Furthermore, use of organic pigments as colorants in textile and plastic industries is expected to contribute to growth. Moreover, rising demand for value added, high-quality organic pigments in the cosmetic industry is likely to drive growth in the next few years.

Although the organic pigment market has reached maturity in North America and Europe, the market is anticipated to receive a boost as major companies are aiming at designing and developing products in sync with continuously changing requirements for evolving technologies. However, volatility in raw material prices is likely to be a major constraint in the growth of the organic pigment market. Numerous North American and European organic pigment manufacturers have been shifting their manufacturing bases to low-cost countries in Asia Pacific on account of absence of stringent environmental compliance issues and lower production costs at the latter locations.



GROWTHINPAINTS&COATINGSANDTEXTILESISEXPECTEDTODRIVEGROWTHOFINDIANCOLORANTMARKET:

With the upcoming manufacturing plant at Tarapur, Company shall have six times the present capacity of Pigments. Orders for most of the equipments have been placed and machineries have started coming to the factory. Civil work has almost been completed and erection of machinery has commenced. We are quite hopeful to commence operation in the last quarter of 2018. An Industrial land is also acquired at Dahej-Gujarat for the second phase of expansion wherein with the implementation of the production, the Company shall have a very strong position as a top 5 Pigment producer of India.

Since most of the Intermediates required in the manufacturing of Dyestuffs & Pigments are produced in-house and with increased capacity we have anticipated significant growth in terms of the financials of the Company.

We are also interacting with certain International players from the world's top 50 Paint Companies and Ink Companies to provide them with specialized Pigments & Dyestuffs on a long term basis. Presently Company has exports in more than 48 Countries. New markets have been developed with the Countries in Latin America and Africa.

The Company is also increasing its presence on pan India basis. Distributors & Dealers are appointed in key areas of Printing Inks & Paint Industries. The Company is also working with the Printing Ink Manufacturing Company, owned by the Government of India, manufacturing Inks for currency notes. We are positive that the Company will continue to deliver profitable growth, led by increased capacity utilization, increased contribution of value-added products and higher demand in the market place.

SEGMENT WISE OR PRODUCT WISE PERFORMANCE

The Company operates in one segment i.e. Dyestuff, Organic Pigments and Organic Intermediates.

RISKS, CONCERNS AND THREATS

Stringent regulations are enforced to minimize the adverse effect of emissions from Pigment on Health & environment, from which the Industry has to come out suitably.

We face competitive pressures, including competition from Chinese manufacturers who have installed large plants for Pigments. We compete in the areas of quality, technical competence, backward integration, logistics facilities, after-sales service and customer relationship. Changing competitive environment may impact our business and future prospects. Additionally, due to internal and external competition, the margin of profits in the Dyes industries is rapidly being squeezed. The consequence is that there is low expenditure incurred for R&D. We continue to work on cost optimization across our new projects to improve efficiencies and optimize and utilize recourses, yielding long term results.

Fluctuating and volatile prices of key raw materials, including Naphthalene derivatives, coupled with an increasingly stringent regulatory environment, are critical challenges to the growth of this industry. Since we derive a significant portion of our business from exports, volatility of the Rupees vis-à-vis the Dollar and the Euro may affect our realizations.

INTERNAL CONTROL SYSTEMS AND THEIR ADEQUACY

Management team available especially for the Company's production activities is highly skilled and experienced, that at every stage of production, from availability of quality of raw materials till the outcome of production as per ISO 9001:2015, they provide their expertise to such an extent that the Company's products have achieved their due importance in the local and international markets and consistently maintained the superior quality.

Systems of internal controls adopted by the management team are adequate to ensure that all the assets are guarded and protected against loss from unauthorized and unethical use of such assets. Whenever the assets are disposed off, the transaction cannot go without authorization.

FINANCIALS & OPERATIONAL PERFORMANCE

Aggressive growth and focus on export, R&D, marketing alliances, upgradation of manufacturing facility, contract manufacturing have established new markets, new areas, environmental consciousness, cost reduction, etc. to achieve new global standards. Reactives & Dispersed Dyes have been most in demand due to Cotton & Polyester Dyeing/ Printing Industry. With GST implementation, Industry is going to be benefitted. This will provide the competitiveness of Indian goods and services in the International market and give boost to Indian exports. The uniformity in tax rates and procedures across the country will also go a long way in reducing compliance cost.

HUMAN RESOURCE MANAGEMENT

The Company considers its committed and talented workforce as partners in growth and our most critical assets to drive sustainable performance and develop competitive advantage. Our employees have played a significant role and enabled the Company to deliver superior performance year after year. In line with its business imperatives, the emphasis has been given to recruit the best talent and nurture, motivate and empower them. As at 31st March, 2018, the Company has strength of 62 permanent employees.

CAUTIONARY STATEMENT

Any statement made in this Management Discussions and Analysis describing the Company's objectives, projections, estimates, expectations or predictions are forward-looking statements within the meaning of applicable securities laws and regulations. Actual results could differ materially from those expressed or implied. Important factors that might make the difference to the Company's operations include availability of materials and prices, cyclical demand and pricing in the Company's principal markets, changes in the Government regulations, taxation and commitments for market development in India and abroad.



REPORT ON CORPORATE GOVERNANCE

Report on Corporate Governance pursuant to Schedule V of SEBI (Listing Obligations and Disclosure Requirements) Regulations, 2015 for the financial year 2017-18.

A. COMPANY'S PHILOSOPHY ON CORPORATE GOVERNANCE

Corporate Governance is concerned with holding the balance between economic and social goals and between individual and societal goals. At Vipul Organics Limited, we believe that profitability must go hand in hand with a sense of responsibility towards the stakeholders.

The Company endeavors towards creating long-term value for all its stakeholders while focusing on the core principles of accountability, transparency, integrity, environment and regulatory compliances.

The Company confirms compliance with various provisions relating to Corporate Governance stipulated in SEBI (Listing Obligations and Disclosure Requirements) Regulations, 2015 which shall be further elaborated in this Report.

The Company firmly believes in maintaining high standards of quality and ethical conduct in its operations.

B. BOARD OF DIRECTORS

1. Composition:

The Board of Directors provides strategic direction and thrust to the operations of the Company. As on 31st March, 2018, the Board comprised of directors. Out of these, two directors are Executive Directors out of which one is a Promoter, three are Non–Executive Independent Directors.

Late Shri. Pravinchandra B. Shah occupied the position of the Chairman of the Company till his unfortunate demise on 13th February, 2018. He was a Non-Executive & Non-Independent Director.

The Company complies with the norms prescribed under the SEBI (Listing Obligations and Disclosure Requirements) Regulations, 2015 as amended from time to time for constitution of the Board of Directors.

2. Board Procedure:

The agenda is prepared in consultation with the Chairman /Managing Director of the Company and the Chairman of the other Committees. The agenda for the meetings of the Board and its Committees, together with the relevant supporting documents is circulated well in advance before the meeting.

Matters discussed at Board Meetings generally relate to Company's business operations, periodical quarterly results, review of the reports of the Audit Committee, other committees and compliance with their recommendations, suggestions, non-compliance with any regulatory requirements, if any and status of complaints, statutory or listing requirements etc.

3. Attendance at the meetings:

During the year under review, the Board of Directors met ten (10) times on 2nd May, 2017, 22nd May, 2017, 29th May, 2017, 19th June, 2017, 14th July, 2017, 5th August, 2017, 14th September, 2017, 14th December, 2017, 3rd January, 2018 and 14th February, 2018. As stipulated, the gap between two meetings did not exceed 120 days.

Details of the composition and category of Directors, their attendance at each Board meeting held during the financial year 2017-18 and at the last Annual General Meeting, their directorships in other companies and Membership/ Chairmanship in Committees are as follows:

Director	Category	No. of Board Meetings Attended		Attendance at last AGM held on 29 th September,	No. of directorship held in	Committee position in other Companies	
		Held	Attended	2017	other public companies	Chairman	Member
Late Shri Pravinchandra B. Shah (upto 13 th February, 2018)	Promoter, Chairman & Non-Executive	9	9	Present	-	-	-
Mr. Vipul P. Shah	Promoter & Managing Director	10	9	Present	1	-	-
Dr. Shiv Nath Sahai	Whole-Time Director& CFO	10	10	Present	1	-	-
Mr. Jagdeep Y. Mehta	Independent Director	10	8	Absent	-	-	-
Mr. Prasannakumar B. Gawde	Independent Director	10	10	Present	-	-	-
Mrs. Trupti H. Shah	Independent Director	10	8	Present	-	-	-



Note:

a) Directorships in respect of private limited companies, Section 8 companies and foreign companies have not been included.

ANNUAL 2017-18

- b) Position in Audit Committee and Stakeholders' Relationship Committee is considered for the purpose.
- c) None of the Directors hold directorships in more than 10 public limited companies, membership in more than 10 committees and chairmanship in more than 5 committees.
- d) No director is related to any other Director on the Board, except Late Shri Pravinchandra B. Shah and Mr. Vipul P. Shah, who were father and son respectively.
- e) None of non-executive directors hold any shares / convertible securities in the Company.

4. Directors' familiarization programme:

The Company undertakes and makes necessary provision for an appropriate induction programme for new directors and ongoing training for existing directors. The new directors are introduced to the Company culture through appropriate training programmes. Such kind of training programmes help develop relationship of the Directors with the Company and familiarizes them with Company processes. The management provides such information and training either at the meeting of the Board of Directors or otherwise.

The induction process is designed to:

- Build an understanding of the Company processes; and
- Fully equip Directors to perform their role on the Board effectively

Upon appointment, Directors receive Letter of Appointment setting out in detail, the terms of appointment, duties, responsibilities and expected time commitments. The details of Director's induction and familiarization are available on the Company's website at <u>http://vipulorganics.com/policies.htm.</u>

5. Separate Meeting of Independent Directors:

As stipulated in the Code for Independent Directors under Schedule IV of the Companies Act, 2013 and Regulation 25(3) of SEBI (Listing Obligations and Disclosure Requirements) Regulations, 2015, a separate meeting of the Independent Directors of the Company was held on 14th February, 2018 to review the performance of Non-Independent Directors and the Board as a whole and also the flow of information between the Board and the Management of the Company.

6. Agenda:

All the meetings are conducted as per well designed and structured agenda. All the agenda items are backed by necessary supporting information and documents (except for the critical price sensitive information, which is circulated in the meeting) to enable the Board to take informed decisions. Agenda also includes minutes of the last meetings of all the Board and committees for the information of the Board. Agenda papers are circulated seven days prior to the Board Meetings. In addition, for any business exigencies, the resolutions are passed by circulation and later placed in the next meeting.

7. Code of Conduct:

The Board of Directors has laid down a Code of Conduct for Business and Ethics (the Code) for all the Board members and all the employees in the management grade of the Company. The Code covers things the Company's commitment to honest and ethical personal conduct, fair competition, corporate social responsibility, sustainable environment, health and safety, transparency and compliance of laws and regulations etc. All the Board Members and Senior Management Personnel have confirmed compliance with the code. A declaration by Mr. Vipul P. Shah, Managing Director of the Company affirming the compliance of the same in respect of the financial year ended on31st March, 2018 by the members of the Board and Senior Management Personnel, as applicable to them, is also annexed to this Annual Report.

As per SEBI (Prohibition of Insider Trading) Regulations, 2015, the Company has adopted a Code of Conduct for prevention of insider trading. All the Directors, employees at Senior Management level and other employees who could have access to the unpublished price sensitive information of the Company are governed by this code. The trading window is closed during the time of declaration of results and occurrence of any material events as per the code. The said code can be accessed on the website of the Company at http://vipulorganics.com/policies.htm.

C. COMMITTEES OF THE BOARD

1. Audit Committee

The Audit Committee's composition meets with the requirements of Regulations 18 of the SEBI (Listing Obligations and Disclosure Requirements) Regulations, 2015 and Section 177 of the Companies Act, 2013 read with Rule 6 of the Companies (Meetings of the Board and its Powers) Rules, 2014.

All Members of the Committee are financially literate and have financial management expertise.



1.1. Terms of reference:

The terms of reference of the Committee are wide. Besides having access to all the required information from the Company, the Committee acts as a link between the Statutory and Internal Auditors and the Board of Directors of the Company. The brief description fterms of reference is as follows:

- Reviewing the performance of the Company as reflected in the financial statements, as also compliance with accounting policies and practices, regulatory requirements concerning the said financial statements;
- Overseeing the Company's financial reporting process and the disclosure of its financial information to ensure that the financial statement is correct, sufficient and credible;
- Recommending the appointment/re-appointment/removal of Statutory Auditors, fixation of audit fees and also approval of payments for any other services;
- Review with management the quarterly/half yearly/yearly financial statements with the primary focus on accounting policies and practices, compliances with accounting standards and with the stock exchange and legal requirements concerning the financial statements;
- Reviewing with management, Statutory and Internal Auditors adequacy of the Internal Control Systems in the Company;
- Discussing with Internal and Statutory Auditors of any significant findings and follow-up thereon and reviewing the reports furnished by them;
- · Reviewing the Company's financial and risk management policies;
- · Compliance with the Stock Exchanges and legal requirements concerning financial statements; and
- Carrying out such other functions as may be specifically referred to the Committee by the Board of Directors and/ or Committee of Directors of the Company.

1.2. Composition of Committee:

As on 31st March, 2018, the Committee comprised of two Independent Directors and one Executive Director having financial background and knowledge in the areas of business of the Company. The Committee comprised of Mr. Prasannakumar B. Gawde as the Chairman of the Committee and Mr. Jagdeep Y. Mehta and Mr. Vipul P. Shah as its members.

The Company Secretary acts as the Secretary to the Committee.

1.3. Meeting and attendance during the year:

During the year under review, 6 (six) meetings of the Audit Committee were held on 2nd May, 2017, 29th May, 2017, 5th August, 2017, 14th September, 2017, 14th December, 2017 and 14th February, 2018.

The composition of the Committee and the number of meetings attended by each member during the year ended 31st March, 2018 is as under:

Name of the Member	Designation	No. of Meetings held	No. of Meetings attended
Mr. Prasannakumar B. Gawde	Chairman	6	6
Mr. Jagdeep Y. Mehta	Member	6	5
Mr. Vipul P. Shah	Member	6	5

2. Nomination and Remuneration Committee:

The Nomination and Remuneration Committee recommends the remuneration payable to Executive Directors and other senior employees of the Company. The Company pays sitting fees to Independent Directors for attending Board meetings and Committee meetings.

The Committee's composition meets with the requirements of Regulations 19 of the SEBI (Listing Obligations and Disclosure Requirements) Regulations, 2015 and Section 178 of the Companies Act, 2013 read with Rule 6 of the Companies (Meetings of the Board and its Powers) Rules, 2014.

2.1. Terms of reference:

The broad terms of reference of the Nomination and Remuneration Committee, inter-alia, are:

- i) To formulate a criteria for determining qualifications, positive attributes and independence of a Director;
- ii) Formulate criteria for evaluation of Independent Directors and the Board;
- iii) Identify persons who are qualified to become Directors and who may be appointed in Senior Management in accordance with the criteria laid down in the Company's policy;
- iv) To carry out evaluation of every Director's performance;
- v) To recommend to the Board the appointment and removal of Directors and Senior Management;



- vi) To recommend to the Board policy relating to remuneration of Directors, Key Managerial Personnel and Senior Management;
- vii) Ensure that level and composition of remuneration is reasonable and sufficient, relationship of remuneration to performance is clear and meets appropriate performance benchmarks;
- viii) To devise a policy on Board diversity;
- ix) To carry out any other function as is mandated by the Board from time to time and/or enforced by any statutory notification, amendment or modification, as may be applicable.

2.2. Composition:

As on 31st March, 2018, the Nomination and Remuneration Committee comprised of Mr. Prasannakumar B. Gawde as the Chairman of the Committee and Mr. Jagdeep Y. Mehta and Mrs. Trupti H. Shah as its members.

The Company Secretary actsas the Secretary to the Committee.

2.3. Meetings and attendance details:

During the year under review, the Nomination and Remuneration Committee met 3 (three) times on 22nd May, 2017, 29th May, 2017 and 5th August, 2017.

The composition of the Committee and number of meetings attended by each member during the year ended 31st March, 2018 is as under:

Name of the Member	Designation	No. of Meetings held	No. of Meetings attended
Mr. Prasannakumar B. Gawde	Chairman	3	3
Mr. Jagdeep Y. Mehta	Member	3	3
Mrs. Trupti H. Shah	Member	3	3

2.4. Performance Evaluation Criteria for Independent Directors:

Pursuant to the provisions of Section 178 (2) Companies Act, 2013 and Regulation 17 (10) of the SEBI (Listing Obligations and Disclosure Requirements) Regulations, 2015, the Board of Directors of the Company has evaluated the performance of each Independent Director. The questionnaires are prepared considering the business of the Company. The evaluation framework for assessing the performance of Independent Directors comprises of the following key areas:

- 1. Attendance at Board and Committee Meetings;
- 2. Quality of contribution to Board deliberations;
- 3. Strategic perspectives or inputs regarding future growth of the Company and its performances; and
- 4. Providing perspectives and feedback going beyond information provided by the management.

3. Stakeholders' Relationship Committee:

The Stakeholders' Relationship Committee is empowered to oversee the redressal of investors' complaints pertaining to share transfers, non-receipt of annual reports, dividend payments, issue of duplicate certificates, transfer/transmission / demat / remat of shares and other miscellaneous complaints. This Committee is responsible for the satisfactory redressal of investors' complaints and recommends measures for overall improvement in the quality of investor services.

The Committee's composition meets with the requirements of Regulations 20 of the SEBI (Listing Obligations and Disclosure Requirements) Regulations, 2015 and Section 178 of the Companies Act, 2013 read with Rule 6 of the Companies (Meetings of the Board and its Powers) Rules, 2014.

During the year under review, the Stakeholders' Relationship Committee met 4 (four) times on 29th May, 2017, 14th December, 2017 and 5th February, 2018.

Composition and attendance:

Name of the Member	Designation	No. of Meetings held	No. of Meetings attended
Late Shri Pravinchandra B. Shah (upon 13 th February, 2018)	Chairman	4	4
Mr. Vipul P. Shah	Member	4	4
Mr. Prasannakumar B. Gawde	Member	4	4

Ms. Rishika Puri, Company Secretary and Compliance Officer of the Company acted as the Secretary to the Committee. **Status of Investor complaints**:

At the beginning of the year	Received during the year	Resolved during the year	Pending
1	4	5	0



Name and Address of the Compliance Officer:

Ms. Mitali Shah, Company Secretary and Compliance Officer (upto 22nd May, 2017)

Ms. Rishika Puri, Company Secretary and Compliance Officer (w.e.f. 22nd May, 2017)

E-mail	:	<u>companysecretary@vipulorganics.com</u>
Phone No.	:	022-66139999
Fax Number	:	+91-22-66139977
Postal Address	:	102, Andheri Industrial Estate, Off Veera De

ddress : 102, Andheri Industrial Estate, Off Veera Desai Road, Andheri (West), Mumbai. 400053.

D. REMUNERATION OF DIRECTORS

- 1.1 The Non-Executive Directors had no pecuniary relationship or transactions with the Company during the year 2017-18.
- 1.2 The Non-Executive Directors shall be entitled to receive remuneration by way of sitting fees, reimbursement of expenses for participation in the Board/Committee Meetings. A Non-Executive Director shall be entitled to receive sitting fees for each meeting of the Board or Committee of the Board attended by him of such sum as may be approved by the Board of Directors within the overall limits prescribed under the Companies Act, 2013 and the Companies (Appointment and Remuneration of Managerial Personnel) Rules, 2014.

The Independent Directors of the Company shall not be entitled to participate in Stock Option Scheme of the Company, if any, introduced by the Company.

1.3 Details of remuneration and sitting fees paid to the Directors:

Details of remuneration/sitting fees paid during the year 2017-18 and number of shares held as on 31st March, 2018 by the Directors of the Company are as follows:

(Amount in Rs.)

Name of the Directors	Salary & Perquisites	Performance/ Incentive/ Bonus	Commission	Sitting Fees	Total	No. of Shares held
Late Shri Pravinchandra B. Shah	-	-	-	-	-	2,47,100
Mr. Vipul P. Shah	51,60,000	-	-	-	51,60,000	9,26,100
Dr. Shiv Nath Sahai	7,60,000	-	-	-	7,60,000	-
Mr. Jagdeep Y. Mehta	-	-	-	64,000	64,000	-
Mr. Prasannakumar B. Gawde	-	-	-	89,000	89,000	-
Mrs. Trupti H. Shah	-	-	-	49,000	49,000	-

1. Presently, the Company does not have any scheme to grant stock options either to the Executive Directors or employees.

2. No remuneration/compensation is paid to Non-Executive Directors.

E. GENERAL BODY MEETINGS

1.1. Details of the date, time location of the last three Annual/ExtraOrdinary General Meetings are given below:

Financial Year	Date	Time	Venue
2016-17	29 th September, 2017	3.30 p.m.	Hotel Karl Residency, 36, Lallubhai Park Road, Andheri (West), Mumbai – 400 058.
2015-16	26 th August, 2016	3.30 p.m.	The International by Tunga, B/11, MIDC Central Road, MIDC, Andheri (East), Mumbai-400093.
	13 th June, 2016 (Extra Ordinary General Meeting)	9.30 a.m.	102, Andheri Industrial Estate, Off Veera Desai Road, Andheri (West), Mumbai- 400053.
2014-15	30 th September, 2015	3.30 p.m.	Hotel Karl Residency, 36, Lallubhai Park Road, Andheri (West), Mumbai – 400 058.

1.2. Special Resolutions passed in last three Annual/Extra Ordinary General Meetings:

Date of Meetings	Particulars of Special Resolution
29 th September, 2017	 Re-appointment of Dr. Shiv Nath Sahai as Whole-Time Director and Chief Financial Officer of the Company w.e.f. 1st October, 2017 to 30th September, 2018.
	 Revision in remuneration payable to Dr. Shiv Nath Sahai, Whole-Time Director and CFO w.e.f. 1st July, 2017 for the remaining period of his tenure.
	 Revision in the remuneration payable to Mr. Vipul P. Shah, Managing Director of the Company w.e.f. 1st July, 2017 for the remaining period of his tenure.
	 Approval for increase in borrowing powers of the company.
	5) To authorize the Board of Directors of the company to create charge on the assets of the company.
26 th August, 2016	 Reappointment of Dr. Shiv Nath Sahai as Whole-Time Director (designated as Whole-Time Director and CFO) of the Company w.e.f. 1st April, 2016 till 2nd May, 2016.
	 Re-appointment of Dr. Shiv Nath Sahai as Whole-Time Director (re-designated as Whole-Time Director and CFO) of the Company w.e.f. 1st October, 2016 to 30th September, 2017.
	 Reappointment of Mr. Vipul P. Shah as the Managing Director of the Company from 15th June, 2016 till 14th June, 2019.
	4) Approval of agreements for purchase/sale of goods and providing/availing services, etc entered into with related parties.
13 th June, 2016 (Extra Ordinary General Meeting)	 Issue and allotment of 27,00,000 Warrants convertible into even number of Equity Shares of Rs. 10/- each of the Company at a price of Rs.40/- (including premium of Rs.30/-) each on Preferential basis.
() () () () () () () () () ()	 Alteration of Capital Clause V of the Memorandum of Association of the Company.
	3) Alteration of Article No. 3 of the Articles of Association of the Company.
	 Change of name of the Company from 'Vipul Dyechem Limited' to 'Vipul Organics Limited'.
30 th September, 2015	 Revision in remuneration payable to Mr. Vipul P. Shah, Managing Director w.e.f. 1st April, 2015 for the remaining period of his tenure.
	 Re-appointment of Dr. Shiv Nath Sahai as Whole-Time Director (re-designated as Whole-Time Director and CFO) of the Company w.e.f. 1st April, 2015 till 31st March, 2016.

During the year 2017-18, there was no special resolution passed through postal ballot process. None of the businesses proposed to be transacted in the ensuing Annual General Meeting require passing a Special Resolution through Postal Ballot.

F. MEANS OF COMMUNICATION

1.1 The Company has published quarterly/half yearly /Annual results as per details mentioned below:

Newspapers	Date of Board Meeting	Date of Publishing
Business Standard (English)	29 th May,2017	31 st May, 2017
Mumbai Lakshadweep (Marathi)	14 th September,2017	16 th September, 2017
	14 th December,2017	16 th December, 2017
	14 th February,2018	16 th February,2018

Website: The Company's website (<u>www.vipulorganics.com</u>) contains a separate section 'Investor Relations' where shareholders' information is available. The Company's Annual Report is also available on the Company's website on <u>www.vipulorganics.com</u>.

During the year, the Company has not made any presentation to Institutional Investors and Analysts. All Corporate Announcements made to Stock Exchanges during the year 2017-18 are available on the website of the Company.

G. GENERAL INFORMATION FOR SHAREHOLDERS

1.1 Annual General Meeting for the financial year 2017-18:

Day	:	Thursday
Date	:	27 th September, 2018
Time	:	4.00 p.m.
Venue	:	Svenska Design Hotel, Off Link Road, Next to Laxmi Industrial Estate, Sab TV Road, Andheri (West), Mumbai - 400053



1.2 Financial Year:1stApril to 31stMarch

Dividend Payment Date: Credit/ Dispatch between 8th October, 2018 and 12th October, 2018

1.3 Listing on Stock Exchanges:

BSE Limited

Phiroze Jeejeebhoy Towers, Dalal Street, Mumbai- 400001.

The Ahmedabad Stock Exchange Limited*

*Applied for de-listing

- 1.4 Listing Fees: The Company has paid the necessary listing fees of the BSE Limited for the year 2018-19.
- **1.5 Stock Code:** BSE: 530627
- 1.6 ISIN for NSDL & CDSL: INE834D01018

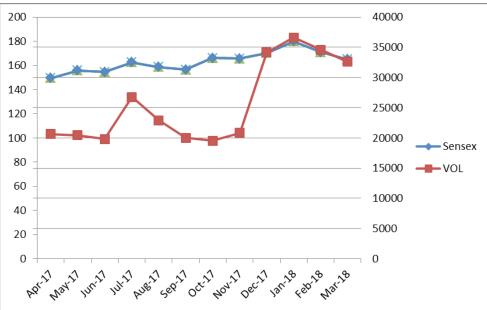
1.7 Stock Market Price Data and comparison with BSE Sensex:

The monthly high and low quotations of shares traded on the BSE Limited during each month in last financial year are as follows:

Month	Company's Share	es price at BSE*	BSE Sense	ex (Points)
	High (Rs.)	Low (Rs.)	High	Low
April, 2017	111.95	87.50	30,184.22	29,241.48
May, 2017	120.00	85.00	31,255.28	29,804.12
June, 2017	107.95	90.00	31,522.87	30,680.66
July, 2017	151.00	97.00	32,672.66	31,017.11
August, 2017	136.00	113.10	32,686.48	31,128.02
September, 2017	125.00	96.10	32,524.11	31,081.83
October, 2017	111.00	93.00	33,340.17	31,440.48
November, 2017	114.95	94.55	33,865.95	32,683.59
December, 2017	175.95	101.00	34,137.97	32,565.16
January, 2018	201.95	167.00	36,443.98	33,703.37
February, 2018	192.30	167.00	36,256.83	33,482.81
March, 2018	177.05	159.10	34,278.63	32,843.84

* Source: <u>www.bseindia.com</u>

1.8 Performance of Vipul Organics Limited share price in comparison to BSE Sensex (Based on closing Price) for the financial year ended 31st March, 2018:





1.9 Trading of Securities: The securities of the Company were not suspended from trading during the year 2017-18.

1.10 Registrar and Share Transfer Agents: Bigshare Services Pvt. Ltd. Unit: Vipul Organics Limited

Bigshare Services Pvt. Ltd.

1st Floor, Bharat Tin Works Building, Opp. Vasant Oasis Apartments (Next To Keys Hotel), Marol Maroshi Road, Andheri (East), Mumbai 400059 *Tel No.:*+91-22-62638200

Fax No.:+91-22-62638299

Email ID: info@bigshareonline.com

1.11 Share Transfer System:

All shares sent for transfer in physical form are registered by the Company's Registrar and Share Transfer Agents within a maximum period of 15 days of the lodgment, except in some cases, if the documents are found in order. Shares under objection are returned within two weeks. All requests for dematerialization of shares are promptly processed and confirmation is given to the respective depositories i.e. National Securities Depository Limited (NSDL) and Central Depository Services (India) Limited (CSDL) within 21 days.

Slab of Shares	Holding (in Rs.)	Shareholders	Percentage of	Amount	Percentage of
From	То		Shareholders (%)	(Rs.)	Shareholding (%)
1	5000	2162	86.3763	3101460	4.0151
5001	10000	130	5.1938	1109230	1.4360
10001	20000	61	2.4371	963440	1.2473
20001	30000	31	1.2385	829200	1.0735
30001	40000	12	0.4794	427430	0.5533
40001	50000	19	0.7591	883370	1.1436
50001	100000	27	1.0787	2040650	2.6418
100001	99999999999	61	2.4371	67890220	87.8895
TO	TAL	2503	100.00	77245000	100.00

1.12 The Distribution of Shareholding as at 31st March, 2018:

1.13 Dematerialization of shares and liquidity:

As on 31st March, 2018 about 96.45% of the Company's Equity Shares have been dematerialized. The Equity Shares of the Company are actively traded on the BSE Ltd., Mumbai.

1.14 Convertible instruments:

On 6th July, 2016, the Company issued and allotted 22,50,000 warrants convertible into even number of Equity Shares of Rs. 10/- each on preferential basis to the promoters and others.

During the year 2017-18, the Company issued and allotted 14,60,000 fully paid Equity Shares of Rs. 10/- each upon conversion of equal number of warrants issued on preferential basis at an issue price of Rs. 40/- per share (including premium of Rs. 30/- per share). As on 31st March, 2018, no warrants were outstanding for conversion into shares.

The Company has not issued any American Depository Receipts (ADRs)/ Global Depository Receipts (GDRs), warrants or any other convertible instruments during the financial year ended 31st March, 2018.

1.15 Commodity price risk or foreign exchange risk or hedging activities:

The Company is exposed to the risk of price fluctuations of raw material which is proactively managed by forward booking of materials, inventory management and vendor development practices.

As regards, foreign exchange risk, there is hedging of risk of our import and export.

1.16 Plant locations:

Plot No. 11, Survey No. 35, Diwan& Sons Industrial Estate, Village Aliyali, Palghar (West), Dist. Thane – 401404 Plot No. A/14, MIDC, A.M.P. Road, Ambernath (West), Dist. Thane - 421501



1.17 Address for investor correspondence:

For any assistance regarding dematerialization of shares, share transfers, transmissions, change of Address, non-receipt of dividend or any other query relating to shares, please write to:

Bigshare Services Pvt. Ltd.

Unit: Vipul Organics Limited 1st Floor, Bharat Tin Works Building, Opp. Vasant Oasis, Makwana Road, Marol, Andheri East, Mumbai 400059 <u>Tel No.</u>:+91-22-62638200 <u>Fax No.</u>:+91-22-62638299 Email ID: info@bigshareonline.com investor@bigshareonline.com Ms. Rishika Puri Company Secretary and Compliance Officer 102, Andheri Industrial Estate, Off Veera Desai Road, Andheri (W), Mumbai 400053. <u>Tel No.</u>:+91-22-66139999 <u>Fax No.</u>:+91-22-66139977/75 Email ID: companysecretary@vipulorganics.com

H. DISCLOSURES:

i. Related party transactions:

There were no materially significant related party transactions, pecuniary transactions or relationship between the Company and its Directors / KMPs during the financial year ended 31st March, 2018 that may have potential conflict with the interest of the Company at large. The transactions with the related parties, as per the requirements of the Indian Accounting Standard (Ind AS) 24, are disclosed in the Notes on Accounts, forming part of the Annual Report. The policy on dealing with Related Party Transactions is available on Company's website at http://vipulorganics.com/policies.htm.

ii. Compliance by the Company:

The Company has complied with the requirements of the Stock Exchanges, Securities and Exchange Board of India (SEBI) and other statutory authorities on all matters relating to capital market during the last three years. The Stock Exchanges, SEBI or any statutory authority on any matter relating to capital markets imposed no penalties or strictures on the Company.

iii. Whistle-Blower Policy/Vigil Mechanism and affirmation that no person has been denied access to the Audit Committee:

The Company has established a mechanism for employees to report concerns about unethical behavior, actual or suspected fraud, or violation of code of conduct or ethics policy. The mechanism also provides for adequate safeguards against victimization of employees who avail of the mechanism and also provide for direct access to the Chairman of the Audit Committee in the exceptional cases. We affirm that during the financial year 2017-18, no employee was denied access to the Audit Committee.

iv. Details of compliance with mandatory requirements and adoption of the non-mandatory requirements of this clause:

The Company has complied with all the mandatory requirements of Regulation 27 of SEBI (Listing Obligations and Disclosure Requirements) Regulations, 2015. The details of these compliances with the non-mandatory requirements adopted by the Company have been given in the relevant section of this report.

v. Policy for determining "material" subsidiaries:

As on 31st March, 2018, the Company has one subsidiary company i.e. Shree Ambika Naturals Private Limited which does not fall under the norms prescribed in Regulation 16 (1)(c) of SEBI (Listing Obligations and Disclosure Requirements) Regulations, 2015 for qualifying as a Material Subsidiary.

vi. Commodity price risks and commodity hedging activities:

The Company does not deal in commodity price risks and commodity hedging activities.

I. Compliance of the requirements of Corporate Governance Report:

During the year 2017-18, the Company has complied with the requirements of Corporate Governance Report of sub paras (2) to (10) of the Point C of Schedule V of SEBI (Listing Obligations and Disclosure Requirements) Regulations, 2015.

J. Discretionary requirements as specified in Part E of Schedule II:

The Company has adopted following non-mandatory requirements of Regulation 27 and Part E of Schedule II of SEBI (Listing Obligations and Disclosure Requirements) Regulations, 2015:

- (a) Audit Qualification The Company is in the regime of unqualified financial statements.
- (b) Separate posts of Chairman and CEO The Company has separate Chairman and Managing Director or Chief Executive Officer.
- (c) Reporting of Internal Auditors The Internal Auditors directly report to the Audit Committee.





K. Disclosure of the Compliance with Corporate Governance:

The Company has complied with the Regulations 17 to 20, 22, 23, 25 to 27 and Clauses (b) and (i) sub-regulations 46 of SEBI (Listing Obligations and Disclosure Requirements) Regulations, 2015 during the year 2016-17, whenever applicable. Regulations 21 and 24 of SEBI (Listing Obligations and Disclosure Requirements) Regulations, 2015 are not applicable to the Company.

L. Disclosure of accounting treatment:

In the preparation of financial statements, the Company has followed the Indian Accounting Standards (IndAs) issued by the Institute of Chartered Accountants of India to the extent applicable.

M. Related Party Disclosures:

The disclosures as required under Indian Accounting Standard (IndAS) 24 on "Related Party" are given in appended financial statements under notes to accounts.

N. Disclosure with respect to Demat suspense account/unclaimed suspense account:

The Company does not have any of its securities lying in Demat/unclaimed suspense account arising out of public/ bonus/right issues as at 31st March, 2018. Hence, the particulars relating to aggregate number of shareholders and the outstanding securities in suspense account and other related matters does not arise.

O. Declarationon Compliance for Code of Conduct:

The declaration by Managing Director affirming compliance by Board and Senior Management Personnel to the Code of Conduct is annexed herewith and forms part of this Annual Report as per Schedule V of SEBI (Listing Obligations and Disclosure Requirements) Regulations, 2015.

P. Compliance Certificate by Statutory Auditors:

The Company has obtained a certificate from the Auditors regarding compliance of conditions of Corporate Governance as stipulated in Regulation 27 of SEBI (Listing Obligations and Disclosure Requirements), 2015 which is annexed herewith and forming part of Annual Report.

DECLARATION ON COMPLIANCE WITH CODE OF CONDUCT

I, Vipul P. Shah, Managing Director of the Company, confirm that all the Directors and Key Managerial Personnel of the Company have affirmed compliance with the code of conduct during the year ended on 31st March, 2018.

For Vipul Organics Limited

Place: Mumbai Date: 14th August, 2018

Vipul P. Shah Managing Director DIN:00181636

AUDITORS' CERTIFICATE

Compliance Certificate

To the Members of Vipul Organics Limited.

We have examined the compliance of conditions of corporate governance by Vipul Organics Limited (the 'Company') for the year ended 31st March, 2018, as prescribed in Regulations 17 to 27, clauses (b) to (i) of sub-regulation (2) of regulation 46 and paras C, D and E of Schedule V of Chapter IV of Securities and Exchange Board of India (Listing Obligations and Disclosure Requirements) Regulations, 2015 ('LODR').

We state that the compliance of conditions of Corporate Governance is the responsibility of the management, and our examination was limited to procedures and implementation thereof adopted by the Company for ensuring the compliance of the conditions of the Corporate Governance. It is neither an audit nor an expression of opinion on the financial statements of the Company.

In our opinion and to the best of our information and according to the explanations given to us, we certify that the Company has complied with the conditions of Corporate Governance as stipulated in the aforesaid provisions of LODR.

We further state that such compliance is neither an assurance as to the future viability of the Company nor the efficiency or effectiveness with which the management has conducted the affairs of the Company.

For R. A. Kuvadia & Co. Chartered Accountants Firm Reg. No. 105487W

R. A. Kuvadia Proprietor Membership No. 040087

Place: Mumbai Date: 14th August, 2018



REMUNERATION POLICY

The Company follows a policy for the determination of remuneration of Directors and Senior Management Employees.

Remuneration of Managing Director:

- At the time of appointment or re-appointment, the Managing Director shall be paid such remuneration as may be mutually
 agreed upon between the Company (which includes the Nomination & Remuneration Committee and the Board of Directors)
 and the Managing Director within the overall limits prescribed under the Companies Act, 2013.
- The remuneration shall be subject to the approval of the Members of the Company in General Meeting.
- In determining the remuneration, the Nomination & Remuneration Committee shall consider the following:
 - 1. The relationship of remuneration and performance benchmarks is clear;
 - 2. Responsibility of the Managing Director and the industry benchmarks and the current trends;
 - 3. The Company's performance vis-à-vis the annual budget achievement and individual performance.

Remuneration of Non-Executive Directors:

The Non-Executive Directors shall be entitled to receive remuneration by way of sitting fees, reimbursement of expenses for participation in the Board/Committee Meetings. A Non-Executive Director shall be entitled to receive sitting fees for each meeting of the Board or Committee of the Board attended by him of such sum as may be approved by the Board of Directors within the overall limits prescribed under the Companies Act, 2013 and the Companies (Appointment and Remuneration of Managerial Personnel) Rules, 2014.

The Independent Directors of the Company shall not be entitled to participate in Stock Option Scheme of the Company, if any, introduced by the Company.

Remuneration of Senior Management Employees:

In determining the remuneration of the Senior Management employees (i.e. KMPs and Executive Committee Members) the Nomination & Remuneration Committee shall consider the following:

- 1. The relationship of remuneration and performance benchmark is clear;
- 2. The fixed pay reflecting short and long-term performance objectives appropriate to the working of the Company and its goals;
- 3. The components of remuneration includes salaries, perquisites and retirement benefits;
- 4. The remuneration including annual increment and performance incentive is decided based on the criticality of the roles and responsibilities, the Company's performance vis-à-vis the annual budget achievement, industry benchmark and current compensation trends in the market.

The Managing Director will carry out the individual performance review based on the standard appraisal matrix and after taking into account the appraisal score card and other factors mentioned hereinabove, recommends the annual increment to the Nomination & Remuneration Committee for its review and approval.

The Board members are provided with necessary documents and policies to enable them to familiarize themselves with the Company's procedures and practices. The details of such familiarization programmes for Independent Directors of the Company are posted on the Company's website at <u>www.vipulorganics.com</u>.

Independent Auditor's Report

To the Members of Vipul Organics Limited

Report on the Audit of the Standalone Ind AS Financial Statements

We have audited the accompanying Standalone Ind AS Financial Statements of Vipul Organics Limited ("the Company"), which comprise the Balance Sheet as at 31st March,2018 and Statement of Profit and Loss (including Other Comprehensive Income) the Cash Flow statement and the Statement of Changes in Equity for the year then ended, and a summary of significant accounting policies and other explanatory information.

Management's Responsibility for Standalone Ind AS Financial Statements

The Company's Board of Directors is responsible for the matters stated in Section 134(5) of the Companies Act, 2013 ("the Act") with respect to the preparation of these Ind AS financial statements that give a true and fair view of the financial position, financial performance(including Other Comprehensive Income),cash flows and changes in equity of the Company in accordance with the accounting principles generally accepted in India, including the Indian Accounting Standards specified under section 133 of the Act.

This responsibility also includes maintenance of adequate accounting records in accordance with the provisions of the Act for safeguarding the assets of the Company and for preventing and detecting frauds and other irregularities; selection and application of appropriate accounting policies; making judgments and estimates that are reasonable and prudent; and design, implementation and maintenance of adequate internal financial controls, that were operating effectively for ensuring the accuracy and completeness of the accounting records, relevant to the preparation and presentation of the Ind AS financial statements that give a true and fair view and are free from material misstatement, whether due to fraud or error.

Auditors' Responsibility

Our responsibility is to express an opinion on these Ind AS financial statements based on our audit.

We have taken into account the provisions of the Act, the accounting and auditing standards and matters which are required to be included in the audit report under the provisions of the Act and the Rules made thereunder.

We conducted our audit of the Ind AS financial statements in accordance with the Standards on Auditing specified under Section 143(10) of the Act. Those Standards and pronouncement require that we comply with ethical requirements and plan and perform the audit to obtain reasonable assurance about whether the Ind AS financial statements are free from material misstatement.

An audit involves performing procedures to obtain audit evidence about the amounts and the disclosures in the Ind AS financial statements. The procedures selected depend on the auditor's judgment, including the assessment of the risks of material misstatement of the financial statements, whether due to fraud or error. In making those risk assessments, the auditor considers internal financial control relevant to the Company's preparation of the financial statements that give a true and fair view in order to design audit procedures that are appropriate in the circumstances, An audit also includes evaluating the appropriateness of the accounting policies used and the reasonableness of the accounting estimates made by the Company's Directors, as well as evaluating the overall presentation of the Ind AS financial statements.

We believe that the audit evidence we have obtained is sufficient and appropriate to provide a basis for our audit opinion on the Ind AS financial statements.

Opinion

In our opinion and to the best of our information and according to the explanations given to us, the aforesaid Ind AS financial statements give the information required by the Act in the manner so required and give a true and fair view in conformity with the accounting principles generally accepted in India, of the state of affairs of the Company as at 31 March 2018, its profits including other comprehensive income, its cash flows and changes in equity for the year ended on that date.

Other Matter

The comparative financial information for the transition date opening balance sheet as at 1st April 2016 and 31st March 2017 prepared in accordance with Ind AS included in these standalone financial statements, is based on the previously issued statutory financial statements for the year ended 31st March 2016 and 31st March 2017 prepared in accordance with Accounting Standards prescribed under Section 133 of the Act, read with Rule 7 of the Companies (Accounts) Rules, 2014 on which predecessor auditor has issued unmodified opinion and have been adjusted for the differences in the accounting principles adopted by the Company on transition to Ind AS.

Our opinion is not modified in respect of this matter.

Report on Other Legal and Regulatory Requirements

1. As required by Companies (Auditor's Report) Order, 2016 ("the Order") issued by the Central Government of India in terms of sub-section (11) of section 143 of the Act, we give in the "Annexure A" a statement on the matters specified in Para 3 and 4 of the Order.

ANNUAL 2017-18



- 2. As required by Section 143 (3) of the Act, we report that:
 - (a) we have sought and obtained all the information and explanations which to the best of our knowledge and belief were necessary for the purposes of our audit.
 - (b) in our opinion proper books of account as required by law have been kept by the Company so far as it appears from our examination of those books;
 - (c) the Balance Sheet and Statement of Profit and Loss (including other Comprehensive Income), Cash Flow Statement and the Statement of Changes in Equity dealt with by this report are in agreement with the books of account;
 - (d) in our opinion, the aforesaid Ind AS financial statements comply the Indian Accounting Standards specified under Section 133 of the Act, read with relevant rules thereunder;
 - (e) on the basis of the written representations received from the directors as on 31stMarch,2018 taken on record by the Board of Directors, none of the directors is disqualified as on 31stMarch,2018 from being appointed as a director in terms of Section 164 (2) of the Act; and
 - (f) With respect to the adequacy of the internal financial controls with reference to financial statements of the Company and the operating effectiveness of such controls, we give report in "Annexure B".
 - (g) with respect to the other matters to be included in the Auditor's Report in accordance with Rule 11 of the Companies (Audit and Auditors) Rules, 2014, in our opinion and to the best of our information and according to the explanations given to us:
 - i. The Company has disclosed impact of pending litigation on its financial position in its standalone financial statements.(refer note 34 on contingent liabilities).
 - ii. The Company did not have any long-term contracts including derivative contracts for which there were any material foreseeable losses.
 - iii. There has been no delay in transferring amounts, required to be transferred ,to the Investor Education and Protection Fund by the Company.
 - iv). The reporting on disclosures relating Specified Bank Notes is not applicable for the year ended 31 March 2018.

For R. A. Kuvadia & Co. Chartered Accountants Firm Reg. No. 105487W

R. A. Kuvadia Proprietor Membership No. 040087

Place: Mumbai Date: 30th May,2018

"Annexure A" to the Independent Auditors' Report of even date on the

Ind As Financial Statements of Vipul Organics Limited

Referred to in paragraph 1 under the heading 'Report on Other Legal & Regulatory Requirement' of our report of even date to the Ind AS financial statements of the Company for the year ended 31st March, 2018 :

- (a) The Company has maintained proper records showing full particulars, including quantitative details and situation of fixed assets;
 - (b) The Company has a regular programme of physical verification of its fixed assets by which fixed assets are verified in a phased manner. In accordance with this programme, certain fixed assets were verified during the year and no material discrepancies were noticed on such verification. In our opinion, this periodicity of physical verification is reasonable having regard to the size of the Company and the nature of its assets.
 - (c) According to the information and explanation given to us and on the basis of our examination of the records of the Company, the title deeds of the immovable properties are held in the name of the Company except for a Land whose gross block is Rs. 2500('000).
- 2) The inventories has been physically verified by the management at reasonable intervals during the year. In our opinion, the frequency of such physical verification is reasonable and no material discrepancies were noticed on physical verification carried out during the year.
- 3) The Company has not granted any loans, secured or unsecured to companies, firms, Limited Liability partnerships or other parties covered in the Register maintained under section 189 of the Act. Accordingly, the provisions of clause 3 (iii) (a) to (c.) of the Order are not applicable to the Company and hence not commented upon.
- 4) In our opinion and according to the information and explanations given to us, the company has complied with the provisions of section 185 and 186 of the Companies Act, 2013 In respect of loans, investments, guarantees, and security.
- 5) The Company has not accepted any deposits from the public within the provisions of Sections 73 to 76 of the Act and rules framed thereunder.
- 6) We have broadly reviewed the books of accounts maintained by the Company pursuant to the rules made by the Central Government for the maintenance of cost records under section 148 of the Act, and are of the opinion that,prima facie,the prescribed accounts and records have been maintained. We have not, however, made a detailed examination of the records with a view to determine whether they are accurate or complete.
- 7) (a) According to information and explanations given to us and on the basis of our examination of the books of account, and records, the Company has been generally regular in depositing undisputed statutory dues including Income-Tax, Value added tax, Service tax, Custom Duty, Excise Duty and any other statutory dues with the appropriate authorities except for delays in depositing Professional tax ,Service Tax and Tax deducted at source. According to the information and explanations given to us, no undisputed amounts payable in respect of the above were in arrears as at 31st March, 2018 for a period of more than six months from the date on when they become payable.
 - (b) According to the information and explanation given to us, there are no dues of income tax, Value added tax, service tax, custom duty, excise duty and any other statutory dues outstanding on account of any dispute except for Rs. 55('000) income tax in respect of Assessment Year 2002-03 which is in Appeal with Income Tax Appellate Tribunal Mumbai and for Rs. 316('000) Income Tax in respect of Assessment Year 2011-12 which is Appeal with Commissioner of Income Tax,Mumbai.
- 8) Based on the records examined by us and according to the information and explanations given to us, the Company has not defaulted in repayment of loans or borrowings to any financial institution or bank as at the Balance Sheet date. Further, the Company did not have loans or borrowings from the government and has not issued any debentures as at the Balance Sheet date.
- 9) The company has not raised moneys by way of initial public offer or further public offer including debt instruments. based on the records examined by us and according to the information and explanations given to us, the moneys raised by way of term loans were applied for the purpose for which they were obtained.
- 10) According to the information and explanations given by the management and based upon the audit procedures performed and, we report that no fraud by the Company or on the company by its officers or employees has been noticed or reported during the year.
- 11) Based upon the audit procedures performed and the information and explanations given by the management, managerial remuneration has been paid in accordance with the requisite approvals mandated by the provisions of section 197 read with schedule V of the Companies Act,2013.
- 12) In our opinion, the Company is not a Nidhi Company. Therefore, the provisions of clause 4 (xii) of the Order are not applicable to the Company.

ANNUAL 2017-18



- 13) In our opinion, all transactions with the related parties are in compliance with section 177 and 188 of Companies Act, 2013 and the details have been disclosed in the Ind AS Financial Statements as required by the applicable accounting standards.
- 14) Based upon the audit procedures performed and the information and explanations given by the management, the company has made preferential allotment of shares during the year under review. Funds so raised were applied for the purpose for which it was issued, surplus funds have been temporarily held in fixed deposit with bank.
- 15) According to the information and explanations given by the management, the company has not entered into any non-cash transactions with directors or persons connected with him. Accordingly, the provisions of clause 3 (xv) of the Order are not applicable to the Company and hence not commented upon.
- 16) In our opinion, the company is not required to be registered under section 45 IA of the Reserve Bank of India Act, 1934.

For R. A. Kuvadia & Co. Chartered Accountants Firm Reg. No. 105487W

R. A. Kuvadia Proprietor Membership No. 040087

Place: Mumbai Date:30th May,2018

"Annexure B" to the Independent Auditor's Report of even date on the Ind AS Financial Statements of Vipul Organics Limited

Report on the Internal Financial Controls under Clause (i) of Sub-section 3 of Section 143 of the Companies Act, 2013 ("the Act")

We have audited the internal financial controls over financial reporting of Vipul Organics Limited ("the Company") as of 31st March,2018 in conjunction with our audit of the standalone Ind AS financial statements of the Company for the year ended on that date.

Management's Responsibility for Internal Financial Controls

The Company's management is responsible for establishing and maintaining internal financial controls based on the internal control over financial reporting criteria established by the Company considering the essential components of internal control stated in the Guidance Note on Audit of Internal Financial Controls Over Financial Reporting issued by the Institute of Chartered Accountants of India. These responsibilities include the design, implementation and maintenance of adequate internal financial controls that were operating effectively for ensuring the orderly and efficient conduct of its business, including adherence to company's policies, the safeguarding of its assets, the prevention and detection of frauds and errors, the accuracy and completeness of the accounting records, and the timely preparation of reliable financial information, as required under the Companies Act, 2013.

Auditors' Responsibility

Our responsibility is to express an opinion on the Company's internal financial controls over financial reporting based on our audit. We conducted our audit in accordance with the Guidance Note on Audit of Internal Financial Controls Over Financial Reporting (the "Guidance Note") and the Standards on Auditing, issued by ICAI and deemed to be prescribed under section 143(10) of the Companies Act, 2013, to the extent applicable to an audit of internal financial controls, both applicable to an audit of Internal Financial Controls and, both issued by the Institute of Chartered Accountants of India. Those Standards and the Guidance Note require that we comply with ethical requirements and plan and perform the audit to obtain reasonable assurance about whether adequate internal financial controls over financial reporting was established and maintained and if such controls operated effectively in all material respects.

Our audit involves performing procedures to obtain audit evidence about the adequacy of the internal financial controls system over financial reporting and their operating effectiveness.

Our audit of internal financial controls over financial reporting included obtaining an understanding of internal financial controls over financial reporting, assessing the risk that a material weakness exists, and testing and evaluating the design and operating effectiveness of internal control based on the assessed risk. The procedures selected depend on the auditor's judgement, including the assessment of the risks of material misstatement of the financial statements, whether due to fraud or error.

We believe that the audit evidence we have obtained is sufficient and appropriate to provide a basis for our audit opinion on the Company's internal financial controls system over financial reporting.

Meaning of Internal Financial Controls Over Financial Reporting

A company's internal financial control over financial reporting is a process designed to provide reasonable assurance regarding the reliability of financial reporting and the preparation of financial statements for external purposes in accordance with generally accepted accounting principles. A company's internal financial control over financial reporting includes those policies and procedures that (1) pertain to the maintenance of records that, in reasonable detail, accurately and fairly reflect the transactions and dispositions of the assets of the company; (2) provide reasonable assurance that transactions are recorded as necessary to permit preparation of financial statements in accordance with generally accepted accounting principles, and that receipts and expenditures of the company are being made only in accordance with authorisations of management and directors of the company; and (3) provide reasonable assurance regarding prevention or timely detection of unauthorised acquisition, use, or disposition of the company's assets that could have a material effect on the financial statements.

Inherent Limitations of Internal Financial Controls Over Financial Reporting

Because of the inherent limitations of internal financial controls over financial reporting, including the possibility of collusion or improper management override of controls, material misstatements due to error or fraud may occur and not be detected. Also, projections of any evaluation of the internal financial controls over financial reporting to future periods are subject to the risk that the internal financial control over financial reporting may become inadequate because of changes in conditions, or that the degree of compliance with the policies or procedures may deteriorate.

Opinion

In our opinion, the Company has, in all material respects, an adequate internal financial controls system over financial reporting and such internal financial controls over financial reporting were operating effectively as at 31st March,2018, based the internal control over financial reporting criteria established by the Company considering the essential components of internal control stated in the Guidance Note on Audit of Internal Financial Controls Over Financial Reporting issued by the Institute of Chartered Accountants of India.

> For R. A. Kuvadia & Co. Chartered Accountants Firm Reg. No. 105487W

R. A. Kuvadia Proprietor Membership No. 040087

Place: Mumbai Date: 30th May, 2018 ANNUAL 2017-18

BALANCE SHEET AS AT 31st MARCH, 2018

				(Rs. In `000s
	Note No.	31 st March, 2018	31 st March, 2017	1 st April, 2016
ASSETS				
Non-Current Assets				
Property, plant and equipment	4	62,231	62,403	55,697
Capital work-in-progress	4	51,733	12,645	1,271
ntangible Capital work-in-progress	4	1,826	-	-
Investment in Subsidiaries	5	11,255	11,255	11,255
Other Investment-Financial Asset	5	8,804	6,648	5,341
Other non-current assets	6	73,287	57,125	53,077
		2,09,136	1,50,076	1,26,641
Current Assets		,,	,,	, -,-
Inventories	7	87,960	76,760	51,676
Financial assets	-	,	,	,
Trade receivables	8	2,81,508	1,45,706	1,02,552
Cash and Cash equivalents	9	1,320	19,031	8,192
Other bank balances	10	31,857	27,751	13,793
Other Financial assets	10	912	38	10,730
Other current assets	12	96,385	46.878	34.596
	12	4,99,942	3,16,163	2,10,810
ΤΟΤΑ		7,09,078	4,66,239	3,37,451
EQUITY AND LIABILITIES	_	7,09,070	4,00,239	3,37,431
Equity				
Equity Share Capital	13	77,245	62,645	54,745
Other Equity	14	1,78,428	1,18,100	85,458
Advance Subscription against share warrants	15	-	14,600	-
Equity attributable to owners of the company		2,55,673	1,95,345	1,40,203
Non-Current Liablities				
Financial Liabilities				
Borrowings	16	17,234	3,967	1,982
Non Current provisions	10	264	264	269
Deferred tax liabilities (Net)	18	1,502	2,050	2,557
	10	19,001	<u> </u>	4,808
Current Liablities		15,001	0,201	4,000
Financial Liabilities				
	19	1,66,215	99,484	62,193
Borrowings		1,00,215	99,404	02,193
Trade payables	20			
Total Outstanding Dues -Micro and sma	11	-	-	-
enterprises				
Total Outstanding Dues-Other than micro &	Ś.	2,34,957	1,53,135	1,16,768
small enterprises	0.4		0.070	4 700
Other Financial liabilities	21	15,451	2,872	4,706
Other current liabilities	22	6,151	4,214	5,135
Short-term provisions	23	11,631	4,908	3,638
		4,34,405	2,64,613	1,92,440
ΤΟΤΑ		7,09,078	4,66,239	3,37,451

In terms of our report attached. For R. A. Kuvadia & Co. Chartered Accountants Firm Registration No. 105487W

R. A. Kuvadia Proprietor Membership No. 040087

Mumbai Dated : 30th May, 2018 For and on behalf of the Board of Directors Vipul Organics Limited

Vipul P. Shah Managing Director DIN: 00181636 Dr. Shiv Nath Sahai Whole-Time Director & CFO DIN: 00332652

		Note No.	31 st March, 2018	31 st March, 2017
I.	Revenue from operations	24	7,95,908	5,79,932
н. Ш.	Other income	25	13,485	5,549
 III.	Total Revenue (I + II)	20	8,09,393	5,85,481
IV.	Expenses:		0,09,393	
IV.	Cost of materials consumed	26	1,94,404	1,67,040
	Purchases of Stock-in-Trade	26	4,20,479	2,64,373
	Changes in Inventories of Stock-in-Trade	20	(8,758)	(22,614)
	Excise Duty	21	1,981	(22,014) 9,850
	Employee benefits expense	28	27,762	23,507
	Finance costs	29	9,017	6,120
	Depreciation	30	6,766	7,500
	Other Expenses	31	1,23,805	1,06,034
	Total exp		7,75,456	5,61,809
V.	Profit before tax (III-IV)	5611363	33,937	23,672
VI.	Tax expense:		55,557	25,012
v I.	(1) Current tax	32	11,830	8,300
	(2) Deferred tax	02	(548)	(507)
	Total Tax e	nansa	11,282	7,793
VII	Profit for the year (V-VI)	xpelise	22,655	15,879
	Other comprehensive income/(loss) net of tax		22,000	10,075
	Total comprehensive income net of tax (VII+VIII)		22,655	15,879
X	Earnings per equity share:	33	22,000	13,075
^	(1) Basic	55	3.38	2.90
	(2) Diluted		3.38	2.90
•	e accompanying notes to the financial statements		3.30	2.90

STATEMENT OF PROFIT & LOSS FOR THE YEAR ENDED 31st MARCH, 2018

In terms of our report attached. For R. A. Kuvadia & Co. Chartered Accountants Firm Registration No. 105487W

R. A. Kuvadia Proprietor Membership No. 040087

Mumbai Dated : 30th May, 2018 For and on behalf of the Board of Directors Vipul Organics Limited

Vipul P. Shah Managing Director DIN: 00181636 Dr. Shiv Nath Sahai Whole-Time Director & CFO DIN: 00332652

CASH FLOW STATEMENT FOR THE YEAR ENDED 31st MARCH, 2018

		31 st March, 2018	31 st March,2017
۹.	Cash Flow from Operating Activities:	00.007	00.07
	Profit Before Tax	33,937	23,67
	Adjustments for:	0 700	7 50
	Depreciation and Amortisation	6,766	7,50
	Finance Cost	9,017	6,12
	Dividend Income	(91)	(64
	Gain on fair value of financial asset	(2,156)	(1,307
	Interest Income	(4,723)	(3,585
	Sundry Balance writen back	-	(594
	Bad Debts written off	92	31
	Profit/Loss on sale of Fixed Assets	15	
		8,919	8,38
	Operating Profit Before Working Capital Changes	42,856	32,05
	(Increase) / Decrease in Inventories	(11,200)	(25,084
	(Increase) / Decrease in Trade receivables	(1,35,895)	(43,464
	(Increase) / Decrease in Other Financial assets	(4,979)	(13,996
	(Increase) / Decrease in Other Current assets	(49,507)	(12,28
	(Increase) / Decrease in Other Non Current assets	(16,162)	(4,048
	(Decrease) / Increase in Trade payables	81,822	36,96
	(Decrease) / Increase in Other financial liabilities	12,284	(1,883
	(Decrease) / Increase in Other current liabilities	1,937	(925
		(1,21,701)	(64,720
	Cash Generated from Operations	(78,844)	(32,668
	Direct Taxes Paid (including TDS) Net	(5,084)	(8,240
	Net Cash Flow from Operating Activities - A	(83,928)	(40,908
3.	Cash Flow from Investing Activities:		
	Sale/ (Purchase) of Tangible ,Intangible Assets and Capital Work in Progress	(47,522)	(25,58)
	Dividend Income	91	6
	Interest Income	4,723	3,58
	Net Cash used in Investing Activities - B	(42,708)	(21,932
).	Cash Flow from Financing Activities:	(12,100)	(,
	Proceeds from Share issue / Share Application Received	43,800	46,20
	(Decrease) / Increase in long term Borrowings (net)	13,267	1,98
	(Decrease) / Increase in Short term Borrowings (net)	66,731	37,29
	Dividend Paid	(5,856)	(5,678
	Interest Paid	(9,017)	(6,12)
	Net Cash from Financing Activities - C	1,08,926	73.67
	Net Increase / (Decrease) in Cash and Cash Equivalents - A+B+C		10,83
		(17,710)	10,03
	Cash and Cash Equivalents as at the end of the year:	4 220	40.02
	- Cash & Balances in Current Accounts with Banks	1,320	19,03
	Less: Cash and Cash Equivalents as at the beginning of the year	19,031	8,19
	Net Increase / (Decrease) in Cash and Cash Equivalents Note: Figures in bracket denote outflow of cash.	(17,710)	10,83

In terms of our report attached. For R. A. Kuvadia & Co. Chartered Accountants Firm Registration No. 105487W

R. A. Kuvadia Proprietor Membership No. 040087

Mumbai Dated : 30th May, 2018 For and on behalf of the Board of Directors Vipul Organics Limited

Vipul P. Shah Managing Director DIN: 00181636 Dr. Shiv Nath Sahai Whole-Time Director & CFO DIN: 00332652



STATEMENT OF CHANGES IN EQUITY FOR THE PERIOD ENDED 31st MARCH, 2018

(Rs. In `000s)

a. Equity shares of INR 10 each issued, subscribed and fully paid

	As at 31 st M	March, 2018	As at 31 st M	/larch, 2017	As at 1 st A	April, 2016
	Number of shares	Amount in Rupees	Number of shares	Amount in Rupees	Number of shares	Amount in Rupees
Balance at the beginning of the reporting period	62,64,500	62,645	54,74,500	54,745	54,74,500	54,745
Changes in equity share capital during the year	14,60,000	14,600	7,90,000	7,900	-	-
Balance at the end of the reporting period	77,24,500	77,245	62,64,500	62,645	54,74,500	54,745

b. Other Equity

		Res	erves and Surp	lus	
	Securities premium	Capital Reserve	General reserve	Retained Earnings	Total
Balance at 01 April 2016	29,478	6,278	9,010	40,693	85,458
Profit for the year	-	-	-	15,879	15,879
Addition / reduction during the year	23,700	-	-	(6,937)	16,763
Balance at 31 March 2017	53,178	6,278	9,010	49,634	1,18,100
Profit for the year	-	-	-	22,655	22,655
Addition / reduction during the year	43,800	-	-	(6,127)	37,673
Balance at 31 March 2018	96,978	6,278	9,010	66,162	1,78,428

In terms of our report attached. For R. A. Kuvadia & Co.

Chartered Accountants Firm Registration No. 105487W

R. A. Kuvadia Proprietor Membership No. 040087

Mumbai Dated : 30th May, 2018

For and on behalf of the Board of Directors Vipul Organics Limited

Vipul P. Shah Managing Director DIN: 00181636 Dr. Shiv Nath Sahai Whole-Time Director & CFO DIN: 00332652

1.1 Corporate Information

Vipul Organics Limited is a public limited domiciled in India incorporated under the provisions of the Companies Act ('the company') having its registered office at 102, Andheri Industrial Estate ,Off Veera Desai Road, Andheri West, Mumbai 400053 .The Company's principle activities are manufacturing & trading of Dyes stuff, Organic Pigments & Organic Intermediates.

The standalone financial statements for the year ended March 31, 2018 were considered by the Board of Directors and approved for issuance on 30th May, 2018.

1.2 Statement of Compliance

The financial statements have been prepared in accordance with Indian Accounting Standards(Ind AS) as per the Companies (Indian Accounting Standards) Rules, 2015.

Upto the year ended March 31, 2017 the Company prepared its financial statements in accordance with requirements of previous GAAP, which includes Standards notified under the Companies (Accounting Standards) Rules, 2006. These are the Company's first Ind AS financial statements. The date for transition to Ind AS is April 1, 2016.

1.3 Basis of preparation and presentation

The standalone financial statements of the Company are prepared in accordance with Indian Accounting Standards (Ind AS) under the historical cost convention on accrual basis except for certain financial assets and financial liabilities that have been measured at fair value. Historical cost is generally based on the fair value of the consideration given in exchange for goods and services. Fair value is the price that would be received to sell an asset or paid to transfer a liability in an orderly transaction between the market participants at the measurement date, regardless of whether that price is directly observable or estimated using another valuation technique. In estimating the fair value of an asset or a liability, the Company takes into account the characteristics of the asset or liability if market participants would take those characteristics into account when pricing the asset or liability at the measurement date. In addition, for financial reporting purposes, fair value measurements are categorised into Level 1, 2, or 3 based on degree to which the inputs to the fair value measurements are observable and the significance of the inputs to the fair value measurement in its entirety, which are described as follows:

Level 1 inputs are quoted prices (unadjusted) in active markets for identical assets or liabilities that the entity can access at the measurement date;

Level 2 inputs are inputs, other than quoted prices included within Level 1, that are observable for the asset or liability, either directly (i.e. as prices) or indirectly (i.e. derived from prices); and

Level 3 inputs are unobservable inputs for the asset or liability.

1.4. Functional and presentation currency

These standalone financial statements are presented in Indian rupees, which is the Company's functional currency. All amounts have been rounded to the nearest thousands , unless otherwise indicated.

2. Significant accounting judgments, estimates and assumptions

The preparation of standalone financial statements in conformity with Ind AS requires the management to make judgments, estimates and assumptions that affect the application of accounting policies and the reported amounts of assets, liabilities, the disclosures of contingent assets and contingent liabilities at the date of standalone financial statements, income and expense during the period. The estimates and associated assumptions are based on historical experience and other factors that are considered to be relevant. However, uncertainty about these assumptions and estimates could result in outcomes that require a material adjustment to the carrying amount of the asset or liability affected in future periods.

Estimates and underlying assumptions are reviewed on an on-going basis. Revisions to accounting estimates are recognized in the periods in which the estimates are revised and in future periods which are affected.

In the process of applying the Company's accounting policies, management has made the following judgments and estimates, which have the most significant effect on the amounts recognised in the standalone financial statements.

2.1 Revenue recognition

Revenue from sale of goods is recognized when all the significant risks and rewards of ownership of the goods have been passed to the buyer. Export Sales are accounted on the date of Bill of Lading. Export benefits thereon are accounted on the basis of eligibility in the year of Export.

2.2 Impairment of investments in subsidiaries

The Company reviews its carrying value of investments in subsidiaries at cost, annually, or more frequently when there is an indication for impairment. If the recoverable amount is less than its carrying amount, the impairment loss is accounted for.



2.3 Employee Benefits

The cost of defined benefit plans are determined using actuarial valuations. The actuarial valuation involves making assumptions about discount rates, expected rates of return on assets, future salary increases, mortality rates and future pension increases. Due to the long-term nature of these plans, such estimates are subject to significant uncertainty.

2.4 Litigation

The provision is recognized based on the best estimate of the amount desirable to settle the present obligation arising at the reporting period and of the income is recognized in the cases involving high degree of certainty as to realization.

3. Significant Accounting Policies

3.1 Property, plant and equipment:

Items of property, plant and equipment are stated at cost, less accumulated depreciation & impairment losses, if any. Cost comprises a) the purchase price including import duties and non-refundable purchase taxes, after deducting trade discounts and rebates.,b) any costs directly attributable to bringing the asset to the location and condition necessary for it to be capable of operating in the manner intended by management and c) the initial estimate of the costs of dismantling and removing the item and restoring the site on which it is located, the obligation for which an entity incurs either when the item is acquired or as a consequence of having used the item during a particular period for purposes other than to produce inventories during that period.

Income and expenses related to the incidental operations, not necessary to bring the item to the location and condition necessary for it to be capable of operating in the manner intended by management, are recognised in Statement of Profit and Loss. If significant parts of an item of property, plant and equipment have different useful lives, then they are accounted for as separate items (major components) of property, plant and equipment.

Any item of property, plant and equipment is derecognised upon disposal or when no future economic benefits are expected to arise from the continued use of the asset. Any gain or loss arising on the disposal or retirement of an item of property, plant and equipment is determined as the difference between the sales proceeds and the carrying amount of the asset and is recognised in Statement of Profit and Loss.

Capital work-in-progress in respect of assets which are not ready for their intended use are carried at cost, comprising of direct costs, related incidental expenses and attributable interest if any.

On transition to Ind AS, the Company has elected to continue with the carrying value of all of its property, plant and equipment recognised as at April 1, 2016 measured as per the previous GAAP and use that carrying value as the deemed cost of the property, plant and equipment.

Subsequent expenditure is capitalised only if it is probable that the future economic benefits associated with the expenditure will flow to the Company and the cost of the item can be measured reliably. The carrying amount of any component accounted for as a separate asset is derecognized when replaced. All other repairs and maintenance are charged to Statement of Profit and Loss during the reporting period in which they are incurred.

3.2. Depreciation

Depreciation on Property, plant and equipment has been provided on written down value basis and manner prescribed in Schedule II to the Act.Depreciation on additions during the year has been provided on prorata basis from the date of such additions. Depreciation on assets sold, discarded or demolished has been provided on prorata basis. Leasehold assets are amortized over the primary period of lease or its useful life, whichever is shorter on a straight line basis.

3.3. Intangible assets

Intangible assets are recognized, only if it is probable that the future economic benefits that are attributable to the assets will flow to the enterprise and the cost of the assets can be measured reliably. The intangible assets are recorded at cost and are carried at cost less accumulated amortization and accumulated impairment losses, if any. Computer software is amortized on straight line basis over a period of its estimated useful life,

3.4. Impairment of tangible and intangible assets

Company at the end of each reporting period reviews the carrying amounts of its tangible and intangible assets to determine whether there is any indication that those assets have suffered an impairment loss. If any such indication exists, the recoverable amount of the asset is estimated in order to determine the extent of the impairment loss. Recoverable amount is the higher of fair value less costs of disposal and value in use. In assessing value in use, the estimated future cash flows are discounted to their present value using a pre-tax discount rate that reflects current market assessments of the time value of money and the risks specific to the asset for which the estimates of future cash flows have not been adjusted. An impairment loss is recognised immediately in statement of profit and loss. A reversal of an impairment loss is also recognised immediately in Statement of Profit and Loss.

3.5. Financial instruments

Financial assets

Financial Assets comprises of investments in equity instruments, trade receivables, cash and cash equivalents and other financial assets.

Initial recognition and measurement

All financial assets are initially recognised when the Company becomes a party to the contractual provisions of the instrument. All financial assets other than those measured subsequently at fair value through profit and loss, are recognised initially at fair value plus transaction costs that are attributable to the acquisition of the financial asset.

Classification and subsequent measurement

Subsequent measurement is determined with reference to the classification of the respective financial assets. Based on the business model for managing the financial assets and the contractual cash flow characteristics of the financial asset, the Company classifies financial assets as subsequently measured at amortised cost, fair value through OCI or fair value through profit and loss.

Financial assets amortised at cost

A financial asset is subsequently measured at amortised cost if it is held with in a business model whose objective is to hold the asset in order to collect contractual cash flows and the contractual terms of the financial asset give rise on specified dates to cash flows that are solely consisting payments of principal and interest on the principal amount outstanding.

Financial assets at fair value through other comprehensive income

A financial asset is subsequently measured at fair value through other comprehensive income if it is held within a business model whose objective is achieved by both collecting contractual cash flows and selling financial assets and the contractual terms of the financial asset give rise on specified dates to cash flows that are solely payments principal and interest on the principal amount outstanding.

Financial assets at fair value through profit or loss

A financial asset which is not classified in any of the above categories are subsequently fair valued through profit or loss.

All equity investments in scope of Ind-AS 109 are measured at fair value. Equity instruments which are held for trading are classified as at FVTPL. For all other equity instruments, the Company decides to classify the same either as at FVOCI or FVTPL. The Company makes such election on an instrument-by-instrument basis. The classification is made on initial recognition and is irrevocable.

If the Company decides to classify an equity instrument as at FVOCI, then all fair value changes on the instrument, excluding dividends, are recognized in the OCI. There is no recycling of the amounts from OCI to Statement of Profit and Loss, even on sale of investment. However, the Company may transfer the cumulative gain or loss within equity. Equity instruments included within the FVTPL category are measured at fair value with all changes recognized in the Statement of Profit and Loss.

Further, Company has elected to apply the exemption available under Ind AS 101 to continue the carrying value for its investments in subsidiaries as recognised in the financial statements as at the date of transition to Ind AS, measured as per the previous GAAP as at the date of transition (April 1, 2016). Also, in accordance with Ind AS 27 company has elected the policy to account investments in subsidiaries at cost.

Derecognition:

The Company derecognises a financial asset when the contractual rights to the cash flows from the financial asset expire, or it transfers the contractual rights to receive the cash flows from the asset and shall be recognised either to statement of profit & loss or OCI o as per classification of the respective asset.

Financial Liabilities

Initial Recognition and Measurement

All financial liablities are initially recognised when the Company becomes a party to the contractual provisions of the instrument .Financial Liabilities are initially recognized at fair value plus any transaction costs, (if any) which are attributable to acquisition of the financial liabilities.

Subsequent measurement

Financial liabilities are subsequently carried at fair value through profit and loss. For trade payables and other liabilities maturing within one year from the balance sheet date, the carrying amounts approximate fair value due to the short maturity of these instruments.



De-recognition of Financial Liabilities:

Financial liabilities shall be derecognized when, and only when, it is extinguished i.e. when the obligation specified in the contract is discharged or cancelled or expires.

Offsetting of Financial assets and Financial Liabilities

Financial assets and Financial Liabilities are offset and the net amount is presented in Balance Sheet when, and only when, the Company has legal right to offset the recognized amounts and intends either to settle on the net basis or to realize the assets and liabilities simultaneously.

3.6. Inventories

Inventories comprising of raw material & finished goods are carried at lower of cost and net realizable value. Cost is determined by using the First in First Out formula. Costs comprise all cost of purchase, cost of conversion and cost incurred in bringing the inventory to their present location and condition other than those subsequently recoverable by the Company from tax authorities.

Packing material, Stores & spares consumables are charged to revenue account.

3.7. Revenue recognition

Revenue is measured at the fair value of the consideration received or receivable. Amounts disclosed as revenue are inclusive of excise duty and net of returns, trade allowances, rebates, value added taxes, goods and service tax. Revenue from sale of goods is recognized when all the significant risks and rewards of ownership of the goods have been passed to the buyer. Export Sales are accounted on the date of Bill of Lading. Export benefits thereon are accounted on the basis of eligibility in the year of Export.

Interest income from a financial asset is recognised when it is probable that the economic benefits will flow to the Company and the amount of income can be measured reliably. Interest income is accrued on a time basis, by reference to the principal outstanding and at the effective interest rate applicable. Dividend income from investments is recognised when the right to receive payment has been established

3.8. Foreign currencies

Foreign currency transactions are recorded in the reporting currency, by applying to the foreign currency amount the exchange rate between the reporting currency and the foreign currency at the date of the transaction. At the end of each reporting period, monetary items denominated in foreign currencies are retranslated at the rates prevailing at that date. Non monetary items that are measured in terms of historical cost in a foreign currency are not retranslated.

3.9. Borrowing Cost

Borrowing costs are interest and other costs that the Company incurs in connection with the borrowing of funds and is measured with reference to the Effective Interest Rate(EIR) applicable to the respective borrowing. Borrowing costs include interest costs measured at EIR.

Borrowing costs that are attributable to acquisition or construction of qualifying assets are capitalized as a part of cost of such assets till the time the asset is ready for its intended use. A qualifying assets is the one that necessarily takes substantial period of time to get ready for intended use. Other borrowing costs are recorded as an expense in the Profit and loss account in the year in which they are incurred.

3.10. Leases

Leases are classified as finance leases whenever the (substantial value of the assets is initially paid as nonrefundable lease premium) and terms of the lease transfer substantially all the risks and rewards of ownership to the lessee. All other leases are classified as operating leases.

Rental expense from operating leases is generally recognised on a straight-line basis over the term of the relevant lease. Where the rentals are structured solely to increase in line with expected general inflation to compensate for the lessor's expected inflationary cost increases, such increases are recognised in the year in which such benefit accrue. Contingent rentals arising under operating leases are recognised as an expense in the period in which they are incurred.

3.11. Cash and cash equivalent

Cash and cash equivalent in the balance sheet comprise cash at banks and on hand and short-term deposits with an original maturity of three months or less, which are subject to an insignificant risk of changes in value.

For the purpose of the statement of cash flows, cash and cash equivalents consist of cash and short-term deposits, as defined above, net of outstanding bank overdrafts as they are considered an integral part of the Company's cash management.

3.12. Employee benefits

Short-term obligations

Liabilities for salaries, including other monetary and non-monetary benefits that are expected to be settled wholly within 12 months after the end of the period in which the employees render the related service are recognised in respect of employees' services up to the end of the reporting period and are measured at the amounts expected to be paid when the liabilities are settled. The liabilities are presented as current employee benefit obligations in the balance sheet.

Post-employment obligations

Gratuity liability is defined benefit obligation and is provided for on the basis of actuarial valuation at the end of each financial year.

The Company's net obligation in respect of defined benefit plans is calculated separately for each plan by estimating the amount of future benefit that employees have earned in the current and prior periods, discounting that amount and deducting the fair value of any plan assets. The calculation of defined benefit obligations is performed annually. When the calculation results in a potential asset for the Company, the recognised asset is limited to the present value of economic benefits available in the form of any future refunds from the plan or reductions in future contributions to the plan.

Remeasurement of the net defined benefit liability, which comprise actuarial gains and losses, the return on plan assets (excluding interest) and the effect of the asset ceiling (if any, excluding interest), are recognised immediately in OCI. Net interest expense (income) on the net defined liability (assets) is computed by applying the discount rate, used to measure the net defined liability (asset), to the net defined liability (asset) at the start of the financial year after taking into account any changes as a result of contribution and benefit payments during the year. Net interest expense and other expenses related to defined benefit plans are recognised in statement of profit and loss. When the benefits of a plan are changed or when a plan is curtailed, the resulting change in benefit that relates to past service or the gain or loss on curtailment is recognised immediately in Statement of Profit and Loss. The company recognises gains and losses on the settlement of a defined benefit plan when the settlement occurs.

3.13. Income Taxes

Income tax expense represents the sum of the tax currently payable and deferred tax

Current tax

The tax currently payable is based on taxable profit for the year. Taxable profit differs from 'profit before tax' as reported in the consolidated statement of profit and loss because of items of income or expense that are taxable or deductible in other years and items that are never taxable or deductible. The Company's current tax is calculated using tax rates that have been enacted or substantively enacted by the end of the reporting period.

Deferred Tax

Deferred tax is recognised on temporary differences between the carrying amounts of assets and liabilities in the financial statements and the corresponding tax bases used in the computation of taxable profit. Deferred tax liabilities are generally recognised for all taxable temporary differences. Deferred tax assets are generally recognised for all deductible temporary differences to the extent that it is probable that taxable profits will be available against which those deductible temporary differences can be utilised. Such deferred tax assets and liabilities are not recognised if the temporary difference arises from the initial recognition of assets and liabilities in a transaction that affects neither the taxable profit nor the accounting profit.

The carrying amount of deferred tax assets is reviewed at the end of each reporting period and reduced to the extent that it is no longer probable that sufficient taxable profits will be available to allow all or part of the asset to be recovered.

Deferred tax liabilities and assets are measured at the tax rates that are expected to apply in the period in which the liability is settled or the asset realised, based on tax rates (and tax laws) that have been enacted or substantively enacted by the end of the reporting period. The measurement of deferred tax liabilities and assets reflects the tax consequences that would follow from the manner in which the Company expects, at the end of the reporting period, to recover or settle the carrying amount of its assets and liabilities. Current and deferred tax are recognised in Statement of Profit and Loss, except when they relate to items that are recognised in other comprehensive income or directly in equity, in which case, the current and deferred tax are also recognised in other comprehensive income or directly in equity respectively. Minimum alternate tax credit is recognized as an asset only when and to the extent there is convincing evidence that the Company will pay normal income tax during the specified period. Such asset is reviewed at each balance sheet date and the carrying amount of the MAT credit is written down to the extent there is no longer a convincing evidence to the effect that the Company will pay normal income tax during the specified period.

3.14. Derivative financial instruments

Derivatives are initially recognised at fair value at the date the derivative contracts are entered into and are subsequently re-measured to their fair value at the end of each reporting period. Derivatives are carried as financial assets when the fair value is positive and as financial liabilities when the fair value is negative.

3.15. Research and development expenses

Expenditures on research activities undertaken with the prospect of gaining new scientific or technical knowledge and understanding are recognized as expense in the statement of profit and loss when incurred.

Expenditure incurred on fixed assets used for research and development is capitalized and depreciated in accordance with the depreciation policy of the Company.

3.16. Earnings per equity share

Basic earnings per equity share is calculated by dividing the net profit or loss for the period attributable to equity shareholders (after deducting attributable taxes) by the weighted average number of equity shares outstanding during the period. The weighted average number of equity shares outstanding during the period is adjusted for events including a bonus issue, bonus element in a rights issue to existing shareholders, share split and reverse share split (consolidation of shares). In this scenario, the number of equity shares outstanding increases without an increase in resources due to which the number of equity shares outstanding before the event is adjusted for the proportionate change in the number of equity shares outstanding of the earliest period reported.

For the purpose of calculating diluted earnings per share, the net profit or loss for the period attributable to equity shareholders and the weighted average number of shares outstanding during the period are adjusted for the effects of all dilutive potential equity shares.

3.17. Provisions, contingent liabilities and contingent assets

A provision is recognized when the Company has a present obligation as a result of past events and it is probable that an outflow of resources will be required to settle the obligation in respect of which a reliable estimate can be made. These are reviewed at each balance sheet date and adjusted to reflect the current best estimates. Contingent liabilities are disclosed in the notes to the financial statements.

3.18. Current / non- current classification

An asset is classified as current if:

- i) it is expected to be realized or sold or consumed in the Company's normal operating cycle;
- ii) it is held primarily for the purpose of trade;
- iii) it is expected to be realized within twelve months after the reporting period; or
- iv) it is cash or cash equivalent unless it is restricted from being exchanged or used to settle a liability for at least twelve months after the reporting period.

All other assets are classified as non-current.

A liability is classified as current if:

- i) it is expected to be settled in normal operating cycle;
- ii) it is held primarily for the purpose of trading;
- iii) it is expected to be settled within twelve months after the reporting period;
- iv) it has no unconditional right to defer the settlement of the liability for at least twelve months after the reporting period.

All other liabilities are classified as non-current.

Deferred tax assets and liabilities are classified as non-current assets and liabilities.

The operating cycle is the time between acquisition of assets for processing / trading / assembling and their realization in cash and cash equivalents. The Company has identified twelve months as its operating cycle.

3.19 First Time Adoption of Ind AS

These are the Company's first financial statements prepared in accordance with Ind AS. The accounting policies set out have been applied in preparing the financial statements for the year ended 31 March 2018, the comparative information presented in these financial statements as at and for the year ended 31 March 2017 and in the preparation of the opening Ind AS balance sheet at 1 April 2016 (the Company's date of transition). In preparing its opening Ind AS balance sheet, the Company has adjusted the amounts reported previously in financial statements prepared in accordance with the accounting standards notified under section 133 of the Companies Act, 2013, ('previous GAAP' or 'IGAAP'). An explanation

(Rs In `000s)

Notes to the financial statements for the Year Ended 31st March, 2018

of how the transition from previous GAAP to Ind AS has affected the Company's financial position, financial performance and cash flows is set out in the following tables and notes.

The following tables represent the reconciliations from erstwhile Indian GAAP to Ind AS.

Reconciliation of Equity as at 31 March 2017 and 1 April 2016

			(1(3:11/0003)
Particulars	Note no.	As on 31 March 2017	As on 1 April 2016
Net worth under previous GAAP		1,86,169	1,32,607
Summary of Ind AS adjustments			
Fair value of security deposit	а	4,417	1,918
Prepaid Rent Amortisation	а	(4,668)	(2,122)
Fair valuation of Investment	b	3,860	2,553
Deferred Revenue Expenditure	С	(548)	(600)
Proposed Dividend	d	6,032	5,779
Impact of deferred tax on above adjustment		83	68
Total Ind AS adjustments		9,176	7,596
Total net worth as per financial statements		1,95,345	1,40,203

Reconciliation of comprehensive income for the year ended on 31 March 2017

Particulars		Year ended March 31, 2017
Profit under previous GAAP		14,551
Ind AS adjustments		
Fair value of security deposit	а	2,498
Prepaid Rent Amortisation	а	(2,546)
Fair valuation of Investment	b	1,307
Deferred Revenue Expenditure	С	53
Impact of deferred tax on above adjustment		16
Profit under Ind AS		15,879
Other comprehensive income (Net of deferred tax)		-
Total comprehensive income under Ind AS		15,879

Notes to the reconciliation:

- a) Under previous GAAP, security deposits are carried at their face values. Under Ind AS, non-cancellable deposits (not statutory deposits in nature) are required to be measured at their fair values at inception using an appropriate discounting rate.
- b) Under previous GAAP, Quoted Investments were carried at cost . Under Ind AS, Quoted Investments are fair valued at the period end and resulting mark to market loss or gain is transferred to Statement of Profit and Loss.
- c) Under previous GAAP, deferred revenue expenditure was amortised . Under Ind AS, same is transferred to Statement of Profit and Loss.
- d) Under previous GAAP, proposed dividends are recognised as a liability in the period to which they relate, irrespective of when they are declared. Under Ind AS, a proposed dividend is recognised as a liability in the period in which it is declared by the Company (usually when approved by shareholders in a general meeting) or paid.

Statement of cash flows:

The transition from Indian GAAP to Ind AS does not have a material impact on the Statement of Cash Flows.

2018
۲, 2
March
31 st
ded
Enc
Year Enc
the
ort
ts 1
nen
statem
Sta
cial
าลท
e fil
o the
s to
ote
Ż

4 Property, plant and equipment

			Gross	Gross Block	_	Accumu	Accumulated depreciation / amortisation	ciation / amc	ortisation	Nett	Net block
		As at April	Additions	Deletion	As at	As at April	Additions	Deletion	As at	As at	As at
		01, 2017	during the	during the	March 31,	01, 2017	during the	during the	March 31,	March 31,	March 31,
			year	year	2018		year	year	2018	2017	2018
۷	Property, plant and equipment										
	Factory Land	27,019	-	1	27,019	1	•	•	1	27,019	27,019
	Factory Building	4,974	1	1	4,974	504	449	1	953	4,470	4,021
	Plant & Machinery	27,072	5,766	1	32,838	3,650	3,919	-	7,569	23,422	25,269
	Furniture & Fixtures	3,686	30	1	3,716	968	718	-	1,686	2,718	2,030
	Motor Car	5,407	1	1	5,407	1,706	1,168	-	2,874	3,701	2,533
	Office Equipment	784	539	62	1,243	347	287	44	589	437	654
	Computer	527	295	1	822	304	206	-	510	223	312
	Office Building	435	1	1	435	21	20	1	41	414	394
	Total A	69,903	6,629	29	76,453	7,500	6,766	44	14,222	62,403	62,231
							•			2,427	0
ш	Capital work-in-progress	12,645	41,533	2,446	51,733	-	-	-	1	12,645	51,733
	Total B	12,645	41,533	2,446	51,733	•	-	•	-	12,645	51,733
ပ	C Intangible assets under										
	development										
	Software development	-	1,826		1,826	-	-	-	-	-	1,826
	Total C	1	1,826	•	1,826	•	•	•	1	•	1,826

cost on the date of transition to Ind AS i.e 1st April 2016. The Company has adopted cost model as their accounting policy for subsequent measurement and recognition of Property, plant and equipment.

Some assets of which the company is beneficial owner are pending for transfer in the name of the company. Refer note 16 & 19 for assets provided as security. (Rs. In `000s)

			Gross	Gross Block		Accumu	ated deprec	Accumulated depreciation / amortisation	Intisation	Net block	olock
	· · · · · · · · · · · · · · · · · · ·	As at	Additions	Deletion	As at	As at April	As at April Additions	Deletion	As at	As at	As at
		April 01,	during the	during the during the	March 31,	March 31, 01, 2016	during the	np	Σ	April 01,	March 31,
		2016	year	year	2017		year	year	2017	2016	2017
4	Property, plant and equipment										
	Factory Land	16,465	10,554	1	27,019	I		I	1	16,465	27,019
	Factory Building	4,974	I	I	4,974	1	504	I	504	4,974	4,470
	Plant & Machinery	23,746	3,327	I	27,072	1	3,650	I	3,650	23,746	23,422
	Furniture & Fixtures	3,686	I	1	3,686	I	968	T	968	3,686	2,718
	Vehicles	5,407	I	1	5,407	I	1,706	I	1,706	5,407	3,701
	Office Equipment	656	127	1	784	1	347	1	347	656	437
	Computer	329	198	I	527	I	304	I	304	329	223
	Office Building	435	I	I	435	I	21.21	I	21	435	414
	Total A	55,697	14,206.30	•	69,903	•	7,500	•	7,500	55,697	62,403
ß	Capital work-in-progress	1,271	11,374	1	12,645	I	1	I	1	1,271	12,645
	Total B	1,271	11,374	•	12,645	•	•	1	1	1,271	12,645

VIPULORGANICS

ANNUAL 2017-18

ANNUAL 2017-18



Notes to the financial statements for the Year Ended 31st March, 2018

Gross block, accumulated depreciation and net block as per Previous GAAP as at April 1, 2016

		Gross Block	Accumulated de	preciation	Net block	
Prope	rty, plant and equipment			•		
	ry Land	16,465		-	16,465	
	ry Building	9,164		4,191	4,974	
	& Machinery	53,320		29,574	23,746	
	ture & Fixtures	7,141		3,456	3,686 5,407 656	
Vehic		11,636		6,229		
	Equipment	2,965		2,309		
Comp		2,466		2,137		
Total	Building	<u>635</u> 1,03,792		<u> </u>	<u>435</u> 55,697	
TOLAT	A	1,03,792		40,095.72		
				040000000000000000000000000000000000000	(Rs. In `000s)	
No		31	I st March, 2018	31 st March, 2017	1st April, 2016	
	n-current Investments:					
	estment in Subsidiaries					
-	Ily Paid Up, Caried At Cost)					
(a)	Investments in Equity Instruments	L				
	Investments in Equity Shares of Su					
	Equity Shares of Shree Ambika Na (Unquoted)	iturals Pvt. Ltd.	255	255	255	
	2550 (Prev.Yr. 2550) Equity Shares o	f Rs.100 each.				
(b)	Investments in Preference Shares					
. ,	Investments in Preference Shares of	of Subsidiaries:				
	100000 (Prev. Year 100000) 1.5%	Non-Cumulative	11,000	11,000	11,000	
	Optionally Convertible Preference S		11,000	11,000	11,000	
	Ambika Naturals Pvt. Ltd. (Unquoted)					
		Total	11,255	11,255	11,255	
No	n-Current Investments:					
	Investments in Equity Instruments					
(a)		in velue three or	0.700	C COC	5 000	
	Equity Shares (Quoted & carried at fa Profit & loss)	0	8,763	6,606	5,299	
(b)	Investments in Government Securi	ties :				
	Government Securities (Unquoted at	cost)	1	1	1	
	(Deposited with Government authoriti	es)				
(c)	Investments in Debentures:					
	Debentures (at Cost)		41	41	41	

Investment in Equity Shares (quoted) (fully paid up) at Fair Value through Profit and Loss

(Rs. In `000s)

			A	s at		
-	March 3	ch 31, 2018 March 31, 2017		April (April 01, 2016	
-	Units	Amount in (Rs.)	Units	Amount in (Rs.)	Units	Amount in (Rs.)
Arvind Ltd.(1000 (Prev.Yr. 1000) Equity shares Fully paid of Rs.10 Each)	1,000	385	1,000	394	1,000	273
Arvind Smartspaces Ltd.(100 (Prev.Yr. 100I) Equity shares Fully paid of Rs.10 Each)	100	18	100	9	100	8
Bodal Chemicals Ltd.(2500 (Prev.Yr. 2500) Equity shares Fully paid of Rs.2 Each)	2,500	304	2,500	401	2,500	183
Global Offshore Services Ltd.(8400 (Prev.Yr. 8400) Equity shares Fully paid of Rs.10 Each)	8,400	179	8,400	365	8,400	1,544
Gujarat State Fertilizers & Chemicals Ltd.(895 (Prev.Yr. 895) Equity shares Fully paid of Rs.2 Each)	895	102	895	117	895	58
Hotel Leela Ventures Ltd.(1000 (Prev.Yr. 1000) Equity shares Fully paid of Rs.2 Each)	1,000	17	1,000	16	1,000	18
J S W Energy Ltd.(1250 (Prev.Yr. 1250) Equity shares Fully paid of Rs.10 Each)	1,250	91	1,250	79	1,250	87
Kiri Industries Ltd.(500 (Prev.Yr. 500) Equity shares Fully paid of Rs.10 Each)	500	208	500	141	500	55
Mafatlal Industries Ltd.(346 (Prev.Yr. 346) Equity shares Fully paid of Rs.10 Each)	346	90	346	87	346	94
Navin Flourine International Ltd.(346 (Prev.Yr. 346) Equity shares Fully paid of Rs.10 Each)	1,730	1,334	346	1,053	346	584
NOCIL Ltd.(20,000 (Prev.20,000) Equity shares Fully paid of Rs.10 Each)	20,000	3,827	20,000	1,877	20,000	923
Novartis India Ltd. (500 (Prev.Yr. 500) Equity shares Fully paid of Rs.5 Each)	500	306	500	338	500	324
Pricol Ltd.(3000 (Prev.Yr. 3000) Equity shares Fully paid of Rs.1 Each)	3,000	258	3,000	238	3,000	128
Petronet LNG Ltd.(3000 (Prev.Yr. 3000) Equity shares Fully paid of Rs.10 Each)	6,000	1,388	3,000	1,209	3,000	752
Standard Industires Ltd.(9900 (Prev.Yr. 9900) Equity shares Fully paid of Rs.5 Each)	9,900	204	9,900	216	9,900	236
Vijaya Bank Ltd.(1000 (Prev.Yr. 1000) Equity shares Fully paid of Rs.10 Each)	1,000	52	1,000	69	1,000	31
F		8,763		6,606		5,299
					(F	Rs. In `000s)
	31 st	March, 201	8 31 st	March, 2017	1 st A	pril, 2016
6 Other Non Current Assets						
(Unsecured and considered good)						
Capital Advances-Related (Refer note 37)		20,47		20,475		20,475
Capital Advances-Others	. r	10,51		214		308
Deposits with Government Authorities and Others (F note 37 & 44)	leter	40,50)9	36,436		32,294
Loans and advances to related parties		4 - 4				
- Subsidiaries (Refer Note 37)		1,79		-		-
1	fotal	73,28	<u>s/</u>	57,125		53,077

(Rs. In `000s)

				(Rs. In `000s)
		31 st March, 2018	31 st March, 2017	1 st April, 2016
7	Inventories			
	(At cost or net realisable value whichever is lower)			
	(a) Raw materials	23,971	21,529	19,059
	(b) Finished goods	63,989	55,231	32,617
	Total	87,960	76,760	51,676
8	Trade receivables (Unsecured)			
	Considered Good			
	Overdue Trade Receivables	4,597	429	733
	Trade Receivables	2,76,911	1,45,277	1,01,819
	Total	2,81,508	1,45,706	1,02,552
9	Cash and Cash equivalents:			
	Balances with Scheduled Bank:			
	In Current Account	760	18,512	7,487
	In EEFC Account	0	0	0
	Cash in Hand	561	518	706
	Total	1,320	19,031	8,192
10	Other bank balances			
	Earmarked Balance			
	Unpaid Dividend Account	1,368	1,105	1,060
	In Fixed deposit	30,488	26,647	12,733
	Total	31,857	27,751	13,793
11	Other Financial assets			
	Accrued Interest	912	38	-
	Total	912	38	
12	Other current assets:			
12	(Unsecured and considered good)			
	Loans and advances to Related parties (refer Note no 37)	12,444	6,945	8,350
	Loans and advances to Employees	415	440	-
	Prepaid Expenses	978	6,155	3,626
	Balance with Government Authorities	010	0,100	0,020
	Excise	1,598	8,405	4,398
	GST	55,404	0,400	-,000
	MVAT Refund	5,502	7,039	6,330
	Service Tax	758	2,617	2,416
	Advances recoverable in cash or kind or for value to be	736	2,017	2,410
	received			
	Export Incentive	11,264	7,093	9,024
	Advance to Suppliers	8,020	8,180	447
	Others	2	4	4
	Total	96,385	46,878	34,596



(Rs. In `000s)

Nil

(Except no of shares)

	31 st March, 2018		31 st Marc	h, 2017	1 st April, 2016	
	No of shares	Amount	No of shares	Amount	No of shares	Amount
13 Equity Share capital:						
a) Equity Share capital						
Authorised Share Capital:						
Equity shares of Rs.10 each	1,00,00,000	1,00,000	1,00,00,000	1,00,000	70,00,000	70,000
<u>Issued, Subscribed and Fully</u> <u>Paid-up Shares:</u>						
Equity shares of Rs.10 each fully paid up	77,24,500	77,245	62,64,500	62,645	54,74,500	54,745
b) Reconciliation of the number of shares outstanding at the beginning and at the end of the reporting period.						
Outstanding at beginning of the year	62,64,500	62,645	54,74,500	54,745	54,74,500	54,745
Issued During the Year **	14,60,000	14,600	7,90,000	7,900	-	-
Balance as at End of Year	77,24,500	77,245	62,64,500	62,645	54,74,500	54,745

** Issued equity shares at a premium of Rs 30 per share on conversion of even no warrants issued on preferential basis .

c) Terms / rights attached to equity shares

Fully paid equity shares, which have a par value of Rs. 10/-, carry one vote per share and carry a right to dividends.

Dividends if recommend by the Board of Directors need approvals from the Shareholders at the Annual General Meeting. The Board of Directors may also declare interim dividends if in their judgement the position of the Company justifies.

During the year ended March 31, 2018, the amount of per share dividend recognised as Rs 0.80 (March 31, 2017 Rs. 0.80)

In the event of winding up / liquidation of the Company, the holder of equity shares will be entitled to receive a residual interest in proportion to the number of shares held by them at that time in the assets of the Company after deducting all of liabilities of the Company.

		31 st March, 2018		31 st March, 2017		1 st April, 2016	
	-	No of shares	% of Holding	No of shares	%	No of shares	%
d)	List of shareholders who holds more than 5% of equity shares in the company:						
	Name of the shareholders						
	Vipul P. Shah	9,26,100	11.99%	8,26,100	13.19%	7,26,100	13.26%
	Mihir V. Shah	11,60,600	15.02%	10,60,600	16.93%	9,60,600	17.55%
	Vatsal V. Shah	6,86,050	8.88%	5,86,050	9.36%	4,86,050	8.88%
	Mita V. Shah	4,39,500	5.69%	3,39,500	5.42%	2,39,500	4.37%
	Jaya P. Shah	4,39,500	5.69%	2,50,000	3.99%	-	0.00%
		36,51,750	47.27%	30,62,250	48.88%	24,12,250	44.06%

e) Aggregate number of shares issued during last five years pursuant to Stock Option Plans of the Company

f) Aggregate number of bonus shares issued, shares issued for consideration other than cash and shares Nil bought back during the period of five years immediately preceding the reporting date

				(Rs. In `000s)
		31 st March, 2018	31 st March, 2017	1 st April, 2016
14	Other Equity			
	Capital Reserve	6,278	6,278	6,278
	Securities Premium	96,978	53,178	29,478
	General Reserve	9,010	9,010	9,010
	Retained Earnings	66,162	49,634	40,693
	Total	1,78,428	1,18,100	85,458
	Reserves and surplus:			
4.1	Capital Reserve			
	Balance at beginning of year	6,278	6,278	
	Balance at end of year	6,278	6,278	
4.2	Securities Premium Account:			
	Balance at beginning of year	53,178	29,478	
	Add /Less: Premiun on Issue Of Equity Shares	43,800	23,700	
	Balance at end of year	96,978	53,178	
4.3	General Reserve			
	Balance at beginning of year	9,010	9,010	
	Balance at end of year	9,010	9,010	
4.4	Retained Earnings			
	Balance at beginning of year	49,634	40,693	
	Add: Profit after Tax for the year	22,655	15,879	
	Less: Appropriations:			
	Tax Adjustments & Others	(95)	(1,705)	
	Dividend - Final	(5,012)	(4,380)	
	Corporate Dividend Tax thereon	(1,020)	(852)	
	Balance at end of year	66,162	49,634	
	Proposed dividend on equity shares not recognised			
	Final dividend for the year ended Rs. 0.8 per share (PY Rs. 0.8 per share)	6,180	5,012	
	Dividend distribution tax on proposed dividend	1,258	1,020	
15	Advance Subscription against share warrants Preferential Share Warrant			
	14,60,000 (Previous year 22,50,000) Preferential Share warrant paid up Rs. 10 each	14,600	22,500	
	Less : 14,60,000 (Previous Year 7,90,000) Preferential Share Warrant converted into Equity Shares	14,600	7,900	
		-	14,600	

The Company had alloted 12,50,000 warrants to promoters & 10,00,000 warrants to non-promoter on 6th July, 2016 on preferential basis, convertible into equity shares of Rs. 10/- each fully paid up. The holders of warrants had a right to apply for one equity shares of Rs. 10/- each at a premium of Rs. 30/-within a period 18 months from the date of allotment. Against this, company had received Rs.10 per warrant.

(Rs. In `000s)

(Rs. In `000s)

Notes to the financial statements for the Year Ended 31st March, 2018

		31 st March, 2018	31 st March, 2017	1 st April, 2016
16	Long term borrowings:			
	Secured Loans			
	Term Loan from Bank			
	Loan from Bank Against Vehicles	-	1,010	1,982
	Loan from Bank Against Proposed Plant & Machinery / Factory Building Tarapore	17,234	2,957	-
	Total	17,234	3,967	1,982

Term Loans from Banks-Against Vehicles

Rs. Nil ('000) (Previous Year Rs.Nil ('000) secured by hypothecation of vehicles from Axis Bank Ltd. Equal monthly instalments over the period of loan by 15th September,2016 and carry interest rate of 9.75 % p.a.

Rs. Nil ('000) (Previous Year Rs.1009('000) secured by hypothecation of vehicles from HDFC Bank Ltd. Equal monthly instalments over the period of loan by 5th February ,2019 and carry interest rate of 10.01 % p.a.

Rs. Nil ('000) (Previous Year Rs.Nil ('000) secured by hypothecation of vehicles from Vijaya Bank Ltd. Equal monthly instalments over the period of loan by 21st November, 2017 and carry interest rate of 11.8 % p.a.

Term Loan from Bank Against Proposed Plant & Machinery /Factory Building Tarapore

Rs. 20938('000) (Previous Year Rs.2957 ('000)) secured by hypothecation of Proposed Plant & Machinery and Factory Building at Tarapore wherein in Term Ioan sanctioned for Rs 700 Lakhs principal payable in equal monthly installment of Rs. 11.67 Lakhs over period of 60 months after initial moratorium period of 1 year from date of disbursement from Vijaya Bank Ltd. and carry interest rate of 11.45 % p.a.

		31 st March, 2018	31 st March, 2017	1 st April, 2016
17	Non Current Provision			
	Provision for Gratuity	264	264	269
	Total	264	264	269
18	Deferred Tax Liabilities			
	Major components of deferred tax are:			
	Related to Property ,Plant & Equipment	1,516	2,133	2,625
	Others	(14)	(83)	(68)
	Net Deferred Tax Liability	1,502	2,050	2,557
19	Short-term borrowings:			
	Loans repayable on demand			
	From banks			
	Secured	1,66,215	99,484	62,193
	Total	1,66,215	99,484	62,193

The working capital facilities from Banks are secured by way of Hypothication of Stock and Book Debts. The above loans also covered by following colateral securities as under:-

- i) EMDTD of land property & building with machinery/electricals installation situated at Plot no 12 ,Survey no 35,Dewan & Sons Industrial Estate,Palghar
- ii) Land & Building along with machineries at Plot no.11, Diwan & Sons Industrial Estate ,Palghar.
- iii) Land & Building along with machineries at Plot no 10 & 16, Diwan & Sons Ind.Est.Palghar & Machinery at Plot no 10 of Jayshree Chemicals.
- iv) Factory Land at Plot no T-1115 , Tarapur Industrial Area, Village Pamtembhi , Taluka Palghar, Thane
- vi) Also covered in personal guarantee of 2 directors & corporate guarantee of Jayshree Chemicals.

1

1

1

Notes to the financial statements for the Year Ended 31st March, 2018

		31 st March, 2018	31 st March, 2017	1 st April, 2016
20	Trade payables			
	Total Outstanding Dues -Micro and small enterprises	-	-	-
	Total Outstanding Dues -Other than micro & small enterprises **	2,28,541	1,42,869	1,01,840
	Acceptances	6,416	10,266	14,928
	Total	2,34,957	1,53,135	1,16,768

** The Company does not possess information as to which of its suppliers are Micro, Small and Medium Enterprises, as defined in the Micro, Small and Medium Enterprises Development Act, 2006 to whom the Company owes any amount .However, the Company has not received any claims for interest from any of the suppliers.

			31 st March, 2018	31 st March, 2017	1 st April, 2016
21	Other Financial Liabilities:				
	Creditors for Fixed Assets & Provision for Expens	ses	8,684	632	372
	Current Matuirty of long term		4,714	1,085	3,228
	Unclaimed Dividend		1,400	1,104	1,055
	Financial liability on account of derivatives		453	-	-
	Deposit from Dealers		200	50	50
		Total	15,451	2,872	4,706
22	Other current liabilities:				
	Advance from Customers		2,967	1,903	3,672
	Duties & taxes		3,184	2,311	1,462
		Total	6,151	4,214	5,135
23	Short-term provisions:				
	Provision for Tax		11,631	4,908	3,638
		Total	11,631	4,908	3,638
					(Rs. In `000s)
				31 st March, 2018	31 st March, 2017
24	Revenue from operations				
	Export sales			6,77,365	4,69,400
	Local sales (Including Excise Duty)			96,892	95,023
	Export incentives			21,652	15,508
	(Dyestuff, Organic Pigments and Intermediate	es)			
			Total	7,95,908	5,79,932
	In accordance with the requirements of Ind AS, 31 st March, 2018 is net of Goods & Service Tax the year ended 31 st March, 2017 is inclusive of and excise duty on sale of goods for the year en comparable with corresponding figures for the pro-	(GST). He excise d ided 31 st M	owever, revenue for uty. Hence revenue March, 2018 are not		
25	Other income:				
	Interest on Deposit with Banks & Others			1,966	1,086
	Interest on Security Deposit-IND AS			2,757	2,498
	Dividend on Investments			91	64
	Exchange Gain/Loss			6,514	-
	-				
	Sundry Balance writen back			-	594
	-		Total	- 2,156 13,485	594 <u>1,307</u> 5,549

(Rs. In `000s)



				(Rs. In `000
			31 st March, 2018	31 st March, 2017
26	a) Cost of materials consumed			
	(Chemicals & Others)			
	Opening Stock		21,529	19,059
	Add: Purchases		1,96,847	1,69,510
	Less: Closing Stock	T .(.)	23,971	21,529
	b) Durch sons of Ofenda in Turch	Total	1,94,404	1,67,040
	b) Purchases of Stock-in-Trade		4 00 470	0.04.07
	Dyestuff , Organic Pigments and Intermediates	Total	4,20,479	2,64,37
		Total	4,20,479	2,64,37
27	Changes in Inventories of Stock-in-Trade			
	Inventories at the end of the year			
	Dyestuff , Organic Pigments and Intermediates		63,989	55,23
		Sub-total (A)	63,989	55,23
	Inventories at the beginning of the year			
	Dyestuff , Organic Pigments and Intermediates		55,231	32,61
		Sub-Total (B)	55,231	32,61
		(A) -(B)	(8,758)	(22,614
28	Employee benefits expense:			
	Salaries, Wages, Bonus and Gratuity		27,144	23,01
	Employees' Welfare Expenses		617	49
		Total	27,762	23,50
29	Finance costs:			
29	Bank Interest		8,574	4,96
	Bank Charges-Processing Fees		293	4,50
	Other Interest		150	53
		Total	9,017	6,12
		Total		
80	Depreciation			
	Depreciation Expenses(Refer note no 4)		6,766	7,50
		Total	6,766	7,50
81	Other Expenses			
	Power and Fuel		18,269	16,10
	Factory Rent		7,347	7,34
	Factory Expenses		4,710	4,06
	Labour & Transport		20,373	16,43
	Repairs & Maintenance		8,052	6,30
	Packing Material		7,405	7,41
	Export Clearing ,Freight & Forwarding		12,752	8,57
	Professional & Legal Charges		9,812	5,62
	Travelling Expenses		7,195	7,72
	Insurance Charges		3,966	3,03
	Rent ,Rates & Electricity		3,210	2,87
	Donation		423	56
	Auditors Remuneration (Refer note no 35)		453	1,10

32

33

34

31st March, 2017

31st March, 2018

(Rs. In `000s)

Notes to the financial statements for the Year Ended 31st March, 2018

	51 Warch, 2010	51 Warch, 2017
Exchange Gain /Loss	-	(50)
Commission	4,468	3,984
Loss on sales of assets	15	-
Miscellaneous/ Office Expenses	15,263	13,961
Bad Debts	92	310
Compensation to Customer (Refer Note no 43)	-	672
Total	1,23,805	1,06,034
Reconciliation of effective tax rate		
A reconciliation of income tax expense as included in the statement of profit and loss to the amount computed by applying the weighted average enacted income tax rate to income before income taxes is summarized below:		
Profit before tax	33,937	23,672
Weighted average enacted tax rates in India	33.06%	33.06%
Computed tax expense	11,220	7,826
Tax effect of:		
Deduction under Chapter VI A	(70)	(109)
Exemption of profit link incentives	(613)	(281)
Other exempt income	(30)	(21)
Others-Interest	776	378
Actual Tax Expense	11,282	7,793
Current Tax	11,830	8,300
Defered tax	(548)	(507)
Tax expense reported in the statement of profit and loss	11,282	7,793
Earnings per share:		
The Numerators and denominators used to calculate Earnings per Share:		
Nominal Value of Equity Share (Rs.) Rs.	10/-	10/-
Net Profit available for equity shareholders(Rs.In lacs) = (A) Rs.	22,655	15,879
Weighted Average number of shares outstanding during the year - (B) Nos.	66,99,240	54,74,500
Basic and Diluted Earnings Per Share (Rs.) - (A) / (B) Rs.	3.38	2.90
	31 st March, 2018	31 st March, 2017
Contingent liabilities and Commitments:		
(i) Contingent Liabilities		
(a) Income tax matters not acknowledged as debt	371	371
(b) Dues Raised by M.S.E.B which is protested by Company.	250	250
(c.) Sales Tax demands disputed by the Company relating to forms etc.	105	105
(Future Cashflows in respect of above are determinable only on receipt of Judgements/decision pending with various forums /authorities. The		

significant liability to crystalize.)		
Total	726	726
(ii) Commitment		
(a) Estimated amount of contracts remaining to be executed on capital account and not provided for.	2000	500
	2000	500

company is hopeful of succeeding & as such does not expect any



			(Rs. In `000s)
		31 st March, 2018	31 st March, 2017
35	Payments to Auditors for the year*		
	Auditors' Remuneration & Expenses (including Tax)		
	(a) As Auditors	385	443
	(b) For Tax Audit	0	213
	(c) Certification and Other matters	68	367
	(d) Taxation Matters	0	84
	* Previous year's payments represents those in respect of the erstwhile statutory auditors.		
	Total	453	1107

36 Based on the guiding principles given in Ind AS 108 - "Operating segments", the Company is primarily engaged in the business of Dyesstuff, Organic Pigments & Organic Intermediates. As the Company's business activity falls within a single primary business segment, the disclosure requirements of Ind AS-108 in this regard are not applicable.

37 Derivative Instruments and Unhedge Foreign Currency exposure

Derivative Outstanding as at the Reporting date

	As on Marc	As on March 31, 2018		ch 31, 2017
	Amount in base	Amount in base Amount in INR Ar		Amount in INR
	currency		currency	
	USD '000		USD '000	
Forward contract to sell USD	1,803	1,17,115	-	-

Above derivative instrument have been acquired for hedging purpose

Particulars of Unhedged Foreign Currency Exposures as at the Reporting date

	As on March 31, 2018		As on March 31, 2017		
	Amount in base currency	Amount in INR	Amount in base currency	Amount in INR	
	USD '000		USD '000		
Trade receivable	2,086	1,35,504	1981	1,28,448	
Trade payables & borrowings	408.471	26,538	689	44,690	

38 **Related Party Disclosures**

L

Related parties with whom transactions have taken place during the year:

- List of Related Parties
 - Subsidiary Company a) Shree Ambika Naturals Pvt. Ltd.
 - b) Key Management Personal (KMP) Mr V. P. Shah Dr. S. N. Sahai Mr Prasannakimar Gawde Mr Jagdeep Mehta
 - Ms Trupti Shah
 - Relatives of KMP
 - c) Ms. Jaya P. Shah V. P. Shah HUF Ms Mita V Shah Mr Mihir V Shah Mr Vatsal V Shah

(Do In `000o)

Notes to the financial statements for the Year Ended 31st March, 2018

 d) Other Related Parties (Entities in which (KMP) or their relatives have significant influence) Jayshree Chemicals
 Efferchem Pvt Ltd
 Zeon Chemical industries LLP
 Ganesh Tiles & Marble Industries
 Amar Trading Corporation
 Standardcon Pvt.Ltd.

II Transaction with Related Parties & Outstanding Balance as on 31st March, 2018

					(Rs. In '000s)
Nature of transaction	Year	Subsidiary	Key	Relatives of	Entities where
			Management	KMP	Significant
			Personnel		Influence
Purchase /Services	2017-2018	6,455	-	300	45,158
	2016-2017	381	-	2,009	25,651
Sale/Services/Interest	2017-2018	5,280	-	-	10,478
	2016-2017	36	-	-	8,753
Share/Warrant Subcription received	2017-2018	-	3,000	12,000	-
	2016-2017	-	5,000	27,000	-
Mangerial Remuneration /Salary/	2017-2018	-	6,122	2,180	-
Sitting Fees	2016-2017	-	5,464	1,810	-
Balance Receivable/(Payable)	31-03-2018	1,792	-	20,401	38,518
	31-03-2017	(1,930)	(129)	20,465	34,370
	31-03-2016	(5,517)	(107)	20,420	33,001

39 Financial Instruments - Accounting Classifications and Fair Value Measurements

(Rs. In `000s)

The fair values of the financial assets and liabilities are included at the amount at which the instrument could be exchanged in a current transaction between willing parties, other than in a forced of liquidation sale.

The following methods and assumptions were used to estimate the fair values:

Fair value of cash and cash equivalent, bank balances other than cash and cash equivalent, trade receivables, trade payables, other current financial liabilities approximate their carrying amounts largely due to the short-term maturities of these instruments.

	Total	Carrying value at Amortised cost	Carrying value at Fair value through Profit & loss		
As at April 01, 2016			Level 1	Level 2	Level 3
Financial assets					
Non-current Investments	16,596	11,297	5,299	-	-
Trade Receivables	1,02,552	1,02,552	-	-	-
Cash and cash equivalents	8,192	8,192	-	-	-
Other bank balances	13,793	13,793	-	-	-
Total	1,41,133	1,35,834	5,299	-	-
Financial liabilities					
Other non-current financial liability	1,982	1,982	-	-	-
Trade and other payables	1,16,768	1,16,768	-	-	-
Other current financial liabilities	66,898	66,898	-	-	-
Total	1,85,648	1,85,648	-	-	-



В

С

Notes to the financial statements for the Year Ended 31st March, 2018

	Total	Carrying value at Amortised cost	Carrying value at Fair value th Profit & loss		ue through
As at March 31, 2017			Level 1	Level 2	Level 3
Financial assets					
Non-current Investments	17,903	11,297	6,606	-	-
Trade Receivables	1,45,706	1,45,706	-	-	-
Cash and cash equivalents	19,031	19,031	-	-	-
Other bank balances	27,751	27,751	-	-	-
Other Financial Assets	38	38	-	-	-
Total	2,10,428	2,03,822	6,606	-	-
Financial liabilities					
Other non-current financial liability	3,967	3,967	-	-	-
Trade and other payables	1,53,135	1,53,135	-	-	-
Other current financial liabilities	1,02,355	1,02,355	-	-	-
Total	2,59,457	2,59,457	-	-	-
			(Rs. In `00		s. In `000s)
	Total	Carrying value at		lue at Fair val	ue through
		Amortised cost		Profit & loss	1
As at March 31, 2018			Level 1	Level 2	Level 3
Financial assets					
Non-current Investments	20,059	11,297	8,763	-	-
Trade Receivables	2,81,508	2,81,508	-	-	-
Cash and cash equivalents	1,320	1,320	-	-	-
Other bank balances	31,857	31,857	-	-	-
Other Financial Assets	912	912	-	-	-
Total	3,35,656	3,26,893	8,763	-	-
Financial liabilities					
Other non-current financial liability	17,234	17,234	-	-	-
Trade and other payables	2,34,957	2,34,957	-	-	
Other current financial liabilities	1,81,666	1,81,212	-	453	.
Total	4,33,857	4,33,403	-	453	-

During the reporting period ending 31 March 2018 and 31 March 2017, there was no transfer between level 2 and level 3 fair value measurements.

Valuation techniques used to determine fair value

Туре	Specific valuation techniques
Non-current investments - others	The use of quoted market prices available.
Financial liabilties on account of derivatives	Fair value is determined using the quotes obtained from the banks.

40 Financial risk management objectives and policies

The Company has exposure to the following risks arising from financial instruments:

- Credit risk;
- Liquidity risk; and
- Market risk

The Company's board of directors has overall responsibility for the establishment and oversight of the Company's risk management framework. The board of directors has established Audit Committee, which is responsible for developing and monitoring the Company's risk management policies. The committee reports to the board of directors on its activities.

The Company's risk management policies are established to identify and analyse the risks faced by the Company, to set appropriate risk limits and controls and to monitor risks and adherence to limits. Risk management policies and systems are reviewed periodically to reflect changes in market conditions and the Company's activities. The Company, through its training, standards and procedures, aims to maintain a disciplined and constructive control environment in which all employees understand their roles and obligations.

i) Credit risk

Credit risk is the risk of financial loss to the Company if a customer or counterparty to a financial instrument fails to meet its contractual obligations, and arises principally from the Company's receivables from customers. The carrying amount of following financial assets represents the maximum credit exposure.

Trade & Other receivable

Credit risk arises from the possibility that counter party may not be able to settle their obligations as agreed. To manage this, the Company periodically assesses the financial reliability of customers, taking into account the financial condition, current economic trends, including the default risk of the industry and country in which customers operate and analysis of historical bad debts and ageing of accounts receivable. Individual risk limits are set accordingly.

Credit risk on its receivables is recognised on the statement of financial position at the carrying amount of those receivable assets, net of any provisions for doubtful debts. Receivable balances are monitored on a monthly basis with the result that the Company's exposure to bad debts is not considered to be material. The Company reviews the recoverable amount of each individual trade debt at the end of the reporting period to ensure that adequate impairment losses are made for irrecoverable amounts.

Impairment

Ageing of trade and other receivables that were not impaired was as folows:

(Rs. In `000s)

	31 st March, 2018	31 st March, 2017	1 st April, 2016
Considered Good			
0-12 Months	2,76,911	1,45,277	1,01,819
More Than 1 year	4,597	429	733
Carrying Amount of receivable	2,81,508	1,45,706	1,02,552

Management believes that the unimpaired amounts that are past due by more than 1 year are collectible in full, based on historical payment behaviour and extensive analysis of customer credit risk, including underlying customers' credit ratings wherever available.

Financial assets are written off when there is no reasonable expectation of recovery, such as a debtor failing to engage in a repayment plan with the Company. Where receivables have been written off, the Company continues to engage in enforcement activity to attempt to recover the receivable due. Where recoveries are made, these are recognised in profit or loss.

Cash & Cash Equivalents

Credit risk on cash and cash equivalents and other deposits with banks is limited as the Company generally invests in deposits with banks with high credit ratings assigned by external credit rating agencies; accordingly the Company considers that the related credit risk is low. Impairment on these items is measured on the 12-month expected credit loss basis.

ii) Liquidity risk

Liquidity risk is the risk that the Company will encounter difficulty in meeting the obligations associated with its financial liabilities that are settled by delivering cash or another financial asset. Ultimate responsibility for liquidity risk rest with the management, which has established an appropriate liquidity risk framework for the management of the Company's short term, medium-term and long term funding and liquidity management requirements. Management monitors the Company's net liquidity position through rolling forecast on the basis of expected cash flows without incurring unacceptable losses or risking damage to the Company's reputation.

The table below provides details regarding the remaining contractual maturities of financial liabilities at the reporting date based on contractual undiscounted payments.

Notes to the financial statements for the Year Ended 31st March, 2018

Financial Liabilities	As at 1 st April, 2016			
	Less than 1 year	More than 1 year	Total	
Other non-current financial liability	-	1,982	1,982	
Trade and other payables	1,16,768	-	1,16,768	
Other current financial liabilities	66,898	-	66,898	
Total Financial Liabilities	1,83,666	1,982	1,85,648	

Financial Liabilities	As at 31 st March, 2017			
	Less than 1 year	More than 1 year	Total 3,967	
Other non-current financial liability	-	3,967		
Trade and other payables	1,53,135	-	1,53,135	
Other current financial liabilities	1,02,355	-	1,02,355	
Total Financial Liabilities	2,55,490	3,967	2,59,457	

Financial Liabilities	As at 31 st March, 2018			
	Less than 1 year	More than 1 year	Total 17,234	
Other non-current financial liability	-	17,234		
Trade and other payables	2,34,957	-	2,34,957	
Other current financial liabilities	1,81,666	-	1,81,666	
Total Financial Liabilities	4,16,623	17,234	4,33,857	

iii) Market risk

Market risk is the risk of loss of future earnings, fair values or future cash flows that may result from a change in the price of a financial instrument. The value of a financial instrument may change as a result of changes in the interest rates, foreign currency exchange rates, equity prices and other market changes that affect market risk sensitive instruemtns. Market risk is attributable to all market risk sensitive financial instruments including investments and deposits, foreign currency receivables and payables.

The Company manages market risk through a treasury department, which evaluates and excercises independent control over the entire process of market risk management. The treasuy department recommends risk management objectives and policies, which are approved by Management and the Audit Committee. The activities of this department include management of cash resources, implementing hedging strategies for foreign currency exposures and ensuring compliance with market risk limits and policies.

a) Foreign currency risk

The Company undertakes transactions denominated in foreign currencies; consequently, exposure to exchange rate fluctuations arise. The Company is exposed to currency risk significantly on account of its trade payables, borrowings and other payables denominated in foreign currency. The functional currency of the Company is Indian Rupee. The Company currently hedge its foreign currency risk by taking foreign exchange forward contracts.

Foreign currency exposure	Currency	31 st March, 2018	31 st March, 2017	1 st April,2016
Trade receivables & Advance	USD in '000	3,904	2,021	1,337
Net exposure to foreign currency risk (assets)		3,904	2,021	1,337
Trade payables	USD in '000	234	338	305
Current Borrowings	USD in '000	175	351	519
Other financial liabilities	USD in '000	44	30	55
Net exposure to foreign currency risk (liabilities)	USD in '000	453	719	880
Rupee Conversion Rate		64.97	64.85	66.63

Foreign currency sensitivity

The Company is exposed to the currencies as mentioned above. The following table details the Company's sensitivity to a 5% increase and decrease in the INR against the relevant foreign currencies. The sensitivity analysis includes only outstanding foreign currency denominated monetary items and adjusts their translation at the period end for a 5% change in foreign currency rates. A reasonably possible strengthening (weakening) of the Indian Rupee against other currencies at March 31 would have affected the measurement of financial instruments denominated in US dollars and affected equity and profit or loss by the amounts shown below. This analysis assumes that all other variables, in particular interest rates, remain constant and ignores any impact of forecast sales and purchases.

Foreign currency	31 st March, 2018		31 st March, 2017	
	5%	5%	5%	5%
	Weakening	Strengthening	Weakening	Strengthening
USD	11,211	(11,211)	4,224	(4,224)
Increase / (decrease) in profit and loss	11,211	(11,211)	4,224	(4,224)

b) Interest rate risk

Interest rate risk can be either fair value interest rate risk or cash flow interest rate risk. Fair value interest rate risk is the risk of changes in fair values of fixed interest bearing financial assets or borrowings because of fluctuations in the interest rates, if such assets/borrowings are measured at fair value through profit or loss. Cash flow interest rate risk is the risk that the future cash flows of floating interest bearing borrowings will fluctuate because of fluctuations in the interest rates.

Exposure to interest rate risk

The Company's interest rate risk arises from borrowings. The interest rate profile of the Company's interestbearing borrowings is as follows:

	31 st March, 2018	31 st March, 2017	1 st April,2016
Current Borrowings			
Variable rate borrowings	1,70,929	1,00,569	65,421
	1,70,929	1,00,569	65,421

Interest rate risk sensitivity

The below mentioned sensitivity analysis is based on the exposure to interest rates for floating rate borrowings. For this it is assumed that the amount of the floating rate liability outstanding at the end of the reporting period was outstanding for the whole year. If interest rate had been 50 basis points higher or lower, other variables being held constant, following is the impact on profit.

	31 st March, 2018		31 st March, 2017	
_	50 bp increase	50 bp decrease	50 bp increase	50 bp decrease
Impact on profit	(855)	855	(503)	503
Increase / (decrease) in profit and loss	(855)	855	(503)	503

41 Capital management

The Company manages its capital to ensure that the Company will be able to continue as going concerns while maximizing the return to stakeholders through the optimization of the debt and equity balance. For the purpose of the Company's capital management, capital includes issued equity capital and all other equity reserves attributable to the equity holders of the Company and borrowings.

The Company manages its funds in a manner that it achieve maximum returns (net of taxes) with minimum risk to the capital and consider the liquidity concerns for its working capital requirements.

	31 st March, 2018	31 st March, 2017	1 st April,2016
Borrowings (long-term and short-term borrowings including current maturities)	1,70,929	1,00,569	65,421
Cash & Cash Equivalent includind Other current financial asset	34,089	46,820	21,985
Adjusted net debt	1,36,840	53,749	43,436
Total Equity	2,55,673	1,95,345	1,40,203
Adjusted net debt to equity ratio	0.54	0.28	0.31

42 In compliance with Ind AS 27 "Separate Financial Statements" the required information is as under

Indian Subsidiary	Percentage of ownership Interest as on			
	31 st March, 2018	31 st March, 2017	1 st April,2016	
Shri Ambika Naturals Private Ltd	56.04%	56.04%	56.04%	

43 During the previous year ,Export Customer was allowed compensation/discount of Rs. 672 ('000) to compensate against loss incurred at the time of remitance against our Export receivables.

- 44 The Company has deposits of Rs.74 lacs with the Pyrates Phosphates & Chemicals Ltd(PPCL) which is overdue. However the company has filed a suit with District Court and for the same District Court has given the ruling in favour of the Company by the way of decree. The Company has now filled an application for the execution of the preferential claim for the decree against PPCL and as per the latest order given by the Honourable High Court Patna, it has been decided that the claim may be considered upon liquidation / disposal of all the assets of PPCL. In view of that, the management has not made any provision for doubtful deposits.
- 45 In the opinion of the Board of Directors to the best of Knowledge and belief all the current assets, loans and advances have been stated at realisable value at least of an amount equal to the amount at which they are stated in Balance Sheet which are subject to reconciliation and confirmation, necessary adjustment if required will be after reconciliation.
- **46** Previous year figures are regrouped / re classified wherever necesarry to correspond with current year classification / disclosure.
- 47 The previous years Financial Statements were audited by a firm other than R. A. Kuvadia & Co.

In terms of our report attached. For R. A. Kuvadia & Co. Chartered Accountants Firm Registration No. 105487W

R. A. Kuvadia Proprietor Membership No. 040087

Mumbai Dated : 30th May, 2018 For and on behalf of the Board of Directors Vipul Organics Limited

Vipul P. Shah Managing Director DIN: 00181636 Dr. Shiv Nath Sahai Whole-Time Director & CFO DIN: 00332652



Independent Auditor's Report

To the Members of Vipul Organics Limited

Report on the Audit of the Consolidated Ind AS Financial Statements

We have audited the accompanying Consolidated Ind AS Financial Statements of Vipul Organics Limited ("the Holding Company") and its subsidiary (the Holding Company and its subsidiary together referred to as "the Group"), which comprise the Consolidated Balance Sheet as at 31st March,2018 and Consolidated Statement of Profit and Loss (including Other Comprehensive Income) the Consolidated Cash Flow statement and the Consolidated Statement of Changes in Equity for the year then ended, and a summary of significant accounting policies and other explanatory information.

Management's Responsibility for Consolidated Ind AS Financial Statements

The Holding Company's Board of Directors is responsible for the matters stated in Section 134(5) of the Companies Act, 2013 ("the Act") with respect to the preparation of these Consolidated Ind AS financial statements that give a true and fair view of the Consolidated financial position, Consolidated financial performance(including Other Comprehensive Income), Consolidated cash flows and Consolidated changes in equity of the Group in accordance with the accounting principles generally accepted in India, including the Indian Accounting Standards specified under section 133 of the Act.

This responsibility also includes maintenance of adequate accounting records in accordance with the provisions of the Act for safeguarding the assets of the Group and for preventing and detecting frauds and other irregularities; selection and application of appropriate accounting policies; making judgments and estimates that are reasonable and prudent; and design, implementation and maintenance of adequate internal financial controls, that were operating effectively for ensuring the accuracy and completeness of the accounting records, relevant to the preparation and presentation of the Consolidated Ind AS financial statements that give a true and fair view and are free from material misstatement, whether due to fraud or error.

Auditors' Responsibility

Our responsibility is to express an opinion on these Ind AS financial statements based on our audit.

We have taken into account the provisions of the Act, the accounting and auditing standards and matters which are required to be included in the audit report under the provisions of the Act and the Rules made thereunder.

We conducted our audit of the Ind AS financial statements in accordance with the Standards on Auditing specified under Section 143(10) of the Act. Those Standards and pronouncement require that we comply with ethical requirements and plan and perform the audit to obtain reasonable assurance about whether the Ind AS financial statements are free from material misstatement.

An audit involves performing procedures to obtain audit evidence about the amounts and the disclosures in the Ind AS financial statements. The procedures selected depend on the auditor's judgment, including the assessment of the risks of material misstatement of the financial statements, whether due to fraud or error. In making those risk assessments, the auditor considers internal financial control relevant to the Holding Company's preparation of the financial statements that give a true and fair view in order to design audit procedures that are appropriate in the circumstances, An audit also includes evaluating the appropriateness of the accounting policies used and the reasonableness of the accounting estimates made by the Holding Company's Board of Directors, as well as evaluating the overall presentation of the Consolidated Ind AS financial statements.

We believe that the audit evidence we have obtained is sufficient and appropriate to provide a basis for our audit opinion on the Ind AS financial statements.

Opinion

In our opinion and to the best of our information and according to the explanations given to us, the aforesaid Consolidated Ind AS financial statements give the information required by the Act in the manner so required and give a true and fair view in conformity with the accounting principles generally accepted in India, of the state of affairs of the Group as at 31 March 2018, its profits including other comprehensive income, its cash flows and changes in equity for the year ended on that date.

Other Matter

- 1) We did not audit the financial statements of a subsidiary, whose financial statements reflect total assets of Rs. 8955('000) as at 31st March, 2018, total revenues of Rs. 8163('000) and cash inflows amounting to Rs. 13('000) for the year ended on that date, as considered in the Consolidated Ind AS Financial Statements. These financial statements have been audited by other auditors whose reports have been furnished to us by the Management and our opinion on the Consolidated Ind AS Financial Statements, in so far as it relates to the amounts and disclosures included in respect of these subsidiaries and our report in terms of sub-section (3) of Section 143 of the Act, in so far as it relates to the aforesaid subsidiaries is based solely on the reports of the other auditors.
- 2) The comparative financial information for the transition date opening balance sheet as at 1st April 2016 and 31st March 2017 prepared in accordance with Ind AS included in these Consolidated financial statements, is based on the previously issued statutory financial statements for the year ended 31st March 2016 and 31st March 2017 prepared in accordance with Accounting Standards prescribed under Section 133 of the Act, read with Rule 7 of the Companies (Accounts) Rules, 2014 on which predecessor auditor has issued unmodified opinion and have been adjusted for the differences in the accounting principles adopted by the Holding Company on transition to Ind AS.



Our opinion is not modified in respect of above matter.

Report on Other Legal and Regulatory Requirements

- 2. As required by Section 143 (3) of the Act, we report that:
 - (a) we have sought and obtained all the information and explanations which to the best of our knowledge and belief were necessary for the purposes of our audit.
 - (b) in our opinion proper books of account as required by law have been kept by the Holding Company so far as it appears from our examination of those books;
 - (c) the Consolidated Balance Sheet, Consolidated Statement of Profit and Loss (including other Comprehensive Income), Consolidated Cash Flow Statement and the Consolidated Statement of Changes in Equity dealt with by this report are in agreement with the books of account;
 - (d) in our opinion, the aforesaid Consolidated Ind AS financial statements comply the Indian Accounting Standards specified under Section 133 of the Act, read with relevant rules thereunder;
 - (e) on the basis of the written representations received from the directors as on 31st March,2018 taken on record by the Board of Directors, none of the directors is disqualified as on 31st March,2018 from being appointed as a director in terms of Section 164 (2) of the Act; and
 - (f) With respect to the adequacy of the internal financial controls with reference to financial statements of the Holding Company and the operating effectiveness of such controls, we give report in "Annexure A".
 - (g) with respect to the other matters to be included in the Auditor's Report in accordance with Rule 11 of the Companies (Audit and Auditors) Rules, 2014, in our opinion and to the best of our information and according to the explanations given to us:
 - i. The Consolidated Ind AS Financial Statements has disclosed impact of pending litigation on its consolidated financial position of the Group.(refer note 34 on contingent liabilities).
 - ii. The Group did not have any long-term contracts including derivative contracts for which there were any material foreseeable losses.
 - iii. There has been no delay in transferring amounts, required to be transferred ,to the Investor Education and Protection Fund by the Holding Company and its subsidiary company.

For R. A. Kuvadia & Co. Chartered Accountants Firm Reg. No. 105487W

ANNUAL 2017-18

Place: Mumbai Date: 30th May, 2018 R. A. Kuvadia Proprietor Membership No. 040087

"Annexure A" to the Independent Auditor's Report to members of Vipul Organics Limited

of even date on the Consolidated Ind AS Financial Statements

Report on the Internal Financial Controls under Clause (i) of Sub-section 3 of Section 143 of the Companies Act, 2013 ("the Act")

We have audited the internal financial controls over financial reporting of Vipul Organics Limited ("the Holding Company") and its subsidiary company as of 31st March,2018 in conjunction with our audit of the Consolidated Ind AS financial statements of the Group for the year ended on that date.

Management's Responsibility for Internal Financial Controls

The respective Board of Directors of the Holding Company and its subsidiary company are responsible for establishing and maintaining internal financial controls based on the internal control over financial reporting criteria established by the respective Company considering the essential components of internal control stated in the Guidance Note on Audit of Internal Financial Controls Over Financial Reporting issued by the Institute of Chartered Accountants of India.

These responsibilities include the design, implementation and maintenance of adequate internal financial controls that were operating effectively for ensuring the orderly and efficient conduct of its business, including adherence to Holding company's policies, the safeguarding of its assets, the prevention and detection of frauds and errors, the accuracy and completeness of the accounting records, and the timely preparation of reliable financial information, as required under the Companies Act, 2013.

Auditors' Responsibility

Our responsibility is to express an opinion on the Holding Company and its subsidiary company's internal financial controls over financial reporting based on our audit. We conducted our audit in accordance with the Guidance Note on Audit of Internal Financial Controls Over Financial Reporting (the "Guidance Note") and the Standards on Auditing, issued by ICAI and deemed to be prescribed under section 143(10) of the Companies Act, 2013, to the extent applicable to an audit of internal financial controls, both applicable to an audit of Internal Financial Controls and, both issued by the Institute of Chartered Accountants of India. Those Standards and the Guidance Note require that we comply with ethical requirements and plan and perform the audit to obtain reasonable assurance about whether adequate internal financial controls over financial reporting was established and maintained and if such controls operated effectively in all material respects.

Our audit involves performing procedures to obtain audit evidence about the adequacy of the internal financial controls system over financial reporting and their operating effectiveness.

Our audit of internal financial controls over financial reporting included obtaining an understanding of internal financial controls over financial reporting, assessing the risk that a material weakness exists, and testing and evaluating the design and operating effectiveness of internal control based on the assessed risk. The procedures selected depend on the auditor's judgement, including the assessment of the risks of material misstatement of the Consolidated financial statements, whether due to fraud or error.

We believe that the audit evidence we have obtained and the audit evidence obtained by other auditor of the subsidiary company is sufficient and appropriate to provide a basis for our audit opinion on the internal financial controls system over financial reporting.

Meaning of Internal Financial Controls Over Financial Reporting

A company's internal financial control over financial reporting is a process designed to provide reasonable assurance regarding the reliability of financial reporting and the preparation of Consolidated Ind AS financial statements for external purposes in accordance with generally accepted accounting principles. A company's internal financial control over financial reporting includes those policies and procedures that (1) pertain to the maintenance of records that, in reasonable detail, accurately and fairly reflect the transactions and dispositions of the assets of the company; (2) provide reasonable assurance that transactions are recorded as necessary to permit preparation of Consolidated financial statements in accordance with generally accepted accounting principles, and that receipts and expenditures of the company are being made only in accordance with authorisations of management and directors of the company; and (3) provide reasonable assurance regarding prevention or timely detection of unauthorised acquisition, use, or disposition of the company's assets that could have a material effect on the Consolidated Ind AS financial statements.

Inherent Limitations of Internal Financial Controls Over Financial Reporting

Because of the inherent limitations of internal financial controls over financial reporting, including the possibility of collusion or improper management override of controls, material misstatements due to error or fraud may occur and not be detected. Also, projections of any evaluation of the internal financial controls over financial reporting to future periods are subject to the risk that the internal financial control over financial reporting may become inadequate because of changes in conditions, or that the degree of compliance with the policies or procedures may deteriorate.



Opinion

In our opinion, to the best of our information and according to the explanations given to us and taking into consideration the reports of the other auditors referred to in the Other Matters paragraph below, the Holding Company and its subsidiary company, has, in all material respects, has an adequate internal financial controls system over financial reporting and such internal financial controls over financial reporting were operating effectively as at 31st March,2018, based the internal control over financial reporting criteria established by the respective Company considering the essential components of internal control stated in the Guidance Note on Audit of Internal Financial Controls Over Financial Reporting issued by the Institute of Chartered Accountants of India.

Other Matters

Our aforesaid report under Section 143(3)(i) of the Act on the adequacy and operating effectiveness of the internal financial controls over financial reporting in so far as it relates to one subsidiary company incorporated in India, is based on the corresponding report of the auditor of such company.

For R. A. Kuvadia & Co. Chartered Accountants Firm Reg. No. 105487W

Place: Mumbai Date:30th May, 2018 R. A. Kuvadia Proprietor Membership No. 040087

CONSOLIDATED BALANCE SHEET AS AT 31st MARCH, 2018

Note No. 31** March, 2018 31** March, 2017 1** April, 2016 ASSETS Mon-Current Assets Property, plant and equipment 4 64,289 64,730 58,351 Capital work-in-progress 4 1,826 - - - Intangible Capital work-in-progress 4 1,826 - - - Other Investment-Financial Asset 5 8,804 6,648 53,120 Other non-current assets 6 71,544 57,168 53,120 Inventories 7 89,548 76,828 51,375 Financial assets 7 89,548 76,828 51,375 Trade receivables 8 286,292 148,022 103,918 Cash and Cash equivalents 9 1,550 19,247 8,324 Other current assets 10 31,857 27,751 13,793 Total 96,632 46,978 34,826 Other current assets 12 96,632 46,978 30,944 Equity atrinotable to wor					(Rs. In `000s)
ASSETS Non-Current Assets Property, plant and equipment 4 64,289 64,730 58,351 Capital work-in-progress 4 15,733 12,645 1,271 Intrangible Capital work-in-progress 4 1,826 - - Other Investment-Financial Asset 5 8,804 6,648 5,341 Other Investment-Financial Asset 6 71,544 57,168 53,120 Urrent Assets 198,195 141,191 118,083 Inventories 7 89,548 76,828 51,375 Financial assets 9 1,550 19,247 8,324 Other bank balances 10 31,857 27,751 13,793 Other Financial assets 11 912 38 - Other Vank balances 10 31,857 27,751 13,793 Other Lassets 12 96,632 46,978 34,826 Equity 14 176,252 116,057 83,074 Equity 14 176,252 116,057 83,074 Other Subscription against share warrants </th <th></th> <th>Note No.</th> <th>31st March, 2018</th> <th>31st March, 2017</th> <th>1st April, 2016</th>		Note No.	31 st March, 2018	31 st March, 2017	1 st April, 2016
Property, plant and equipment 4 64,289 64,730 58,351 Capital work-in-progress 4 51,733 12,645 1,271 Intangible Capital work-in-progress 4 1,826 - - Other Investment-Financial Asset 5 8,804 6,648 5,341 Other non-current assets 6 71,544 57,168 53,120 Current Assets 198,195 141,191 118,083 Inventories 7 89,548 76,828 51,375 Financial assets 9 1,550 19,247 8,324 Other current assets 9 1,550 19,247 8,324 Other current assets 11 912 38 34,826 TOTAL 506,790 318,864 212,236 30,319 Equity 13 77,245 62,645 54,745 Other current assets 13 77,245 62,645 54,745 Other Current assets 13 77,245 62,645 54,745 <t< td=""><td>ASSETS</td><td></td><td> ,</td><td> , -</td><td>I, ', ', ', ', ', ', ', '</td></t<>	ASSETS		,	, -	I , '
Capital work-in-progress 4 51,733 12,645 1,271 Intangible Capital work-in-progress 4 1,826 - - Other Investment-Financial Asset 5 8,804 6,648 5,341 Other non-current assets 6 71,544 57,168 53,120 Current Assets 198,195 141,191 118,083 53,120 Inventories 7 89,548 76,828 51,375 Financial assets 9 1,550 19,247 8,324 Other bank balances 10 31,857 27,751 13,793 Other current assets 12 96,632 46,078 34,226 TOTAL 912 38 - 14,800 - Equity Share Capital 13 77,245 62,645 54,745 Other Equity 14 16,622 16,067 330,319 Equity Share Capital 13 77,245 62,645 54,745 Other Equity 14,600 - - 14,800	Non-Current Assets				
Capital work-in-progress 4 51,733 12,645 1,271 Intangible Capital work-in-progress 4 1,826 -	Property, plant and equipment	4	64,289	64,730	58,351
Intangible Capital work-in-progress 4 1.826 - - Other Investment-Financial Asset 5 8.804 6.648 5.341 Other non-current assets 6 71.544 57.168 53.120 Current Assets 198,195 141,191 1180,083 Inventories 7 89.548 76,828 51,375 Financial assets 7 89.548 76,828 51,375 Trade receivables 8 286,292 148,022 103,918 Cash and Cash equivalents 9 1,550 19,247 8,324 Other rounch assets 10 31,857 27,751 13,793 Other current assets 11 912 38 - Other current assets 12 96,632 46,978 34,826 Cutry AND LLABILITIES 206,632 460,055 330,319 200 - - - 14,600 - - - 14,600 - - - 14,600 - - - </td <td></td> <td>4</td> <td>51,733</td> <td>12,645</td> <td>1,271</td>		4	51,733	12,645	1,271
Other investment-Financial Asset 5 8.804 6.648 5.3410 Other non-current assets 71,544 57,168 53,120 Current Assets 118,083 71,544 57,168 53,120 Inventories 7 89,548 76,828 51,375 Financial assets 9 1,550 19,247 8,324 Other and Cash equivalents 9 1,550 19,247 8,324 Other bank balances 10 31,857 27,751 13,793 Other current assets 12 96,632 46,978 34,826 TOTAL 506,790 318,864 212,236 30,319 Equity 14 176,252 16,000 - Total 283,497 143,302 137,819 Non Controlling Interest 14 176,252 16,007 83,007 Mon Current Liabilities 17 264 264 268 Non-Current Liabilities 17 264 264 268 Deferred tax liabilifties		4		-	-
Other non-current assets 6 71,544 57,168 53,120 Current Assets 198,195 141,191 118,083 Inventories 7 89,548 76,828 51,375 Financial assets 9 1,550 19,247 8,324 Other bank balances 10 31,857 27,751 13,793 Other bank balances 11 912 38 - Other current assets 12 96,632 46,078 34,826 Other current assets 12 96,632 46,078 34,826 TOTAL 506,790 318,864 212,236 330,319 Equity And LIABILITIES 704,986 460,055 330,319 Equity Attributable to owners of the company 71,245 62,645 54,745 Advance Subscription against share warrants 15 - 14,600 - Equity Attributable to owners of the company 253,497 193,302 137,819 Non-Current Liabilities 17 264 264 269		5	8,804	6,648	5,341
Current Assets 198,195 141,191 118,083 Inventories 7 89,548 76,828 51,375 Financial assets 9 1,550 19,247 8,324 Other cevivables 8 286,292 148,022 103,918 Cash and Cash equivalents 9 1,550 19,247 8,324 Other bank balances 10 31,857 27,751 13,793 Other rurrent assets 12 96,632 46,978 34,826 TOTAL 506,790 318,864 212,236 30,319 Equity 74,986 460,055 330,71 Advance Subscription against share warrants 15 - 14,600 - Equity attributable to owners of the company (1,458) (1,331) (1,331) 137,819 Non Current Liabilities 16 17,234 3,967 1,982 Non Current Liabilities 17 264 264 269 Deferred tax liabilities (Net) 18 447 776 1,305 <td>Other non-current assets</td> <td></td> <td>71,544</td> <td>57,168</td> <td></td>	Other non-current assets		71,544	57,168	
Current Assets 7 89,548 76,828 51,375 Inventories 7 89,548 76,828 51,375 Trade receivables 8 266,292 148,022 103,918 Cash and Cash equivalents 9 1,550 19,247 8,324 Other bank balances 10 31,857 27,751 13,793 Other Funcial assets 11 912 38 - Other current assets 12 96,632 46,978 34,826 FOTAL 506,790 318,864 212,236 Current Axous Subscription against share warrants 15 - 14,600 Equity Atributable to owners of the company 14 176,252 116,657 83,074 Advance Subscription against share warrants 15 - 14,600 - 143,000 Financial Liabilities 11 176,252 116,057 83,074 Mon-Current Liabilities 16 17,234 3,967 1,982 Non Current Liabilities 17 264 <t< td=""><td></td><td></td><td>198,195</td><td></td><td></td></t<>			198,195		
Financial assets 7rade receivables 8 286,292 148,022 103,918 Cash and Cash equivalents 9 1,550 19,247 8,324 Other bank balances 10 31,857 27,751 13,793 Other current assets 11 912 38	Current Assets				
Financial assets 7rade receivables 8 286,292 148,022 103,918 Cash and Cash equivalents 9 1,550 19,247 8,324 Other bank balances 10 31,857 27,751 13,793 Other bank balances 10 31,857 27,751 13,793 Other current assets 12 96,632 46,978 34,826 TOTAL 506,790 318,864 212,236 EQUITY AND LIABILITIES 704,986 460,055 330,319 Equity 506,790 318,864 212,236 Other Equity 14 176,252 116,057 83,074 Advance Subscription against share warrants 15 - 14,600 - Equity Mitibutable to owners of the company 253,497 193,302 137,819 Non-Current Liabilities 11 252,039 191,949 136,488 Non-Current Liabilities 17 264 264 269 Deferred tax liabilities (Net) 18 447 776 1,305 <td>Inventories</td> <td>7</td> <td>89,548</td> <td>76,828</td> <td>51,375</td>	Inventories	7	89,548	76,828	51,375
Cash and Cash equivalents 9 1,550 19,247 8,324 Other bank balances 10 31,857 27,751 13,793 Other current assets 12 96,632 46,978 34,826 TOTAL 506,790 318,864 212,236 FQUITY AND LIABILITIES 506,790 318,864 212,236 Equity 14 176,252 116,057 83,074 Advance Subscription against share warrants 15 - 14,600 - Equity attributable to owners of the company 253,497 193,302 137,819 Non Controlling Interest (1,458) (1,353) (1,331) Total equity 16 17,234 3,967 1,982 Non Current Liabilities 17 264 264 269 Borrowings 16 17,234 3,967 1,982 Non Current Liabilities 20 17,945 5,007 3,556 Current Liabilities 20 704,945 5,007 3,556 Mon Curent payabl	Financial assets				
Other bank balances 10 31,857 27,751 13,793 Other Financial assets 11 912 38 - Other current assets 12 96,632 46,978 34,826 TOTAL 506,790 318,864 212,236 EQUITY AND LIABILITIES 704,986 460,055 330,319 Equity 14 176,252 116,057 83,074 Advance Subscription against share warrants 15 - 14,600 - Equity attributable to owners of the company 253,497 193,302 137,819 Non Controlling Interest (1,458) (1,353) (1,331) Total equity 252,039 191,949 136,488 Non Current Liabilities - - - - Borrowings 16 17,234 3,967 1,982 Non Current provisions 17 264 264 264 Deferred tax liabilities - - - - Borrowings 19 166,215	Trade receivables	8	286,292	148,022	103,918
Other bank balances 10 31,857 27,751 13,793 Other Financial assets 11 912 38 - Other current assets 12 96,632 46,978 34,826 TOTAL 506,790 318,864 212,236 EQUITY AND LIABILITIES 704,986 460,055 330,319 Equity 14 176,252 116,057 83,074 Advance Subscription against share warrants 15 - 14,600 - Equity attributable to owners of the company 253,497 193,302 137,819 Non Controlling Interest (1,458) (1,353) (1,331) Total equity 252,039 191,949 136,488 Non Current Liabilities - - - - Borrowings 16 17,234 3,967 1,982 Non Current provisions 17 264 264 264 Deferred tax liabilities - - - - Borrowings 19 166,215	Cash and Cash equivalents	9	1,550	19,247	8,324
Other Financial assets 11 912 38 - Other current assets 12 96,632 46,978 34,826 TOTAL 704,986 460,055 330,319 Equity 704,986 460,055 330,319 Equity 704,986 460,055 330,319 Equity 704,986 460,055 330,319 Equity 14 176,252 116,057 83,074 Advance Subscription against share warrants 15 - 14,600 - Equity attributable to owners of the company 253,497 193,302 137,819 Non Controlling Interest (1,458) (1,353) (1,331) Total equity 252,039 191,949 136,488 Non Current Liabilities 16 17,234 3,967 1,982 Borrowings 16 17,234 3,967 1,982 Deferred tax liabilities 19 166,215 99,484 62,193 Borrowings 19 166,215 99,484 62,193	•	10			
Other current assets 12 96,632 46,978 34,826 TOTAL 506,790 318,864 212,236 EQUITY AND LIABILITIES 704,986 460,055 330,319 Equity Equity 14 176,252 116,057 83,074 Advance Subscription against share warrants 15 - 14,600 - Equity attributable to owners of the company 253,497 193,302 137,819 Non Controlling Interest (1,458) (1,353) (1,331) Total equity 252,039 191,949 136,488 Non-Current Liabilities - - - Borrowings 16 17,234 3,967 1,982 Non Current Liabilities - - - - Borrowings 19 166,215 99,484 62,193 Total Outstanding Dues -Micro and small enterprises - - - Total Outstanding Dues -Other than micro & small enterprises 21 15,565 2,909 4,740 Other Financial liabil				,	-
TOTAL EQUITY AND LIABILITIES 506,790 318,864 212,236 EQUITY AND LIABILITIES 704,986 460,055 330,319 Equity 13 77,245 62,645 54,745 Other Equity 14 176,252 116,057 83,074 Advance Subscription against share warrants 15 - 14,600 - Equity attributable to owners of the company 253,497 193,302 137,819 Non Controlling Interest (1,458) (1,353) (1,331) Total equity 252,039 191,949 136,488 Non-Current Liabilities 252,039 191,949 136,488 Non Current provisions 17 264 264 269 Deferred tax liabilities (Net) 18 447 7776 1,305 Financial Liabilities 19 166,215 99,484 62,193 Trade payables 20 20 235,279 151,523 113,999 Advance Subscription ad small enterprises - - - -					34.826
TOTAL EQUITY AND LIABILITIES 704,986 460,055 330,319 Equity Equity Count of the company Non Controlling Interest Financial Liabilities Financial Liabilities Borrowings 13 77,245 62,645 54,745 62,047 62,645 54,745 62,645 54,745 64,000 - 14,600 - 14,600 - 64,010 - 14,600 - 14,600 - 137,819 Non Controlling Interest Financial Liabilities (1,458) (1,353) (1,331) 137,819 Non Current provisions 17 264 264 269 269 Deferred tax liabilities (Net) 18 447 776 1,305 Current Liabilities 10 166,215 99,484 62,193 Trade payables 20 - - - Total Outstanding Dues -Other than micro & small enterprises 235,279 151,523 113,999 Other current liabilities 21 15,565 2,909 4,740 Other current liabilities 22 6,281					
EQUITY AND LIABILITIES Image: marked structure Image: marked s	TOTAL				
Equity 13 77,245 62,645 54,745 Other Equity 14 176,252 116,057 83,074 Advance Subscription against share warrants 15 - 14,600 - Equity attributable to owners of the company 253,497 193,302 137,819 Non Controlling Interest (1,458) (1,353) (1,331) Total equity 252,039 191,949 136,488 Non-Current Liabilities - - - Financial Liabilities - - - Borrowings 16 17,234 3,967 1,982 Non Current provisions 17 264 264 269 Deferred tax liabilities - - - Financial Liabilities - - - Financial Liabilities 20 - - - Trade payables 20 - - - - Total Outstanding Dues -Other than micro 235,279 151,523 113,999 -					
Équity Share Capital 13 77,245 62,645 54,745 Other Equity 14 176,252 116,057 83,074 Advance Subscription against share warrants 15 - 14,600 - Equity Attributable to owners of the company 253,497 193,302 137,819 Non Controlling Interest (1,458) (1,353) (1,331) Total equity 252,039 191,949 136,488 Non-Current Liabilities - - - Borrowings 16 17,234 3,967 1,982 Non Current provisions 17 264 264 269 Deferred tax liabilities 18 447 776 1,305 Financial Liabilities 19 166,215 99,484 62,193 Trade payables 20 - - - Total Outstanding Dues -Micro and small enterprises - - - Total Outstanding Dues -Other than micro & small enterprises 21 15,565 2,909 4,740					
Other Equity Advance Subscription against share warrants 14 176,252 116,057 83,074 Advance Subscription against share warrants 15 - 14,600 - Equity attributable to owners of the company Non Controlling Interest 15 - 14,600 - Non Controlling Interest (1,458) (1,353) (1,317,819) Total equity 252,039 191,949 136,488 Non-Current Liablities 5 17 264 264 269 Deferred tax liabilities (Net) 18 447 776 1,305 Financial Liabilities 19 166,215 99,484 62,193 Trade payables 20 - - - Total Outstanding Dues -Other than micro & small enterprises 21 15,565 2,909 4,740 Other current liabilities 21 15,565 2,909 4,740 Other current liabilities 22 6,281 4,244 5,502 Other rurent liabilities 22 6,281 4,244 5,502		13	77 245	62 645	54 745
Advance Subscription against share warrants 15 - 14,600 - Equity attributable to owners of the company (1,458) (1,353) (1,331) Non Controlling Interest (1,458) (1,353) (1,331) Total equity 252,039 191,949 136,488 Non-Current Liabilities 252,039 191,949 136,488 Financial Liabilities 17 264 264 269 Deferred tax liabilities (Net) 18 447 776 1,305 Current Liabilities 18 447 776 1,305 Borrowings 19 166,215 99,484 62,193 Trade payables 20 - - - Total Outstanding Dues -Micro and small enterprises - - - - Total Outstanding Dues -Other than micro & small enterprises 21 15,565 2,909 4,740 Other current liabilities 21 15,565 2,909 4,740 Short-term provisions 23 11,662 4,939 3,842 Monocourses 23 11,662 4,939					
Equity attributable to owners of the company Non Controlling Interest Total equity 253,497 (1,458) 193,302 (1,353) 137,819 (1,353) Non Controlling Interest Total equity (1,458) (1,353) (1,331) Non-Current Liabilities 252,039 191,949 136,488 Borrowings 16 17,234 3,967 1,982 Non Current provisions 17 264 264 269 Deferred tax liabilities (Net) 18 447 776 1,305 Sonowings 19 166,215 99,484 62,193 Trade payables 20 - - - Total Outstanding Dues -Micro and small enterprises - - - Total Outstanding Dues -Other than micro & small enterprises 21 15,565 2,909 4,740 Other current liabilities 22 6,281 4,244 5,502 Short-term provisions 23 11,662 4,939 3,842 435,001 263,099 190,276 190,276			-		-
Non Controlling Interest Total equity (1,458) (1,353) (1,331) Total equity 252,039 191,949 136,488 Non-Current Liabilities 5000 191,949 136,488 Borrowings 16 17,234 3,967 1,982 Non Current provisions 17 264 264 269 Deferred tax liabilities (Net) 18 447 776 1,305 Current Liabilities 17,945 5,007 3,556 Financial Liabilities 20 774 046,215 99,484 62,193 Trade payables 20 166,215 99,484 62,193 113,999 A small enterprises 20 1041 Outstanding Dues -Other than micro & small enterprises 235,279 151,523 113,999 Other Financial liabilities 21 15,565 2,909 4,740 Other current liabilities 22 6,281 4,244 5,502 Short-term provisions 23 11,662 4,939 3,842 435,001 263,099		10	253 497		137 819
Total equity Non-Current Liabilities 252,039 191,949 136,488 Non-Current Liabilities Borrowings 16 17,234 3,967 1,982 Non Current provisions 17 264 264 269 Deferred tax liabilities (Net) 18 447 776 1,305 Current Liabilities 17,945 5,007 3,556 Financial Liabilities 19 166,215 99,484 62,193 Trade payables 20 - - - Total Outstanding Dues -Micro and small enterprises - - - Other Financial liabilities 21 15,565 2,909 4,740 Other Financial liabilities 21 15,565 2,909 4,740 Other rurrent liabilities 21 15,565 2,909 4,740 Other rurrent liabilities 22 6,281 4,244 5,502 Short-term provisions 23 11,662 4,939 3,842 435,001 263,099 190,276 190,276 </td <td></td> <td></td> <td></td> <td></td> <td></td>					
Non-Current Liabilities Financial Liabilities Borrowings 16 17,234 3,967 1,982 Non Current provisions 17 264 264 269 Deferred tax liabilities (Net) 18 447 776 1,305 Current Liablities 17 264 264 269 Deferred tax liabilities (Net) 18 447 776 1,305 Current Liablities 17,945 5,007 3,556 Financial Liabilities 19 166,215 99,484 62,193 Trade payables 20 - - - Total Outstanding Dues -Micro and small enterprises - - - Total Outstanding Dues -Other than micro & small enterprises 235,279 151,523 113,999 Other Financial liabilities 21 15,565 2,909 4,740 Other current liabilities 22 6,281 4,244 5,502 Short-term provisions 23 11,662 4,939 3,842 435,001 <td></td> <td></td> <td></td> <td></td> <td></td>					
Financial Liabilities 16 17,234 3,967 1,982 Non Current provisions 17 264 264 269 Deferred tax liabilities (Net) 18 447 776 1,305 Current Liabilities Financial Liabilities 19 166,215 99,484 62,193 Trade payables 20 - - - Total Outstanding Dues -Micro and small enterprises - - - - Total Outstanding Dues -Other than micro & small enterprises 21 15,565 2,909 4,740 Other Financial liabilities 21 15,565 2,909 4,740 Other rurrent liabilities 22 6,281 4,244 5,502 Short-term provisions 23 11,662 4,939 3,842			202,000	101,040	100,400
Borrowings 16 17,234 3,967 1,982 Non Current provisions 17 264 264 269 Deferred tax liabilities (Net) 18 447 776 1,305 Current Liabilities 17 264 264 269 Financial Liabilities 18 447 776 1,305 Borrowings 19 166,215 99,484 62,193 Trade payables 20 - - - Total Outstanding Dues -Micro and small enterprises - - - - Total Outstanding Dues -Other than micro & small enterprises 235,279 151,523 113,999 Other Financial liabilities 21 15,565 2,909 4,740 Other current liabilities 22 6,281 4,244 5,502 Short-term provisions 23 11,662 4,939 3,842 435,001 263,099 190,276 190,276					
Non Current provisions 17 264 264 269 Deferred tax liabilities (Net) 18 447 776 1,305 Current Liabilities 17,945 5,007 3,556 Current Liabilities 19 166,215 99,484 62,193 Trade payables 20 - - - Total Outstanding Dues -Micro and small enterprises - - - Total Outstanding Dues -Other than micro & small enterprises 21 15,565 2,909 4,740 Other Financial liabilities 21 15,565 2,909 4,740 Other current liabilities 22 6,281 4,244 5,502 Short-term provisions 23 11,662 4,939 3,842		16	17 23/	3 067	1 082
Deferred tax liabilities (Net) 18 447 776 1,305 Current Liabilities 19 166,215 99,484 62,193 Financial Liabilities 20 - - - Trade payables 20 - - - Total Outstanding Dues - Micro and small enterprises - - - Other Financial liabilities 21 15,565 2,909 4,740 Other current liabilities 22 6,281 4,244 5,502 Short-term provisions 23 11,662 4,939 3,842					
Current Liablities 17,945 5,007 3,556 Financial Liabilities Borrowings 19 166,215 99,484 62,193 Trade payables 20 - - - - Total Outstanding Dues -Micro and small - - - - enterprises Total Outstanding Dues -Other than micro 235,279 151,523 113,999 & small enterprises 21 15,565 2,909 4,740 Other Financial liabilities 22 6,281 4,244 5,502 Short-term provisions 23 11,662 4,939 3,842 435,001 263,099 190,276 190,276					
Current LiabilitiesFinancial LiabilitiesBorrowings19166,21599,48462,193Trade payables20700166,21599,48462,193Total Outstanding Dues - Micro and small enterprisesTotal Outstanding Dues - Other than micro & small enterprises235,279151,523113,999Other Financial liabilities2115,5652,9094,740Other current liabilities226,2814,2445,502Short-term provisions2311,6624,9393,842 435,001263,099190,276	Deletted tax habilities (Net)	10			
Financial Liabilities 19 166,215 99,484 62,193 Borrowings 20 20 7 7 62,193 Trade payables 20 20 7 7 7 7 Total Outstanding Dues -Micro and small - - - - - enterprises 7 7 151,523 113,999 8 113,999 8 113,999	Current Liablities		17,545	5,007	5,550
Borrowings 19 166,215 99,484 62,193 Trade payables 20 -					
Trade payables20Total Outstanding Dues -Micro and small enterprisesTotal Outstanding Dues -Other than micro & small enterprises235,279151,523113,999Other Financial liabilities2115,5652,9094,740Other current liabilities226,2814,2445,502Short-term provisions2311,6624,9393,842 435,001263,099190,276		10	166 015	00 494	62 102
Total Outstanding Dues -Micro and small enterprises Total Outstanding Dues -Other than microConter Financial liabilities2115,5652,9094,740Other Financial liabilities226,2814,2445,502Short-term provisions2311,6624,9393,842190,276190,276190,276190,276			100,215	99,404	02,195
enterprises 235,279 151,523 113,999 & small enterprises 21 15,565 2,909 4,740 Other Financial liabilities 22 6,281 4,244 5,502 Short-term provisions 23 11,662 4,939 3,842 435,001 263,099 190,276		20			
Total Outstanding Dues -Other than micro & small enterprises 235,279 151,523 113,999 Other Financial liabilities 21 15,565 2,909 4,740 Other current liabilities 22 6,281 4,244 5,502 Short-term provisions 23 11,662 4,939 3,842 435,001 263,099 190,276			-	-	-
& small enterprises Other Financial liabilities 21 15,565 2,909 4,740 Other current liabilities 22 6,281 4,244 5,502 Short-term provisions 23 11,662 4,939 3,842 4335,001 263,099 190,276			005 070		440.000
Other Financial liabilities 21 15,565 2,909 4,740 Other current liabilities 22 6,281 4,244 5,502 Short-term provisions 23 11,662 4,939 3,842 435,001 263,099 190,276			235,279	151,523	113,999
Other current liabilities 22 6,281 4,244 5,502 Short-term provisions 23 11,662 4,939 3,842 435,001 263,099 190,276			45 505	0.000	4 7 4 9
Short-term provisions 23 11,662 4,939 3,842 435,001 263,099 190,276					
435,001 263,099 190,276					
	Short-term provisions	23			
TOTAL 704,986 460,055 330,319					
	TOTAL		704,986	460,055	330,319

See accompanying notes to the financial statements

In terms of our report attached. For R. A. Kuvadia & Co. Chartered Accountants Firm Registration No. 105487W

R. A. Kuvadia Proprietor Membership No. 040087

Mumbai Dated : 30th May, 2018 For and on behalf of the Board of Directors Vipul Organics Limited

Vipul P. Shah Managing Director DIN: 00181636 Dr. Shiv Nath Sahai Whole-Time Director & CFO DIN: 00332652

VIPULORGANICS

CONSOLIDATED STATEMENT OF PROFIT & LOSS FOR THE YEAR ENDED 31st MARCH, 2018 (Rs. In `000s)

				(Rs. In `000s)
		Note No.	31 st March, 2018	31 st March, 2017
I.	Revenue from operations	24	793,999	581,457
II.	Other income	25	6,971	5,549
III.	Total Revenue (I + II)		800,969	587,006
IV.	Expenses:			
	Cost of materials consumed	26	194,885	167,155
	Purchases of Stock-in-Trade	26	415,417	264,373
	Changes in Inventories of Stock-in-Trade	27	(8,758)	(22,961)
	Excise Duty		1,981	9,850
	Employee benefits expense	28	29,021	24,210
	Finance costs	29	9,017	6,134
	Depreciation	30	7,035	7,828
	Other Expenses	31	118,452	106,449
	Total expenses		767,050	563,037
V.	Profit before tax (III-IV)		33,919	23,969
VI.	Tax expense:			
	(1) Current tax	32	11,830	8,300
	(2) Deferred tax		(329)	(529)
	Total Tax expense		11,501	7,771
VII.	Profit for the year (V-VI)		22,418	16,198
VIII.	Other comprehensive income/(loss) net of tax			
IX.	Total comprehensive income net of tax (VII+VIII)		22,418	16,198
	Total comprehensive income attributable to: Non-controlling interest		(104)	(22)
	Total comprehensive income attributable to Owners of equity		22,522	16,220
			22,418	16,198
Х	Earnings per equity share:	33		
	(1) Basic		3.36	2.96
	(2) Diluted		3.36	2.96
	See accompanying notes to the financial statements			

In terms of our report attached. For R. A. Kuvadia & Co. Chartered Accountants Firm Registration No. 105487W

R. A. Kuvadia Proprietor Membership No. 040087

Mumbai Dated : 30th May, 2018 For and on behalf of the Board of Directors Vipul Organics Limited

Vipul P. Shah Managing Director DIN: 00181636 Dr. Shiv Nath Sahai Whole-Time Director & CFO DIN: 00332652

CONSOLIDATED CASH FLOW STATEMENT FOR THE YEAR ENDED 31st MARCH, 2018

				(Rs. In `000s
			31 st March, 2018	31 st March, 2017
A. Ca	ash Flow from Operating Activities:			
Pr	ofit Before Tax		33,919	23,969
Ad	ljustments for:			
	Depreciation and Amortisation		7,035	7,828
	Finance Cost		9,017	6,134
	Dividend Income		(91)	(64)
	Gain on fair value of financial asset		(2,156)	(1,307
	Interest Income		(4,723)	(3,585
	Sundry Balance writen back		(,, , = =)	(594)
	Bad Debts written off		92	310
	Profit/Loss on sale of Fixed Assets		15	010
	T TOTIVE USS OT Sale OF TIKEN ASSets		9,188	8,722
0.	acroting Brofit Boforo Working Conital Changes		43,107	32,691
	perating Profit Before Working Capital Changes Increase) / Decrease in Inventories		(12,720)	
				(25,453)
	crease) / Decrease in Trade receivables		(138,363)	(44,413)
•	crease) / Decrease in Other Financial assets		(4,979)	(13,996
```	crease) / Decrease in Other Current assets		(49,663)	(12,266
	crease) / Decrease in Other Non Current assets		(14,376)	(4,048
	ecrease) / Increase in Trade payables		83,756	38,118
	ecrease) / Increase in Other financial liabilities		12,360	(1,880)
(D	ecrease) / Increase in Other current liabilities		2,037	(1,263)
			(121,948)	(65,201)
Ca	ash Generated from Operations		(78,841)	(32,510)
Dir	rect Taxes Paid (including TDS) Net		(5,074)	(8,272)
	et Cash Flow from Operating Activities	- A	(83,915)	(40,782)
	ash Flow from Investing Activities:			
	ale/ (Purchase) of Tangible, Intangible Assets and Capital Work	in Proaress	(47,522)	(25,581)
	vidend Income	5	91	64
	erest Income		4,723	3,585
	et Cash used in Investing Activities	- B	(42,708)	(21,932)
	ash Flow from Financing Activities:	5	(+2,100)	(21,002)
	oceeds from Share issue / Share Application Received		43,800	46,200
	ecrease) / Increase in long term Borrowings (net)		13,267	1,985
	ecrease) / Increase in Short term Borrowings (net)		66,731	37,291
•	vidend & Tax thereon Paid		(5,856)	(5,705)
	terest Paid	0	(9,017)	(6,134)
	et Cash from Financing Activities	- C	108,926	73,637
	et Increase / (Decrease) in Cash and Cash Equivalents	- A+B+C	(17,697)	10,923
	ash and Cash Equivalents as at the end of the year:			
	Cash & Balances in Current Accounts with Banks		1,550	19,247
	ss: Cash and Cash Equivalents as at the beginning of the year		19,247	8,324
	et Increase / (Decrease) in Cash and Cash Equivalents		(17,697)	10,923
	ote:			
	gures in bracket denote outflow of cash.			
Se	e accompanying notes to the financial statements			

# In terms of our report attached.

For R. A. Kuvadia & Co. Chartered Accountants Firm Registration No. 105487W

R. A. Kuvadia Proprietor Membership No. 040087

Mumbai Dated : 30th May, 2018 For and on behalf of the Board of Directors Vipul Organics Limited

Vipul P. Shah Managing Director DIN: 00181636 Dr. Shiv Nath Sahai Whole-Time Director & CFO DIN: 00332652



# CONSOLIDATED STATEMENT OF CHANGES IN EQUITY FOR THE PERIOD ENDED 31st MARCH, 2018

(Rs. In `000s)

# a. Equity shares of INR 10 each issued, subscribed and fully paid

	As at 31 st M	/larch, 2018	As at 31 st M	/larch, 2017	As at 1 st A	April, 2016
	Number of shares	Amount in Rupees	Number of shares	Amount in Rupees	Number of shares	Amount in Rupees
Balance at the beginning of the reporting period	6,264,500	62,645	5,474,500	54,745	5,474,500	54,745
Changes in equity share capital during the year	1,460,000	14,600	790,000	7,900	-	-
Balance at the end of the reporting period	7,724,500	77,245	6,264,500	62,645	5,474,500	54,745

#### b. Other Equity

			Reserves	and Surplus		
	Securities premium	Capital reserve	General reserve	Consolidation reserve	Retained earnings	Total
Balance at 01 April 2016	29,478	6,278	9,010	48	38,260	83,074
Profit for the year	-	-	-	-	16,220	16,220
Addition / reduction during the year	23,700	-	-	-	(6,937)	16,763
Balance at 31 March 2017	53,178	6,278	9,010	48	47,544	116,057
Profit for the year	-	-	-	-	22,522	22,522
Addition / reduction during the year	43,800	-	-	-	(6,127)	37,673
Balance at 31 March 2018	96,978	6,278	9,010	48	63,938	176,252

In terms of our report attached. For R. A. Kuvadia & Co. Chartered Accountants Firm Registration No. 105487W

R. A. Kuvadia Proprietor Membership No. 040087

Mumbai Dated : 30th May, 2018 For and on behalf of the Board of Directors Vipul Organics Limited

Vipul P. Shah Managing Director DIN: 00181636 Dr. Shiv Nath Sahai Whole-Time Director & CFO DIN: 00332652

# Notes to the Consolidated financial statements for the Year Ended 31st March,2018

## 1.1 Corporate Information

Vipul Organics Limited is a public limited domiciled in India incorporated under the provisions of the Companies Act ('the company') having its registered office at 102, Andheri Industrial Estate ,Off Veera Desai Road, Andheri West, Mumbai 400053. The Groups principle activities are manufacturing & trading of Dyes stuff, Organic Pigments & Organic Intermediates.

The Consolidated financial statements for the year ended March 31, 2018 were considered by the Board of Directors and approved for issuance on 30th May , 2018.

#### 1.2 Statement of Compliance

The Consolidated financial statements have been prepared in accordance with Indian Accounting Standards(Ind AS) as per the Companies (Indian Accounting Standards) Rules, 2015.

Upto the year ended March 31, 2017 the Group prepared its financial statements in accordance with requirements of previous GAAP, which includes Standards notified under the Companies (Accounting Standards) Rules, 2006. These are the Groups's first Ind AS financial statements. The date for transition to Ind AS is April 1, 2016.

#### 1.3 Basis of preparation and presentation

The Consolidated financial statements are prepared in accordance with Indian Accounting Standards (Ind AS) under the historical cost convention on accrual basis except for certain financial assets and financial liabilities that have been measured at fair value. Historical cost is generally based on the fair value of the consideration given in exchange for goods and services. Fair value is the price that would be received to sell an asset or paid to transfer a liability in an orderly transaction between the market participants at the measurement date, regardless of whether that price is directly observable or estimated using another valuation technique. In estimating the fair value of an asset or a liability, the Group takes into account the characteristics of the asset or liability if market participants would take those characteristics into account when pricing the asset or liability at the measurement date. In addition, for financial reporting purposes, fair value measurements are categorised into Level 1, 2, or 3 based on degree to which the inputs to the fair value measurements are observable and the significance of the inputs to the fair value measurement in its entirety, which are described as follows:

Level 1 inputs are quoted prices (unadjusted) in active markets for identical assets or liabilities that the entity can access at the measurement date;

Level 2 inputs are inputs, other than quoted prices included within Level 1, that are observable for the asset or liability, either directly (i.e. as prices) or indirectly (i.e. derived from prices); and

Level 3 inputs are unobservable inputs for the asset or liability.

# 1.4. Basis for Consolidation & Principles for Consolidation

The consolidated financial statements include the financial statements of the Vipul Organics Limited .,Holding Company and its Subsidiary Shree Ambika Naturals Private Limited .

The Group combines the financial statements of the Holding and its subsidiary line by line adding together like items of assets, liabilities, equity, income and expenses. Intercompany transactions, balances and unrealised gains on transactions between group companies are eliminated. Unrealised losses and gains resulting from intra-group transactions are also eliminated except to the extent recoverable value of related assets is lower than their cost to the Group. Profit or loss of subsidiaries acquired or disposed during the year is recognised from the effective date of acquisition, or up to the effective date of disposal, as applicable. Accounting policies of subsidiaries have been changed where necessary to ensure consistency with the policies adopted.

Subsidiaries are all entities over which the Group exercises control. The Group controls an entity when the Group is exposed to or has rights to, variable returns from its involvement with the entity and has the ability to affect those returns through its power to direct relevant activities of the entity. Subsidiaries are fully consolidated from the date on which the control is transferred to the Group and are deconsolidated from the date the control ceases. Excess of acquisition cost over the carrying amount of the Holding's share of equity of the acquiree at the date of acquisition is recognized as goodwill. In cases where the share of the equity in the acquiree as on the date of acquisition is in excess of acquisition cost, such excess of share in equity is recognised as 'Consolidation reserve' and classified under 'Reserves and Surplus'. As per Ind AS 110 - Consolidated Financial Statements prescribed under the Ind ASs notified by the Companies (Indian Accounting Standards) Rules, 2015 and Companies (Indian Accounting Standards) Amendment Rules, 2016 only the notes involving items which are material need to be disclosed. Materiality for this purpose is assessed in relation to the information contained in the consolidated financial statements. Further, additional statutory information disclosed in separate financial statements of the group are not disclosed in the consolidated financial statements. The non-controlling interests comprise the portion of equity of subsidiaries that are not owned, directly or indirectly, by the Group. Non-controlling interest in the



results and equity of subsidiaries are shown separately in the consolidated statement of profit and loss, consolidated statement of changes in equity and balance sheet respectively.

#### 1.5. Functional and presentation currency

These consolidated financial statements are presented in Indian rupees, which is the Group's functional currency. All amounts have been rounded to the nearest thousands , unless otherwise indicated.

#### 2. Significant accounting judgments, estimates and assumptions

The preparation of financial statements in conformity with Ind AS requires the management to make judgments, estimates and assumptions that affect the application of accounting policies and the reported amounts of assets, liabilities, the disclosures of contingent assets and contingent liabilities at the date of financial statements, income and expense during the period. The estimates and associated assumptions are based on historical experience and other factors that are considered to be relevant. However, uncertainty about these assumptions and estimates could result in outcomes that require a material adjustment to the carrying amount of the asset or liability affected in future periods.

Estimates and underlying assumptions are reviewed on an on-going basis. Revisions to accounting estimates are recognized in the periods in which the estimates are revised and in future periods which are affected.

In the process of applying the Company's accounting policies, management has made the following judgments and estimates, which have the most significant effect on the amounts recognised in the financial statements.

#### 2.1 Revenue recognition

Revenue from sale of goods is recognized when all the significant risks and rewards of ownership of the goods have been passed to the buyer. Export Sales are accounted on the date of Bill of Lading. Export benefits thereon are accounted on the basis of eligibility in the year of Export.

#### 2.2 Employee Benefits

The cost of defined benefit plans are determined using actuarial valuations. The actuarial valuation involves making assumptions about discount rates, expected rates of return on assets, future salary increases, mortality rates and future pension increases. Due to the long-term nature of these plans, such estimates are subject to significant uncertainty.

#### 2.3 Litigation

The provision is recognized based on the best estimate of the amount desirable to settle the present obligation arising at the reporting period and of the income is recognized in the cases involving high degree of certainty as to realization.

#### 3. Significant Accounting Policies

#### 3.1 Property, plant and equipment:

Items of property, plant and equipment are stated at cost, less accumulated depreciation & impairment losses, if any. Cost comprises a) the purchase price including import duties and non-refundable purchase taxes, after deducting trade discounts and rebates.,b) any costs directly attributable to bringing the asset to the location and condition necessary for it to be capable of operating in the manner intended by management and c) the initial estimate of the costs of dismantling and removing the item and restoring the site on which it is located, the obligation for which an entity incurs either when the item is acquired or as a consequence of having used the item during a particular period for purposes other than to produce inventories during that period.

Income and expenses related to the incidental operations, not necessary to bring the item to the location and condition necessary for it to be capable of operating in the manner intended by management, are recognised in Statement of Profit and Loss. If significant parts of an item of property, plant and equipment have different useful lives, then they are accounted for as separate items (major components) of property, plant and equipment.

Any item of property, plant and equipment is derecognised upon disposal or when no future economic benefits are expected to arise from the continued use of the asset. Any gain or loss arising on the disposal or retirement of an item of property, plant and equipment is determined as the difference between the sales proceeds and the carrying amount of the asset and is recognised in Statement of Profit and Loss.

Capital work-in-progress in respect of assets which are not ready for their intended use are carried at cost, comprising of direct costs, related incidental expenses and attributable interest if any.

On transition to Ind AS, the Group has elected to continue with the carrying value of all of its property, plant and equipment recognised as at April 1, 2016 measured as per the previous GAAP and use that carrying value as the deemed cost of the property, plant and equipment.

Subsequent expenditure is capitalised only if it is probable that the future economic benefits associated with the expenditure will flow to the Group and the cost of the item can be measured reliably. The carrying amount of any component accounted for as a separate asset is derecognized when replaced. All other repairs and maintenance are charged to Statement of Profit and Loss during the reporting period in which they are incurred.

# 3.2. Depreciation

Depreciation on Property, plant and equipment has been provided on written down value basis and manner prescribed in Schedule II to the Act.Depreciation on additions during the year has been provided on prorata basis from the date of such additions.Depreciation on assets sold, discarded or demolished has been provided on prorata basis.Leasehold assets are amortized over the primary period of lease or its useful life, whichever is shorter on a straight line basis.

# 3.3. Intangible assets

Intangible assets are recognized, only if it is probable that the future economic benefits that are attributable to the assets will flow to the enterprise and the cost of the assets can be measured reliably. The intangible assets are recorded at cost and are carried at cost less accumulated amortization and accumulated impairment losses, if any. Computer software is amortized on straight line basis over a period of its estimated useful life,

#### 3.4. Impairment of tangible and intangible assets

Group at the end of each reporting period reviews the carrying amounts of its tangible and intangible assets to determine whether there is any indication that those assets have suffered an impairment loss. If any such indication exists, the recoverable amount of the asset is estimated in order to determine the extent of the impairment loss. Recoverable amount is the higher of fair value less costs of disposal and value in use. In assessing value in use, the estimated future cash flows are discounted to their present value using a pre-tax discount rate that reflects current market assessments of the time value of money and the risks specific to the asset for which the estimates of future cash flows have not been adjusted. An impairment loss is recognised immediately in statement of profit and loss. A reversal of an impairment loss is also recognised immediately in Statement of Profit and Loss.

# 3.5. Financial instruments

# **Financial assets**

Financial Assets comprises of investments in equity instruments, trade receivables, cash and cash equivalents and other financial assets.

#### Initial recognition and measurement

All financial assets are initially recognised when the Group becomes a party to the contractual provisions of the instrument. All financial assets other than those measured subsequently at fair value through profit and loss, are recognised initially at fair value plus transaction costs that are attributable to the acquisition of the financial asset.

Classification and subsequent measurement

Subsequent measurement is determined with reference to the classification of the respective financial assets. Based on the business model for managing the financial assets and the contractual cash flow characteristics of the financial asset, the Group classifies financial assets as subsequently measured at amortised cost, fair value through OCI or fair value through profit and loss.

#### Financial assets amortised at cost

A financial asset is subsequently measured at amortised cost if it is held with in a business model whose objective is to hold the asset in order to collect contractual cash flows and the contractual terms of the financial asset give rise on specified dates to cash flows that are solely consisting payments of principal and interest on the principal amount outstanding.

Financial assets at fair value through other comprehensive income

A financial asset is subsequently measured at fair value through other comprehensive income if it is held within a business model whose objective is achieved by both collecting contractual cash flows and selling financial assets and the contractual terms of the financial asset give rise on specified dates to cash flows that are solely payments principal and interest on the principal amount outstanding.

Financial assets at fair value through profit or loss

A financial asset which is not classified in any of the above categories are subsequently fair valued through profit or loss.

All equity investments in scope of Ind-AS 109 are measured at fair value. Equity instruments which are held for trading are classified as at FVTPL. For all other equity instruments, the Group decides to classify the same either as at FVOCI or FVTPL. The Group makes such election on an instrument-by-instrument basis. The classification is made on initial recognition and is irrevocable.

If the Group decides to classify an equity instrument as at FVOCI, then all fair value changes on the instrument, excluding dividends, are recognized in the OCI. There is no recycling of the amounts from OCI to Statement of Profit and Loss, even on sale of investment. However, the Group may transfer the cumulative gain or loss within equity. Equity instruments included within the FVTPL category are measured at fair value with all changes recognized in the Statement of Profit and Loss.

Further, Group has elected to apply the exemption available under Ind AS 101 to continue the carrying value for its investments in subsidiaries as recognised in the financial statements as at the date of transition to Ind AS, measured as per the previous GAAP as at the date of transition (April 1, 2016). Also, in accordance with Ind AS 27 Group has elected the policy to account investments in subsidiaries at cost.

#### Derecognition:

The Group derecognises a financial asset when the contractual rights to the cash flows from the financial asset expire, or it transfers the contractual rights to receive the cash flows from the asset and shall be recognised either to statement of profit & loss or OCI o as per classification of the respective asset.

#### **Financial Liabilities**

#### Initial Recognition and Measurement

All financial liablities are initially recognised when the Group becomes a party to the contractual provisions of the instrument .Financial Liabilities are initially recognized at fair value plus any transaction costs, (if any) which are attributable to acquisition of the financial liabilities.

#### Subsequent measurement

Financial liabilities are subsequently carried at fair value through profit and loss. For trade payables and other liabilities maturing within one year from the balance sheet date, the carrying amounts approximate fair value due to the short maturity of these instruments.

De-recognition of Financial Liabilities:

Financial liabilities shall be derecognized when, and only when, it is extinguished i.e. when the obligation specified in the contract is discharged or cancelled or expires.

Offsetting of Financial assets and Financial Liabilities

Financial assets and Financial Liabilities are offset and the net amount is presented in Balance Sheet when, and only when, the Group has legal right to offset the recognized amounts and intends either to settle on the net basis or to realize the assets and liabilities simultaneously.

#### 3.6. Inventories

Inventories comprising of raw material & finished goods are carried at lower of cost and net realizable value. Cost is determined by using the First in First Out formula. Costs comprise all cost of purchase, cost of conversion and cost incurred in bringing the inventory to their present location and condition other than those subsequently recoverable by the Company from tax authorities.

Packing material, Stores & spares consumables are charged to revenue account.

#### 3.7. Revenue recognition

Revenue is measured at the fair value of the consideration received or receivable. Amounts disclosed as revenue are inclusive of excise duty and net of returns, trade allowances, rebates, value added taxes, goods and service tax. Revenue from sale of goods is recognized when all the significant risks and rewards of ownership of the goods have been passed to the buyer. Export Sales are accounted on the date of Bill of Lading. Export benefits thereon are accounted on the basis of eligibility in the year of Export.

Interest income from a financial asset is recognised when it is probable that the economic benefits will flow to the Group and the amount of income can be measured reliably. Interest income is accrued on a time basis, by reference to the principal outstanding and at the effective interest rate applicable. Dividend income from investments is recognised when the right to receive payment has been established

#### 3.8. Foreign currencies

Foreign currency transactions are recorded in the reporting currency, by applying to the foreign currency amount the exchange rate between the reporting currency and the foreign currency at the date of the transaction. At the end of each reporting period, monetary items denominated in foreign currencies are retranslated at the rates prevailing at that date. Non monetary items that are measured in terms of historical cost in a foreign currency are not retranslated.

#### 3.9. Borrowing Cost

Borrowing costs are interest and other costs that the Group incurs in connection with the borrowing of funds and is measured with reference to the Effective Interest Rate(EIR) applicable to the respective borrowing. Borrowing costs include interest costs measured at EIR.

Borrowing costs that are attributable to acquisition or construction of qualifying assets are capitalized as a part of cost of such assets till the time the asset is ready for its intended use. A qualifying assets is the one that necessarily takes substantial period of time to get ready for intended use. Other borrowing costs are recorded as an expense in the Profit and loss account in the year in which they are incurred.

#### 3.10. Leases

Leases are classified as finance leases whenever the (substantial value of the assets is initially paid as nonrefundable lease premium) and terms of the lease transfer substantially all the risks and rewards of ownership to the lessee. All other leases are classified as operating leases.

Rental expense from operating leases is generally recognised on a straight-line basis over the term of the relevant lease. Where the rentals are structured solely to increase in line with expected general inflation to compensate for the lessor's expected inflationary cost increases, such increases are recognised in the year in which such benefit accrue. Contingent rentals arising under operating leases are recognised as an expense in the period in which they are incurred.

## 3.11. Cash and cash equivalent

Cash and cash equivalent in the balance sheet comprise cash at banks and on hand and short-term deposits with an original maturity of three months or less, which are subject to an insignificant risk of changes in value.

For the purpose of the statement of cash flows, cash and cash equivalents consist of cash and short-term deposits, as defined above, net of outstanding bank overdrafts as they are considered an integral part of the Group's cash management.

# 3.12. Employee benefits

#### Short-term obligations

Liabilities for salaries, including other monetary and non-monetary benefits that are expected to be settled wholly within 12 months after the end of the period in which the employees render the related service are recognised in respect of employees' services up to the end of the reporting period and are measured at the amounts expected to be paid when the liabilities are settled. The liabilities are presented as current employee benefit obligations in the balance sheet.

#### Post-employment obligations

Gratuity liability is defined benefit obligation and is provided for on the basis of actuarial valuation at the end of each financial year.

The Group's net obligation in respect of defined benefit plans is calculated separately for each plan by estimating the amount of future benefit that employees have earned in the current and prior periods, discounting that amount and deducting the fair value of any plan assets. The calculation of defined benefit obligations is performed annually. When the calculation results in a potential asset for the Group, the recognised asset is limited to the present value of economic benefits available in the form of any future refunds from the plan or reductions in future contributions to the plan.

Remeasurement of the net defined benefit liability, which comprise actuarial gains and losses, the return on plan assets (excluding interest) and the effect of the asset ceiling (if any, excluding interest), are recognised immediately in OCI. Net interest expense (income) on the net defined liability (assets) is computed by applying the discount rate, used to measure the net defined liability (asset), to the net defined liability (asset) at the start of the financial year after taking into account any changes as a result of contribution and benefit payments during the year. Net interest expense and other expenses related to defined benefit plans are recognised in statement of profit and loss. When the benefits of a plan are changed or when a plan is curtailed, the resulting change in benefit that relates to past service or the gain or loss on curtailment is recognised immediately in Statement of Profit and Loss. The Group recognises gains and losses on the settlement of a defined benefit plan when the settlement occurs.

#### 3.13. Income Taxes

Income tax expense represents the sum of the tax currently payable and deferred tax

#### Current tax

The tax currently payable is based on taxable profit for the year. Taxable profit differs from 'profit before tax' as reported in the consolidated statement of profit and loss because of items of income or expense that are taxable or deductible in other years and items that are never taxable or deductible. The current tax is calculated using tax rates that have been enacted or substantively enacted by the end of the reporting period.

#### **Deferred Tax**

Deferred tax is recognised on temporary differences between the carrying amounts of assets and liabilities in the financial statements and the corresponding tax bases used in the computation of taxable profit. Deferred tax liabilities are generally recognised for all taxable temporary differences. Deferred tax assets are generally recognised for all deductible temporary differences to the extent that it is probable that taxable profits will be available against which those deductible temporary differences can be utilised. Such deferred tax assets and liabilities are not recognised if the temporary difference arises from the initial recognition of assets and liabilities in a transaction that affects neither the taxable profit nor the accounting profit.

The carrying amount of deferred tax assets is reviewed at the end of each reporting period and reduced to the extent that it is no longer probable that sufficient taxable profits will be available to allow all or part of the asset to be recovered.

Deferred tax liabilities and assets are measured at the tax rates that are expected to apply in the period in which the liability is settled or the asset realised, based on tax rates (and tax laws) that have been enacted or substantively enacted by the end of the reporting period. The measurement of deferred tax liabilities and assets reflects the tax consequences that would follow from the manner in which the Group expects, at the end of the reporting period, to recover or settle the carrying amount of its assets and liabilities. Current and deferred tax are recognised in Statement of Profit and Loss, except when they relate to items that are recognised in other comprehensive income or directly in equity, in which case, the current and deferred tax are also recognised in other comprehensive income or directly in equity respectively. Minimum alternate tax credit is recognized as an asset only when and to the extent there is convincing evidence that the Group will pay normal income tax during the specified period. Such asset is reviewed at each balance sheet date and the carrying amount of the MAT credit is written down to the extent there is no longer a convincing evidence to the effect that the Group will pay normal income tax during the specified period.

#### 3.14. Derivative financial instruments

Derivatives are initially recognised at fair value at the date the derivative contracts are entered into and are subsequently re-measured to their fair value at the end of each reporting period. Derivatives are carried as financial assets when the fair value is positive and as financial liabilities when the fair value is negative.

#### 3.15. Research and development expenses

Expenditures on research activities undertaken with the prospect of gaining new scientific or technical knowledge and understanding are recognized as expense in the statement of profit and loss when incurred.

Expenditure incurred on fixed assets used for research and development is capitalized and depreciated in accordance with the depreciation policy of the respective Company.

#### 3.16. Earnings per equity share

Basic earnings per equity share is calculated by dividing the net profit or loss for the period attributable to equity shareholders (after deducting attributable taxes) by the weighted average number of equity shares outstanding during the period. The weighted average number of equity shares outstanding during the period is adjusted for events including a bonus issue, bonus element in a rights issue to existing shareholders, share split and reverse share split (consolidation of shares). In this scenario, the number of equity shares outstanding increases without an increase in resources due to which the number of equity shares outstanding before the event is adjusted for the proportionate change in the number of equity shares outstanding of the earliest period reported.

For the purpose of calculating diluted earnings per share, the net profit or loss for the period attributable to equity shareholders and the weighted average number of shares outstanding during the period are adjusted for the effects of all dilutive potential equity shares.

#### 3.17. Provisions, contingent liabilities and contingent assets

A provision is recognized when the Group has a present obligation as a result of past events and it is probable that an outflow of resources will be required to settle the obligation in respect of which a reliable estimate can be made. These are reviewed at each balance sheet date and adjusted to reflect the current best estimates. Contingent liabilities are disclosed in the notes to the financial statements. Contingent assets are not recognized in the financial statements.

#### 3.18. Current / non- current classification

An asset is classified as current if:

- i) it is expected to be realized or sold or consumed in the Groups normal operating cycle;
- ii) it is held primarily for the purpose of trade;
- iii) it is expected to be realized within twelve months after the reporting period; or
- iv) it is cash or cash equivalent unless it is restricted from being exchanged or used to settle a liability for at least twelve months after the reporting period.

All other assets are classified as non-current.

A liability is classified as current if:

- i) it is expected to be settled in normal operating cycle;
- ii) it is held primarily for the purpose of trading;
- iii) it is expected to be settled within twelve months after the reporting period;

iv) it has no unconditional right to defer the settlement of the liability for at least twelve months after the reporting period.

All other liabilities are classified as non-current.

Deferred tax assets and liabilities are classified as non-current assets and liabilities.

The operating cycle is the time between acquisition of assets for processing / trading / assembling and their realization in cash and cash equivalents. The Group has identified twelve months as its operating cycle.

#### 3.19 First Time Adoption of Ind AS

These are the Groups's first Consolidated financial statements prepared in accordance with Ind AS. The accounting policies set out have been applied in preparing the Consolidated financial statements for the year ended 31 March 2018, the comparative information presented in these Consolidated financial statements as at and for the year ended 31 March 2017 and in the preparation of the opening Consolidated Ind AS balance sheet at 1 April 2016 (the Group's date of transition). In preparing its opening Consolidated Ind AS balance sheet, the Group has adjusted the amounts reported previously in Consolidated financial statements prepared in accordance with the accounting standards notified under section 133 of the Companies Act, 2013, ('previous GAAP' or 'IGAAP'). An explanation of how the transition from previous GAAP to Ind AS has affected the Groups's financial position, financial performance and cash flows is set out in the following tables and notes.

The following tables represent the reconciliations from erstwhile Indian GAAP to Ind AS.

(Rs. In `000s)

#### Reconciliation of Equity as at 31 March 2017 and 1 April 2016

Particulars	Note no.	As on 31 March 2017	As on 1 April 2016
Net worth under previous GAAP		184,126	130,222
Summary of Ind AS adjustments			
Fair value of security deposit	а	4,417	1,918
Prepaid Rent Amortisation	а	(4,668)	(2,122)
Fair valuation of Investment	b	3,860	2,553
Deferred Revenue Expenditure	С	(548)	(600)
Proposed Dividend	d	6,032	5,779
Impact of deferred tax on above adjustment		83	68
Total Ind AS adjustments		9,176	7,596
Total net worth as per financial statements		193,302	137,819

Reconciliation of comprehensive income for the year ended on 31 March 2017

Particulars		Year ended March 31, 2017
Profit under previous GAAP		14,871
Ind AS adjustments		
Fair value of security deposit	а	2,498
Prepaid Rent Amortisation	а	(2,546)
Fair valuation of Investment	b	1,307
Deferred Revenue Expenditure	С	53
Impact of deferred tax on above adjustment		16
Profit under Ind AS		16,198
Other comprehensive income (Net of deferred tax)		-
Total comprehensive income under Ind AS		16,198
Notes to the reconciliation:		

#### Notes to the reconciliation:

a) Under previous GAAP, security deposits are carried at their face values. Under Ind AS, non-cancellable deposits (not statutory deposits in nature) are required to be measured at their fair values at inception using an appropriate discounting rate.

b) Under previous GAAP, Quoted Investments were carried at cost . Under Ind AS, Quoted Investments are fair valued at the period end and resulting mark to market loss or gain is transferred to Statement of Profit and Loss.

- c) Under previous GAAP, deferred revenue expenditure was amortised . Under Ind AS, same is transferred to Statement of Profit and Loss.
- d) Under previous GAAP, proposed dividends are recognised as a liability in the period to which they relate, irrespective of when they are declared. Under Ind AS, a proposed dividend is recognised as a liability in the period in which it is declared by the Group (usually when approved by shareholders in a general meeting) or paid.

#### Statement of cash flows:

The transition from Indian GAAP to Ind AS does not have a material impact on the Statement of Cash Flows.

4
2
Č,
ठ
ar
Σ
st
33
8
ē
D
Year En
Ľ
Ğ
-
the
Ŧ
P
Ţ
됕
e
Ē
E
Ę
io.
a
<u>.</u>
n
ũ
ij
ğ
Ĭ
ő
il
Š
L L
ŏ
Ð
Ę
0
tes to the
es
ot
Ž

4 Property, plant and equipment

			Gross Block	Block		Accumu	Accumulated depreciation / amortisation	ciation / amo	Intisation	Net block	olock
		As at April	Additions	Deletion	As at	As at April	Additions	Deletion	As at	As at	As at
		01, 2017	during the	during the	March 31,		01, 2017   during the   during the   March 31,	during the	March 31,	March 31,	March 31,
			year	year			year	year	2018	2017	2018
۷	Property, plant and equipment										
	Factory Land	27,039	I	I	27,039	I	I	I	I	27,039	27,039
	Factory Building	5,249	I	1	5,249	527	469	·	966	4,723	4,254
	Plant & Machinery	29,431	5,766	1	35,196	3,955	4,168	I	8,123	25,475	27,073
	Furniture & Fixtures	3,686	30	1	3,716	968	718	1	1,686	2,718	2,030
	Motor Car	5,407	1	1	5,407	1,706	1,168	1	2,874	3,701	2,533
	Office Equipment	784	539	62	1,243	347	287	44	589	437	654
	Computer	527	295	1	822	304	206	1	510	223	312
	Office Building	435	I	1	435	21	20		41	414	394
	Total A	72,558	6,629	62	79,107	7,828	7,035	44	14,819	64,730	64,289
B	<b>Capital work-in-progress</b>	12,645	41,533	2,446	51,733	1	I	1	-	12,645	51,733
	Total B	12,645	41,533	2,446	51,733	•	•	•	-	12,645	51,733
ပ	C Intangible assets under										
	<u>development</u>										
	Software development	-	1,826		1,826	1	I	1	-	1	1,826
	Total C	'	1,826	I	1,826	1	1	-	-	•	1,826
of I	The Group has elected to measure other items of property, plant and equipement at the previous GAAP carrying amount i.e 31 st March 2016 as its deemed cost on the date of transition to Ind AS i.e 1st April 2016. The Group has adopted cost model as their accounting policy for subsequent measurement and recognition of Property, plant and equipment.	ier items of p st April 2016.	oroperty, plar . The Group	nt and equip has adoptec	ement at the t cost model	previous G	AAP carryinç ounting poli	g amount i.e cy for subse	31 st March 2 quent measu	2016 as its d ırement and	eemed cost recognition

Some assets of which the Group is beneficial owner are pending for transfer in the name of the Group. Refer note 16 & 19 for assets provided as security.

# (Rs. In `000s)

			Gross	Gross Block		Accumu	Accumulated depreciation / amortisation	iation / amo	ortisation	Net	Net block
		As at	Additions	Additions Deletion	As at	As at April	Additions	Deletion	As at	As at	As at
		April 01,	during the	during the during the		March 31, 01, 2016 during the during the March 31,	during the	during the	March 31,	April 01,	Ë
		2016	year	year	2017		year	year	2017	2016	2017
◄	A Property, plant and equipment										
	Factory Land	16,485	10,554	1	27,039	I	1	1	I	16,485	27,039
	Factory Building	5,249	-	1	5,249	I	527	1	527	5,249	4,723
	Plant & Machinery	26,104	3,327	1	29,431	1	3,955	1	3,955	26,104	25,475
	Furniture & Fixtures	3,686	1	1	3,686	1	968	1	968	3,686	2,718
	Vehicles	5,407	•	1	5,407	1	1,706	I	1,706	5,407	3,701
	Office Equipment	656	127	1	784	1	347	I	347	656	437
	Computer	329	198	1	527	I	304	I	304	329	223
	Office Building	435	•	1	435	1	21.21	1	21	435	414
	Total A	58,351	14,206.30		72,558	•	7,828		7,828	58,351	64,730
B	Capital work-in-progress	1,271	11,374	-	12,645	1	1	1	1	1,271	12,645
	Total B	1,271	11,374	•	12,645	•	•	•	•	1.271	12,645

# VIPULORGANICS

(Rs. In `000s)

Gross block, accumulated depreciation and net block as per Previous GAAP as at April 1, 2016

		Gross Block	Accumulated dep	oreciation	Net block
A Prop	<u>perty, plant and equipment</u>				
Fac	ctory Land	16,485		-	16,485
Fac	ctory Building	9,604		4,355	5,249
Plar	nt & Machinery	57,743		31,639	26,104
Furi	niture & Fixtures	7,141		3,456	3,686
Veh	nicles	11,636		6,229	5,407
Offi	ce Equipment	2,965		2,309	656
Cor	nputer	2,466		2,137	329
Offi	ce Building	635		200	435
Tota	al A	108,676		50,324.87	58,351
					(Rs. In `000s)
			31 st March, 2018	31 st March, 2017	1st April, 2016
5 No	on-Current Investments:				
(a)	Investments in Equity Instrum	nents			
	Equity Shares (Quoted & carrie Profit & loss)		8,763	6,606	5,299
(b	) Investments in Government S	ecurities :			
,	Government Securities (Unquot		1	1	1
	(Deposited with Government au	,			
(c)		,			
,	Debentures (at Cost)		41	41	41
		Total	8,804	6,648	5,341

Investment in Equity Shares (quoted) (fully paid up) at Fair Value through Profit and Loss

(Rs. In `000s)

				s at		
_	March 3	31, 2018	March	31, 2017	April (	01, 2016
	Units	Amount in (Rs.)	Units	Amount in (Rs.)	Units	Amount in (Rs.)
Arvind Ltd.(1000 (Prev.Yr. 1000) Equity shares Fully paid of Rs.10 Each)	1,000	385	1,000	394	1,000	273
Arvind Smartspaces Ltd.(100 (Prev.Yr. 100I) Equity shares Fully paid of Rs.10 Each)	100	18	100	9	100	8
Bodal Chemicals Ltd.(2500 (Prev.Yr. 2500) Equity shares Fully paid of Rs.2 Each)	2,500	304	2,500	401	2,500	183
Global Offshore Services Ltd.(8400 (Prev.Yr. 8400) Equity shares Fully paid of Rs.10 Each)	8,400	179	8,400	365	8,400	1,544
Gujarat State Fertilizers & Chemicals Ltd.(895 (Prev.Yr. 895) Equity shares Fully paid of Rs.2 Each)	895	102	895	117	895	58
Hotel Leela Ventures Ltd.(1000 (Prev.Yr. 1000) Equity shares Fully paid of Rs.2 Each)	1,000	17	1,000	16	1,000	18
J S W Energy Ltd.(1250 (Prev.Yr. 1250) Equity shares Fully paid of Rs.10 Each)	1,250	91	1,250	79	1,250	87
Kiri Industries Ltd.(500 (Prev.Yr. 500) Equity shares Fully paid of Rs.10 Each)	500	208	500	141	500	55
Mafatlal Industries Ltd.(346 (Prev.Yr. 346) Equity shares Fully paid of Rs.10 Each)	346	90	346	87	346	94
Navin Flourine International Ltd.(346 (Prev.Yr. 346) Equity shares Fully paid of Rs.10 Each)	1,730	1,334	346	1,053	346	584
NOCIL Ltd.(20,000 (Prev.20,000) Equity shares Fully paid of Rs.10 Each)	20,000	3,827	20,000	1,877	20,000	923
Novartis India Ltd. (500 (Prev.Yr. 500) Equity shares Fully paid of Rs.5 Each)	500	306	500	338	500	324

# VIPULORGANICS

# Notes to the Consolidated financial statements for the Year Ended 31st March, 2018

					A	ls at		
				31, 2018		31, 2017		01, 2016
		Unit	ts	Amount in (Rs.)	Units	Amount in (Rs.)	Units	Amount in (Rs.)
	bl Ltd.(3000 (Prev.Yr. 3000) Equity shares Fully paid s.1 Each)	3,	000	258	3,000	238	3,000	128
	onet LNG Ltd.(3000 (Prev.Yr. 3000) Equity shares / paid of Rs.10 Each)	6,	000	1,388	3,000	1,209	3,000	752
Star	idard Industires Ltd.(9900 (Prev.Yr. 9900) Equity es Fully paid of Rs.5 Each)	9,	900	204	9,900	216	9,900	236
Vijay	/a Bank Ltd.(1000 (Prev.Yr. 1000) Equity shares Fully of Rs.10 Each)	1,	000	52	1,000	69	1,000	31
P or o				8,763		6,606		5,299
								Rs. In `000s)
6	Other Nen Current Accets		31 st	March, 201	8 31 st	March, 2017	1st A	April, 2016
6	Other Non Current Assets							
	(Unsecured and considered good)			20.4	76	20 475		20 475
	Capital Advances-Related (Refer note 38)			20,47		20,475 214		20,475 308
	Capital Advances-Others Deposits with Government Authorities and Others (F note 38 & 45)	Refer		10,5 40,5		36,479		32,337
		Total		71,54	44	57,168		53,120
								s. In `000s)
			31 st	March, 201	8 31 st	March, 2017	1st A	April, 2016
7	Inventories							
	(At cost or net realisable value whichever is lower)							
	(a) Raw materials			25,5		21,597		19,105
	(b) Finished goods	<b>T</b>		63,98		55,231		32,270
		Total		89,54	48	76,828		51,375
8	Trade receivables (Unsecured) Considered Good							
	Overdue Trade Receivables			6,4	58	1,691		733
	Trade Receivables			279,83		146,331		103,185
	Trade Receivables	Total		286,29		148,022		103,918
9	Cash and Cash equivalents:							
	Balances with Scheduled Bank:							
	In Current Account			94	48	18,698		7,585
	Cash in Hand			60	)2	549		740
		Total		1,5	50	19,247		8,324
10	Other bank balances							
	Earmarked Balance							
	Unpaid Dividend Account			1,36		1,105		1,060
	In Fixed deposit	Tetal		30,48		26,647		12,733
		Total		31,8	<u> </u>	27,751		13,793
11	Other Financial assets Accrued Interest			0.4	12	38		
		Total			12	30		
		iotai		9	<u>14</u>	30		-

			(Rs. In `000s)
	31 st March, 2018	31 st March, 2017	1st April, 2016
ets:			
nsidered good)			
es to Related parties (refer Note no 46)	12,444	6,945	8,350
es to Employees	415	440	-
	978	6,155	3,626
mment Authorities			
	1,598	8,405	4,398
	55,404	-	-
	5,508	7,045	6,330
	758	2,617	2,416
ble in cash or kind or for value to be			
	11,264	7,093	9,024
rs	8,176	8,180	468
	87	99	212
Total	96,632	46,978	34,826
	ets: nsidered good) es to Related parties (refer Note no 46) es to Employees rnment Authorities able in cash or kind or for value to be ers	ets: nsidered good) es to Related parties (refer Note no 46) 12,444 es to Employees 1,598 55,404 5,508 758 able in cash or kind or for value to be 11,264 ers 8,176 87	ets:         nsidered good)         es to Related parties (refer Note no 46)       12,444       6,945         es to Employees       415       440         978       6,155         rnment Authorities       1,598       8,405         55,404       -         5,508       7,045         758       2,617         able in cash or kind or for value to be       11,264       7,093         ers       8,176       8,180         87       99

# (Rs. In `000s)

(Except no of shares)

		31 st Marc	h, 2018	31 st Marc	h, 2017	1st April, 2016	
		No of shares	Amount	No of shares	Amount	No of shares	Amount
13 Equity Share capital:							
a) Equity Share capital							
Authorised Share Capita	<u>l:</u>						
Equity shares of Rs.10 ea	ch 10	0,000,000	100,000	10,000,000	100,000	7,000,000	70,000
<u>Issued, Subscribed and lup Shares:</u>	Fully Paid-						
Equity shares of Rs.10 paid up	each fully 7	7,724,500	77,245	6,264,500	62,645	5,474,500	54,745
b) Reconciliation of the of shares outstanding beginning and at the e reporting period.	g at the						
Outstanding at beginning	of the year 6	6,264,500	62,645	5,474,500	54,745	5,474,500	54,745
Issued During the Year **		1,460,000	14,600	790,000	7,900	-	-
Balance as at End of Yea	ar 7	7,724,500	77,245	6,264,500	62,645	5,474,500	54,745

** Issued equity shares at a premium of Rs 30 per share on conversion of even no warrants issued on preferential basis.

#### c) Terms / rights attached to equity shares

Fully paid equity shares, which have a par value of Rs. 10/-, carry one vote per share and carry a right to dividends.

Dividends if recommend by the Board of Directors need approvals from the Shareholders at the Annual General Meeting. The Board of Directors may also declare interim dividends if in their judgement the position of the Group justifies.

During the year ended March 31, 2018, the amount of per share dividend recognised as Rs 0.80 (March 31, 2017 Rs. 0.80)

In the event of winding up / liquidation of the Company, the holder of equity shares will be entitled to receive a residual interest in proportion to the number of shares held by them at that time in the assets of the Company after deducting all of liabilities of the Company.

	31 st Marc	31 st March, 2018		31 st March, 2017		, 2016
	No of shares	% of Holding	No of shares	%	No of shares	%
d) List of shareholders w more than 5% of equity the company:						
Name of the shareholde	rs					
Vipul P. Shah	926,100	11.99%	826,100	13.19%	726,100	13.26%
Mihir V. Shah	1,160,600	15.02%	1,060,600	16.93%	960,600	17.55%
Vatsal V. Shah	686,050	8.88%	586,050	9.36%	486,050	8.88%
Mita V. Shah	439,500	5.69%	339,500	5.42%	239,500	4.37%
Jaya P. Shah	439,500	5.69%	250,000	3.99%	-	0.00%
	3,651,750	47.27%	3,062,250	48.88%	2,412,250	44.06%

e) Aggregate number of shares issued during last five years pursuant to Stock Option Plans

Aggregate number of bonus shares issued, shares issued for consideration other than cash and shares
 Nil bought back during the period of five years immediately preceding the reporting date

(Rs. In `000s)

Nil

			31 st March, 2018	31 st March, 2017	1st April, 2016
14	Other Equity				
	Capital Reserve		6,278	6,278	6,278
	Securities Premium		96,978	53,178	29,478
	Consolidation Reserve		48	48	48
	General Reserve		9,010	9,010	9,010
	Retained Earnings		63,938	47,544	38,260.45
		Total	176,252	116,057	83,074
	Reserves and surplus:				
14.1	Capital Reserve				
	Balance at beginning of year		6,278	6,278	
	Balance at end of year		6,278	6,278	
14.2	Securities Premium Account:				
	Balance at beginning of year		53,178	29,478	
	Add /Less: Premiun on Issue Of Equity Shares		43,800	23,700	
	Balance at end of year		96,978	53,178	
14.3	Consolidation Reserve				
	Balance at beginning of year		48	48	
	Balance at end of year		48	48	
14.4	General Reserve				
	Balance at beginning of year		9,010	9,010	
	Balance at end of year		9,010	9,010	
14.5	Retained Earnings				
	Balance at beginning of year		47,544	38,260	
	Add: Profit after Tax for the year		22,522	16,220	
	Less: Appropriations:			,	
	Tax Adjustments & Others		(95)	(1,705)	
	Dividend - Final		(5,012)	(4,380)	
	Corporate Dividend Tax thereon		(1,020)	(852)	
	Balance at end of year		63,938	47,544	
			,		

		31 st March, 2018	31 st March, 2017	1st April, 2016
	Proposed dividend on equity shares not recognised			
	Final dividend for the year ended Rs. 0.8 per share (PY	6,180	5,012	
	Rs. 0.8 per share)			
	Dividend distribution tax on proposed dividend	1,258	1,020	
15	Advance Subscription against share warrants Preferential Share Warrant			
	14,60,000 (Previous year 22,50,000) Preferential Share warrant paid up Rs. 10 each	14,600	22,500	
	Less: 14,60,000 (Previous Year 7,90,000) Preferential			
	Share Warrant converted into Equity Shares	14,600	7,900	
		-	14,600	

The Holding Company had alloted 12,50,000 warrants to promoters & 10,00,000 warrants to non-promoter on 6th Jully,2016 on preferential basis, convertible into equity shares of Rs. 10/- each fully paid up. The holders of warrants had a right to apply for one equity shares of Rs. 10/- each at a premium of Rs. 30/-within a period 18 months from the date of allotment. Against this, Holding company had received Rs.10 per warrant.

				(Rs. In `000s)
		31 st March, 2018	31 st March, 2017	1 st April, 2016
16	Long term borrowings:			
	Secured Loans			
	Term Loan from Bank			
	Loan from Bank Against Vehicles	-	1,010	1,982
	Loan from Bank Against Proposed Plant & Machinery /	17,234	2,957	-
	Factory Building Tarapore			
	Total	17,234	3,967	1,982

# Term Loans from Banks-Against Vehicles

Rs. Nil ('000) (Previous Year Rs.Nil ('000) secured by hypothecation of vehicles from Axis Bank Ltd. Equal monthly instalments over the period of loan by 15th September,2016 and carry interest rate of 9.75 % p.a.

Rs. Nil ('000) (Previous Year Rs.1009('000) secured by hypothecation of vehicles from HDFC Bank Ltd. Equal monthly instalments over the period of loan by 5th February ,2019 and carry interest rate of 10.01 % p.a.

Rs. Nil ('000) (Previous Year Rs.Nil ('000) secured by hypothecation of vehicles from Vijaya Bank Ltd. Equal monthly instalments over the period of loan by 21st November, 2017 and carry interest rate of 11.8 % p.a.

# Term Loan from Bank Against Proposed Plant & Machinery /Factory Building Tarapore

Rs. 20938('000) (Previous Year Rs.2957 ('000)) secured by hypothecation of Proposed Plant & Machinery and Factory Building at Tarapore wherein in Term loan sanctioned for Rs 700 Lakhs principal payable in equal monthly installment of Rs. 11.67 Lakhs over period of 60 months after initial moratorium period of 1 year from date of disbursement from Vijaya Bank Ltd. and carry interest rate of 11.45 % p.a.

					(Rs. In `000s)
			31 st March, 2018	31 st March, 2017	1 st April, 2016
17	Non Current Provision				
	Provision for Gratuity		264	264	269
		Total	264	264	269
18	Deferred Tax Liabilities				
	Major components of deferred tax are:				
	Related to Property ,Plant & Equipment		1,648	2,295	2,795
	Business Loss & Others		(1,201)	(1,519)	(1,490)
	Net Deferred Tax Liability		447	776	1,305
19	Short-term borrowings:				
	Loans repayable on demand				
	From banks				
	Secured		166,215	99,484	62,193
		Total	166,215	99,484	62,193



(Rs In `000s)

# Notes to the Consolidated financial statements for the Year Ended 31st March, 2018

The working capital facilities from Banks are secured by way of Hypothication of Stock and Book Debts. The above loans also covered by following colateral securities as under:-

- i) EMDTD of land property & building with machinery/electricals installation situated at Plot no 12 ,Survey no 35,Dewan & Sons Industrial Estate,Palghar
- ii) Land & Building along with machineries at Plot no.11, Diwan & Sons Industrial Estate ,Palghar.
- iii) Land & Building along with machineries at Plot no 10 & 16, Diwan & Sons Ind.Est.Palghar & Machinery at Plot no 10 of Jayshree Chemicals.
- iv) Factory Land at Plot no T-1115 , Tarapur Industrial Area, Village Pamtembhi , Taluka Palghar, Thane
- vi) Also covered in personal guarantee of 2 directors & corporate guarantee of Jayshree Chemicals .

				(13.11 0003)
		31 st March, 2018	31 st March, 2017	1 st April, 2016
20	Trade payables			
	Total Outstanding Dues -Micro and small enterprises	-	-	-
	Total Outstanding Dues -Other than micro & small enterprises **	228,863	141,257	99,071
	Acceptances	6,416	10,266	14,928
	Total	235,279	151,523	113,999

** The Group does not possess information as to which of its suppliers are Micro, Small and Medium Enterprises, as defined in the Micro, Small and Medium Enterprises Development Act, 2006 to whom the Group owes any amount .However, the group has not received any claims for interest from any of the suppliers.

31 st March, 2018	31 st March, 2017	1 st April, 2016
8,798	669	407
4,714	1,085	3,228
1,400	1,104	1,055
453	-	-
200	50	50
15,565	2,909	4,740
2,967	1,903	3,672
3,314	2,341	1,830
6,281	4,244	5,502
11,662	4,939	3,842
11,662	4,939	3,842
	8,798 4,714 1,400 453 200 1 <b>15,565</b> 2,967 3,314 <b>6,281</b>	$\begin{array}{c ccccccccccccccccccccccccccccccccccc$

		31 st March, 2018	31 st March, 2017
24	Revenue from operations	· · ·	· ·
	Export sales	677,365	469,400
	Local sales (Including Excise Duty)	94,927	95,465
	Export incentives	21,652	15,508
	Processing Charges	54	1,084
	(Dyestuff, Organic Pigments and Intermediates)		
	Total	793,999	581,457
	In accordance with the requirements of Ind AS, revenue for the year ended 31 st March, 2018 is net of Goods & Service Tax (GST). However, revenue for the year ended 31 st March, 2017 is inclusive of excise duty.Hence revenue and excise duty on sale of goods for the year ended 31 st March, 2018 are not comparable with corresponding figures for the previous year.		
25	Other income:		
	Interest on Deposit with Banks & Others	1,966	1,086
	Interest on Security Deposit-IND AS	2,757	2,498
	Dividend on Investments	91	64
	Exchange Gain/Loss	-	-
	Sundry Balance writen back	-	594
	Fair Value Gain on Financial Assets	2,156	1,307
	Total	6,971	5,549
26	a) Cost of materials consumed		
	(Chemicals & Others)		
	Opening Stock	21,597	19,105
	Add: Purchases	198,847	169,647
	Less: Closing Stock	25,559	21,597
	Total	194,885	167,155
	b) Purchases of Stock-in-Trade		
	Dyestuff , Organic Pigments and Intermediates	415,417	264,373
	Total	415,417	264,373
27	Changes in Inventories of Stock-in-Trade		
	Inventories at the end of the year		
	Dyestuff , Organic Pigments and Intermediates	63,989	55,231
	Sub-total (A)	63,989	55,231
	Inventories at the beginning of the year		
	Dyestuff, Organic Pigments and Intermediates	55,231	32,270
	Sub-Total (B)	55,231	32,270
	(A) -(B)	(8,758)	(22,961)
28	Employee benefits expense:		
	Salaries, Wages, Bonus and Gratuity	28,351	23,700
	Employees' Welfare Expenses	670	509
	Total	29,021	24,210
29	Finance costs:		
-	Bank Interest	8,574	4,967
	Bank Charges-Processing Fees	293	622
	Other Interest	150	545
		.00	010

		31 st March, 2018	31 st March, 2017
30	Depreciation		
	Depreciation Expenses(Refer note 4)	7,035	7,828
	Total	7,035	7,828
31	Other Expenses		
0.1	Other Expenses Power and Fuel	19,315	16,486
	Factory Rent	7,347	7,346
	Factory Expenses	4,710	4,125
	Labour & Transport	19,925	16,079
	Repairs & Maintenance	8,322	6,394
	Packing Material	7,436	7,434
	Export Clearing ,Freight & Forwarding	12,752	8,574
	Professional & Legal Charges((Refer note no 35)	10,356	6,840
	Travelling Expenses	7,236	7,75
	Insurance Charges	3,989	3,05
	Rent ,Rates & Electricity	3,211	2,873
	Donation	423	562
	Exchange Gain /Loss	(6,514)	(50
	Commission	4,468	3,98
	Loss on sales of assets	15	
	Miscellaneous/ Office Expenses	15,369	14,01
	Bad Debts	92	31
	Compensation to Customer (Refer Note no 44)	-	67
	Total	118,452	106,449
	and loss to the amount computed by applying the weighted average enacted income tax rate to income before income taxes is summarized below: Profit before tax Weighted average enacted tax rates in India Computed tax expense Tax effect of: Deduction under Chapter VI A Exemption of profit link incentives Other exempt income Others-Interest Actual Tax Expense Current Tax Defered tax	33,919 33.06% 11,214 (70) (613) (30) <u>1,001</u> <u>11,501</u> 11,830 (329) <b>11,501</b>	23,969 33.06% 7,924 (109 (281 (21 258 7,774 8,300 (529 7,774
	Tax expense reported in the statement of profit and loss		
	Tax expense reported in the statement of profit and loss	0.00	
33	Earnings per share:		(0.00)
33			
33	Earnings per share: The Numerators and denominators used to calculate Earnings per		
33	Earnings per share: The Numerators and denominators used to calculate Earnings per Share:	0.00	(0.00

Rs.

3.36

2.96

Basic and Diluted Earnings Per Share (Rs.) - (A) / (B)

			(Rs. In `000s)
		31 st March, 2018	31 st March, 2017
34 Co	ontingent liabilities and Commitments:		
(i)	Contingent Liabilities		
	(a) Income tax matters not acknowledged as debt	371	371
	(b) Dues Raised by M.S.E.B which is protested by Group.	250	250
	(c) Sales Tax demands disputed by the Group relating to forms etc.	105	105
	(Future Cashflows in respect of above are determinable only on receipt of Judgements/decision pending with various forums / authorities. The Group is hopeful of succeeding & as such does not expect any significant liability to crystalize.)		
	Total	726	726
(ii	) Commitment		
	(a) Estimated amount of contracts remaining to be executed on capital account and not provided for.	2000	500
		2000	500
35 Pa	ayments to Auditors for the year*		
А	uditors' Remuneration & Expenses (including Tax)		
(a	a) As Auditors	413	472
(b	b) For Tax Audit	0	213
(c	c) Certification and Other matters	68	367
(c	d) Taxation Matters	63	170
	Previous year's payments represents those in respect of the erstwhile atutory auditors.		
	Total	543	1221
6 Based	d on the auiding principles given in Ind AS 108 - "Operating segments"	the Group is prima	arily engaged in the

**36** Based on the guiding principles given in Ind AS 108 - "Operating segments", the Group is primarily engaged in the business of Dyesstuff, Organic Pigments & Organic Intermediates. As the Group's business activity falls within a single primary business segment, the disclosure requirements of Ind AS-108 in this regard are not applicable.

# 37 Derivative Instruments and Unhedge Foreign Currency exposure

Derivative Outstanding as at the Reporting date

				( /
	As on March 31, 2018		As on March 31, 2017	
	Amount in base currency	Amount in INR	Amount in base currency	Amount in INR
	USD '000		USD '000	
Forward contract to sell USD	1,803	117,115	-	-

Above derivative instrument have been acquired for hedging purpose

Particulars of Unhedged Foreign Currency Exposures as at the Reporting date

	As on March 31, 2018		As on March 31, 2017	
	Amount in base currency	Amount in INR	Amount in base currency	Amount in INR
	USD '000		USD '000	
Trade receivable	2,086	135,504	1981	128,448
Trade payables & borrowings	408.471	26,538	689	44,690

(Rs. In `000s)



# 38 Related Party Disclosures

Related parties with whom transactions have taken place during the year:

- List of Related Parties
  - a) Key Management Personal (KMP)
    - Mr V. P. Shah Dr. S. N. Sahai
    - Mr Prasannakimar Gawde
    - Mr Jagdeep Mehta
    - Ms Trupti Shah
    - Mr R L Rathod
  - b) Relatives of KMP
     Ms. Jaya P. Shah
     V. P. Shah HUF
     Ms Mita V Shah
     Mr Mihir V Shah
     Mr Vatsal V Shah
  - c) Other Related Parties (Entities in which (KMP) or their relatives have significant influence) Jayshree Chemicals
     Efferchem Pvt Ltd
    - Zeon Chemical industries LLP
    - Ganesh Tiles & Marble Industries
    - Amar Trading Corporation
    - Vip Chem LLP
    - Standardcon Pvt.Ltd.
- II Transaction with Related Parties & Outstanding Balance as on 31st March, 2018

#### (Rs. In `000s)

Nature of transaction	Year	Key	Relatives of	Entities where
		Management	KMP	Significant
		Personnel		Influence
Purchase /Services	2017-2018	-	300	45,159
	2016-2017	-	2,009	25,651
Sale/Services/Interest	2017-2018	-	-	13,438
	2016-2017	-	-	9,823
Share/Warrant Subcription received	2017-2018	3,000	12,000	-
	2016-2017	5,000	27,000	-
Mangerial Remuneration /Salary/Sitting Fees	2017-2018	6,272	2,180	-
	2016-2017	5,614	1,810	-
Balance Receivable/(Payable)	31-03-2018	(38)	20,401	43,301
	31-03-2017	(142)	20,465	36,681
	31-03-2016	(120)	20,420	34,367

# 39 Financial Instruments - Accounting Classifications and Fair Value Measurements

# (Rs. In `000s)

The fair values of the financial assets and liabilities are included at the amount at which the instrument could be exchanged in a current transaction between willing parties, other than in a forced of liquidation sale.

The following methods and assumptions were used to estimate the fair values:

Fair value of cash and cash equivalent, bank balances other than cash and cash equivalent, trade receivables, trade payables, other current financial liabilities approximate their carrying amounts largely due to the short-term maturities of these instruments.

# ANNUAL 2017-18

# Notes to the Consolidated financial statements for the Year Ended 31st March, 2018

Α		Total	Carrying value at Amortised cost		lue at Fair val Profit & loss	ue through
	As at April 01, 2016			Level 1	Level 2	Level 3
	Financial assets					
	Non-current Investments	5,341	42	5,299	-	-
	Trade Receivables	103,918	103,918	-	-	-
	Cash and cash equivalents	8,324	8,324	-	-	-
	Other bank balances	13,793	13,793	-	-	-
	Total	131,376	126,077	5,299	-	-
	Financial liabilities					
	Other non-current financial liability	1,982	1,982	_	-	_
	Trade and other payables	113,999	113,999	_	-	-
	Other current financial liabilities	66,933	66,933	_	-	-
	Total	182,914	182,914	-	-	-
в		Total	Carrying value at		lue at Fair val	ue through
_			Amortised cost		Profit & loss	ue un eugn
	As at March 31, 2017			Level 1	Level 2	Level 3
	Financial assets					
	Non-current Investments	6,648	42	6,606	-	-
	Trade Receivables	148,022	148,022	-	-	-
	Cash and cash equivalents	19,247	19,247	-	-	-
	Other bank balances	27,751	27,751	-	-	-
	Other Financial Assets	38	38	_	-	_
	Total	201,706	195,099	6,606	-	-
	Financial liabilities					
	Other non-current financial liability	3,967	3,967	_	_	_
	Trade and other payables	151,523	151,523	_	-	-
	Other current financial liabilities	102,393	102,393	_	_	_
	Total	257,882	257,882	_	_	_
			201,002		(R	s. In `000s)
С		Total	Carrying value at Amortised cost		lue at Fair valu Profit & loss	,
	As at March 31, 2018		Amortised Cost	Level 1	Level 2	Level 3
	Financial assets					
	Non-current Investments	8,804	42	8,763	-	-
	Trade Receivables	286,292	286,292	-	-	-
	Cash and cash equivalents	1,550	1,550	-	-	-
	Other bank balances	31,857	31,857	_	-	-
	Other Financial Assets	912	912	_	-	-
	Total	329,415	320,652	8,763	-	-
	Financial liabilities					
	Financial liabilities	47.004	47.004			
	Other non-current financial liability	17,234	17,234	-	-	-
	Trade and other payables	235,279	235,279	-	-	-
	Other current financial liabilities	181,780	181,326	-	453	-
	Total	434,293	433,839	-	453	-

During the reporting period ending 31 March 2018 and 31 March 2017, there was no transfer between level 2 and level 3 fair value measurements.



#### Valuation techniques used to determine fair value

Туре	Specific valuation techniques
Non-current investments - others	The use of quoted market prices available.
Financial liabilties on account of derivatives	Fair value is determined using the quotes obtained from the banks.

#### 40 Financial risk management objectives and policies

The Group has exposure to the following risks arising from financial instruments:

- Credit risk;

- Liquidity risk; and
- Market risk

The respective Companys Board of directors has overall responsibility for the establishment and oversight of the respective risk management framework. The board of directors of Holding Company has established Audit Committee, which is responsible for developing and monitoring the Group's risk management policies. The committee reports to the board of directors on its activities.

The Group's risk management policies are established to identify and analyse the risks faced by the Group, to set appropriate risk limits and controls and to monitor risks and adherence to limits. Risk management policies and systems are reviewed periodically to reflect changes in market conditions and activities. The Group, through its training, standards and procedures, aims to maintain a disciplined and constructive control environment in which all employees understand their roles and obligations.

#### i) Credit risk

Credit risk is the risk of financial loss to the Company if a customer or counterparty to a financial instrument fails to meet its contractual obligations, and arises principally from the Company's receivables from customers. The carrying amount of following financial assets represents the maximum credit exposure.

#### Trade & Other receivable

Credit risk arises from the possibility that counter party may not be able to settle their obligations as agreed. To manage this, the Group periodically assesses the financial reliability of customers, taking into account the financial condition, current economic trends, including the default risk of the industry and country in which customers operate and analysis of historical bad debts and ageing of accounts receivable. Individual risk limits are set accordingly.

Credit risk on its receivables is recognised on the statement of financial position at the carrying amount of those receivable assets, net of any provisions for doubtful debts. Receivable balances are monitored on a monthly basis with the result that the Group's exposure to bad debts is not considered to be material. The Group reviews the recoverable amount of each individual trade debt at the end of the reporting period to ensure that adequate impairment losses are made for irrecoverable amounts.

#### Impairment

#### Ageing of trade and other receivables that were not impaired was as folows:

(Rs. In `000s)

	31 st March, 2018	31 st March, 2017	1st April, 2016
Considered Good			
0-12 Months	279,834	146,331	103,185
More Than 1 year	6,458	1,691	733
Carrying Amount of receivable	286,292	148,022	103,918

Group believes that the unimpaired amounts that are past due by more than 1 year are collectible in full, based on historical payment behaviour and extensive analysis of customer credit risk, including underlying customers' credit ratings wherever available.

Financial assets are written off when there is no reasonable expectation of recovery, such as a debtor failing to engage in a repayment plan with the Group. Where receivables have been written off, the Group continues to engage in enforcement activity to attempt to recover the receivable due. Where recoveries are made, these are recognised in profit or loss.

# **Cash & Cash Equivalents**

Credit risk on cash and cash equivalents and other deposits with banks is limited as the Group generally invests in deposits with banks with high credit ratings assigned by external credit rating agencies; accordingly the Group considers that the related credit risk is low. Impairment on these items is measured on the 12-month expected credit loss basis.

# ii) Liquidity risk

Liquidity risk is the risk that the Group will encounter difficulty in meeting the obligations associated with its financial liabilities that are settled by delivering cash or another financial asset. Ultimate responsibility for liquidity risk rest with the management, which has established an appropriate liquidity risk framework for the management of the Group's short term, medium-term and long term funding and liquidity management requirements.. Management monitors the Group's net liquidity position through rolling forecast on the basis of expected cash flows without incurring unacceptable losses or risking damage to the Group's reputation.

The table below provides details regarding the remaining contractual maturities of financial liabilities at the reporting date based on contractual undiscounted payments.

(Rs. In `000s)
----------------

	As at 1st April, 2016				
Financial Liabilities	Less than 1 year	More than 1 year	<b>Total</b> 1,982		
Other non-current financial liability	-	1,982			
Trade and other payables	113,999	-	113,999		
Other current financial liabilities	66,933	-	66,933		
Total Financial Liabilities	180,932	1,982	182,914		

	As at 31 st March, 2017				
Financial Liabilities	Less than 1 year	More than 1 year	Total		
Other non-current financial liability	-	3,967	3,967		
Trade and other payables	151,523	-	151,523		
Other current financial liabilities	102,393	-	102,393		
Total Financial Liabilities	253,915	3,967	257,882		

	As at 31 st March, 2018				
Financial Liabilities	Less than 1 year	More than 1 year	Total		
Other non-current financial liability	-	17,234	17,234		
Trade and other payables	235,279	-	235,279		
Other current financial liabilities	181,780	-	181,780		
Total Financial Liabilities	417,058	17,234	434,293		

#### iii) Market risk

Market risk is the risk of loss of future earnings, fair values or future cash flows that may result from a change in the price of a financial instrument. The value of a financial instrument may change as a result of changes in the interest rates, foreign currency exchange rates, equity prices and other market changes that affect market risk sensitive instruemtns. Market risk is attributable to all market risk sensitive financial instruments including investments and deposits, foreign currency receivables and payables.

The Group manages market risk through a treasury department, which evaluates and excercises independent control over the entire process of market risk management. The treasuy department recommends risk management objectives and policies, which are approved by Management and the Audit Committee. The activities of this department include management of cash resources, implementing hedging strategies for foreign currency exposures and ensuring compliance with market risk limits and policies.

(Rs. In `000s)

# Notes to the Consolidated financial statements for the Year Ended 31st March, 2018

#### a) Foreign currency risk

The Group undertakes transactions denominated in foreign currencies; consequently, exposure to exchange rate fluctuations arise. The Group is exposed to currency risk significantly on account of its trade payables, borrowings and other payables denominated in foreign currency. The functional currency of the Group is Indian Rupee. The Group currently hedge its foreign currency risk by taking foreign exchange forward contracts.

Foreign currency exposure	Currency	31 st March, 2018	31⁵ ^t March, 2017	1st April,2016
Trade receivables & Advance	USD in '000	3,904	2,021	1,337
Net exposure to foreign currency risk (assets)		3,904	2,021	1,337
Trade payables	USD in '000	234	338	305
Current Borrowings	USD in '000	175	351	519
Other financial liabilities	USD in '000	44	30	55
Net exposure to foreign currency risk (liabilities)	USD in '000	453	719	880
Rupee Conversion Rate		64.97	64.85	66.63

#### Foreign currency sensitivity

The Group is exposed to the currencies as mentioned above. The following table details the Group sensitivity to a 5% increase and decrease in the INR against the relevant foreign currencies. The sensitivity analysis includes only outstanding foreign currency denominated monetary items and adjusts their translation at the period end for a 5% change in foreign currency rates. A reasonably possible strengthening (weakening) of the Indian Rupee against other currencies at March 31 would have affected the measurement of financial instruments denominated in US dollars and affected equity and profit or loss by the amounts shown below. This analysis assumes that all other variables, in particular interest rates, remain constant and ignores any impact of forecast sales and purchases.

Foreign currency	31 st March, 2018		31 st March, 2017	
	5% Weakening	5% Strengthening	5% Weakening	5% Strengthening
USD	11,211	(11,211)	4,224	(4,224)
Increase / (decrease) in profit and loss	11,211	(11,211)	4,224	(4,224)

#### b) Interest rate risk

Interest rate risk can be either fair value interest rate risk or cash flow interest rate risk. Fair value interest rate risk is the risk of changes in fair values of fixed interest bearing financial assets or borrowings because of fluctuations in the interest rates, if such assets/borrowings are measured at fair value through profit or loss. Cash flow interest rate risk is the risk that the future cash flows of floating interest bearing borrowings will fluctuate because of fluctuations in the interest rates.

#### Exposure to interest rate risk

The Group interest rate risk arises from borrowings. The interest rate profile of the Group interest-bearing borrowings is as follows:

	31 st March, 2018	31 st March, 2017	1st April,2016
Current Borrowings			
Variable rate borrowings	170,929	100,569	65,421
	170,929	100,569	65,421

#### Interest rate risk sensitivity

The below mentioned sensitivity analysis is based on the exposure to interest rates for floating rate borrowings. For this it is assumed that the amount of the floating rate liability outstanding at the end of the reporting period was outstanding for the whole year. If interest rate had been 50 basis points higher or lower, other variables being held constant, following is the impact on profit.

	31 st March, 2018		31 st March, 2017	
-	50 bp increase	50 bp decrease	50 bp increase	50 bp decrease
Impact on profit	(855)	855	(503)	503
Increase / (decrease) in profit and loss	(855)	855	(503)	503

#### 41 Capital management

The Group manages its capital to ensure that the Group will be able to continue as going concerns while maximizing the return to stakeholders through the optimization of the debt and equity balance. For the purpose of the Group capital management, capital includes issued equity capital and all other equity reserves attributable to the equity holders of the Company and borrowings.

The Group manages its funds in a manner that it achieve maximum returns (net of taxes) with minimum risk to the capital and consider the liquidity concerns for its working capital requirements.

	31 st March, 2018	31 st March, 2017	1st April, 2016
Borrowings (long-term and short-term borrowings including current maturities)	170,929	100,569	65,421
Cash & Cash Equivalent includind Other current financial asset	34,319	47,036	22,117
Adjusted net debt	136,610	53,533	43,304
Total Equity	253,497	193,302	137,819
Adjusted net debt to equity ratio	0.54	0.28	0.31

#### 42 Business Combinations

#### i) Subsidiaries

The Group's subsidiaries as at March 31, 2018, March 31, 2017 and April 01, 2016 are set out below. Unless otherwise stated, they have share capital that are held directly by the Group, and the proportion of ownership interests held equals the voting rights held by the Group.

Indian Subsidiary-Shri Ambika Naturals Private Ltd	Principal activities	31 st March, 2018	31 st March, 2017	1 st April,2016
	Manufa	acturing of Dyes stu	ff & Organic Interm	nediates.
Ownership interest held by the group		56.04	56.04	56.04
Proportion of ownership of Interest by non-controlling interests		43.96	43.96	43.96

# ii) Non-controlling interests (NCI)

Set out below is summarised financial information subsidiary that has non-controlling interests that are material to the group. The amounts disclosed for subsidiary are before inter-company eliminations.

Summarised Balance sheet	31 st March, 2018	31 st March, 2017
Shri Ambika Naturals Private Ltd		
Current assets	6,849	4,632
Current liabilities	2,389	416
Net current assets	4,460	4,215
Non Current assets	2,107	2,370
Non Current liabilities	(1,055)	(1,274)
Net non-current assets	3,162	3,644
Net assets	1,298	571
Accumulated NCI	(1,458)	(1,353)

8,163 (237)	1,940 (50)
- ,	,
(237)	(50)
_	
	-
(237)	(50)
(104)	(22)
31 st March, 2018	31 st March, 2017
13	99
-	-
-	(14)
13	85
	(104) 31 st March, 2018 13 - -

# iii) Transactions with non- controlling interests

There are no transaction with non controlling interest in FY 2017-18 and FY 2016-17

# 43 Additional Information as required by Paragraph 2 of the General Instructions for preparation of Consolidated Financial Statements to Schedule III to the Companies Act,2013.

# (Rs. in '000)

Name of the Entity	Net Assets i.e., total assets minus		Share of Total comprehensive income	
	total liabilities	total liabilities		
	As % of Consolidated	Amount	As % of Consolidated	Amount
	net assets		profit or loss	
Parent : Vipul Organics Limited	96.26%	242,626	101.06%	22,655
Subsidiary (Indian) : Shree Ambika Naturals	3.74%	9,414	-1.06%	(237)
Private Limited				
Total	100.00%	252,039	100.00%	22,418

- 44 During the previous year ,Export Customer of Holding Company was allowed compensation/discount of Rs. 672 ('000) to compensate against loss incurred at the time of remitance against our Export receivables.
- **45** The Holding Company has deposits of Rs.74 lacs with the Pyrates Phosphates & Chemicals Ltd(PPCL) which is overdue. However the company has filed a suit with District Court and for the same District Court has given the ruling in favour of the Company by the way of decree. The Holding Company has now filled an application for the execution of the preferential claim for the decree against PPCL and as per the latest order given by the Honourable High Court Patna, it has been decided that the claim may be considered upon liquidation / disposal of all the assets of PPCL. In view of that, the management has not made any provision for doubtful deposits.

# ANNUAL 2017-18



- **46** In the opinion of the Holding Company's Board of Directors to the best of Knowledge and belief all the current assets, loans and advances have been stated at realisable value at least of an amount equal to the amount at which they are stated in Balance Sheet which are subject to reconciliation and confirmation, necessary adjustment if required will be after reconciliation.
- 47 Previous year figures are regrouped / re classified wherever necesarry to correspond with current year classification / disclosure.
- 48 The previous years Financial Statements were audited by a firm other than R. A. Kuvadia & Co.

In terms of our report attached. For R. A. Kuvadia & Co. Chartered Accountants Firm Registration No. 105487W

R. A. Kuvadia Proprietor Membership No. 040087 Vipul P. Shah Managing Director

DIN: 00181636

Dr. Shiv Nath Sahai Whole-Time Director DIN: 00332652

Rishika Puri Company Secretary & Compliance Officer Membership No.: A49818

For and on behalf of the Board of Directors

**Vipul Organics Limited** 

Mumbai Dated : 30th May, 2018



# **VIPUL ORGANICS LIMITED**

# CIN: L24110MH1972PLC015857

Registered Office: 102, Andheri Industrial Estate, Off. Veera Desai Road, Andheri (West), Mumbai – 400053 Email Id: info@vipulorganics.com; Telephone no.: 022-66139999; Fax no.: 022-66139977/75

# ATTENDANCE SLIP

# 46TH ANNUAL GENERAL MEETING ON THURSDAY, 27TH SEPTEMBER, 2018

(To be completed and presented at the Entrance of the Meeting Hall)

Registered Folio No.	:	
DP. Id.	:	
Client Id.	:	
No. of Share(s) held	:	
Name and Address of Shareholder/Proxy	:	

I certify that I am a member/proxy/authorized representative for the member of the Company.

I hereby record my presence at the 46th Annual General Meeting of the Company at Svenska Design Hotel, Off Link Road, Next to Laxmi Industrial Estate, Sab TV Road, Andheri (West), Mumbai - 400053, Sab TV Road on Thursday, 27th September, 2018 at 4.00 P.M.

Signature of Shareholder/Proxy/Authorised Representative's

Note:

- 1. Please fill in the Folio/DP Id. No., name and sign this Attendance Slip and hand it over at the Attendance Verification Counter at the **ENTERANCE OF THE MEETING HALL**.
- 2. Interested Joint Members may obtain attendance slips from the Registered Office of the Company.

# ELECTRONIC VOTING PARTICULARS

EVEN (Remote Electronic Voting Event Number)	USER ID	PASSWORD

Note: Please read the instructions for remote e-voting given along with the Annual Report. The voting period begins on Monday, 24th September, 2018 at 09.00 a.m. and ends on Wednesday, 26th September, 2018 at 05.00 p.m. The voting module shall be disabled by CDSL for voting thereafter.



# VIPUL ORGANICS LIMITED

CIN: L24110MH1972PLC015857

Registered Office: 102, Andheri Industrial Estate, Off. Veera Desai Road, Andheri (West), Mumbai - 400053 Email Id: info@vipulorganics.com; Telephone no.: 022-66139999; Fax no.: 022-66139977/75

# **MGT-11 - PROXY FORM**

(Pursuant to section 105(6) of the Companies Act, 2013 and rule 19(3) of the Companies (Management and Administration) Rules 2014)

CIN	:	L24110MH1972PLC015857
Name of the Company	:	VIPUL ORGANICS LIMITED
Registered Office	:	102, Andheri Industrial Estate, Off. Veera Desai Road, Andheri (West), Mumbai - 400053
Name of the Member(s)	:	
Registered address	:	
E-mail Id.	:	
Folio No./Client Id.	:	DP ld.:

I/We, being the Member(s) of ______shares of Vipul Organics Limited, hereby appoint:

1.	Name	
	Address:	
	Email Id.:	
	Signature:or	
2.	Name	-
	Address:	
	Email Id.:	
	Signature:or	failing him/her
3.	Name	
	Address:	
	Email Id.:	
	Signature:	

As my/our proxy to attend and vote (on a poll) for me/us on my/our behalf at the 46th Annual General Meeting of the Company to be held on Thursday, 27th September, 2018 at 4.00 P.M. Svenska Design Hotel, Off Link Road, Next to Laxmi Industrial Estate, Sab TV Road, Andheri (West), Mumbai - 400053 and any adjournment thereof in respect of such resolutions as are indicated below:

Resolution No.	Resolution	Vote (Optional see Note 2) (Please mention number of shares)		
	Ordinary Business	For	Against	Abstain
1	Ordinary Resolution for adoption of Audited Standalone and Consolidated Financial Statements of the Company for the financial year ended 31 st March, 2018 together with Reports of the Board of Directors and of the Auditors' thereon.			
2	Ordinary Resolution for declaration of Dividend on Equity Shares for the financial year ended 31 st March, 2018.			
3	Ordinary Resolution for appointment of Director in place of Mr. Vipul P. Shah, Director (DIN: 00181636), who retires by rotation and being eligible, offers himself for re-appointment.			

	Special Business:	
4	Special Resolution for revision in remuneration of Mr. Vipul P. Shah, Managing Director (DIN: 00181636) of the Company w.e.f. 1 st July, 2018.	
5	Special Resolution under section 188(1) to approve proposal to take office premises on lease from Mr. Vipul P. Shah, Managing Director of the Company.	
6	Special Resolution under section 188(1) of the Companies Act, 2013 for approving Related Party Transactions.	
7	Special Resolution for re-appointment of Dr. Shiv Nath Sahai as Whole-Time Director (DIN: 00332652) of the Company w.e.f. 1 st October, 2018 to 30 th September, 2019.	
8	Special Resolution for re-appointment of Mr. Prasannakumar B. Gawde (DIN: 01456510) as Independent Director of the Company for another term of five consecutive years from 1 st April, 2019 to 31 st March, 2024.	
9	Special Resolution for re-appointment of Mr. Jagdeep Y. Mehta (DIN: 00332523) as Independent Director of the Company for another term of five consecutive years from 1 st April, 2019 to 31 st March, 2024.	
10	Special Resolution for re-appointment of Mrs. Trupti H. Shah (DIN: 06884295) as Independent Director of the Company for another term of five consecutive years from 1 st June, 2019 to 31 st May, 2024.	
11	Special Resolution under section 180(1)(c)for increasing the borrowing powers of the Company.	
12	Special Resolution under section 180(1)(a) of the Companies Act, 2013 to authorize Board of Directors of the Company to create mortgages/charges/hypothecation on all or any of the immovable and/or movable assets of the Company, both present and future upto an amount as approved by the shareholders of the Company under section 180(1)(c) of the Companies Act, 2013.	

Signed this......2018

Signature of Shareholder.....

Signature of Proxy holder(s) .....

# Notes:

- 1. This form of proxy in order to be effective should be duly completed and deposited at the Registered Office of the Company not less than 48 hours before the commencement of the meeting.
- 2. It is optional to indicate your preference. If you leave the **For, Against** or **Abstain** column blank against any or all resolutions, your proxy will be entitled to vote in the manner as he/she may deem appropriate.

# FOR KIND ATTENTION OF THE SHAREHOLDERS

### Dear Shareholder(s),

As per the provisions of Section 88 of the Companies Act, 2013 read with Companies (Management & Administration) Rules, 2014, the Company needs to update its 'Register of Members' to incorporate certain new details, as are required under the said provisions. Further, as per the 'Green Initiative in the Corporate Governance' initiated by the Ministry of Corporate Affairs (MCA), vide its Circular No. 17/2011 dated 21.04.2011, the Company proposes to send all the notices, documents including Annual Report in electronic form to its members.

We, therefore request you to furnish the following details for update of Register of Members and enable the Company to send all communication to you through electronic mode:

Folio No.	:	
Name of the Shareholder	:	
Father's/Mother's/Spouse's Name	:	
Address (Registered Office Address in case the Member is a Body Corporate)	:	
Email Id.	:	
PAN or CIN	:	
UIN (Aadhar No.)	:	
Occupation	:	
Residential Status	:	
Nationality	:	
In case member is a minor, name of the guardian	:	
Date of birth of the Member	:	

Note: Members holding shares in Demat mode may furnish these details to their respective DPs.

Place: _____

Date: _____

# Signature of the Member

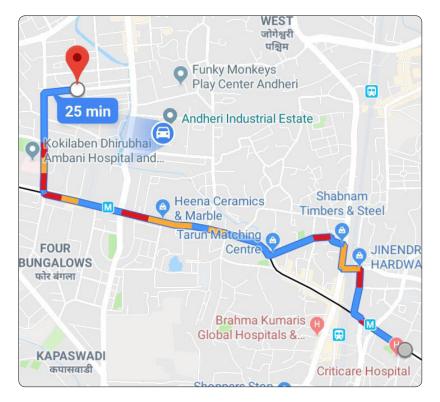
Kindly submit the above details duly filled in and signed at the appropriate place to the Register & Share Transfer Agents of the Company viz. **BIGSHARE SERVICES PVT. LTD. 1**st Floor, Bharat Tin Works Building, Opp. Vasant Oasis, Makwana Road, Marol, Andheri (East), Mumbai 400059.

The Email Id. provided shall be updated subject to successful verification of your signature. The members may receive Annual Reports in physical form free of cost by post by making request for the same.

Thanking you,

For VIPUL ORGANICS LIMITED Rishika Puri Company Secretary & Compliance Officer

# AGM VENUE ROUTE MAP





# **Vipul Organics Ltd.**

102, Andheri Industrial Estate, Off Veera Desai Road, Andheri (West), Mumbai – 400053, Maharashtra, India. +91 22 661 9999 +91 22 6613 9977 / 75 info@vipulorganics.com www.vipulorganics.com